A Novel Algorithm for the Reduction of Irregular Noise in Corrupted Speech Signals

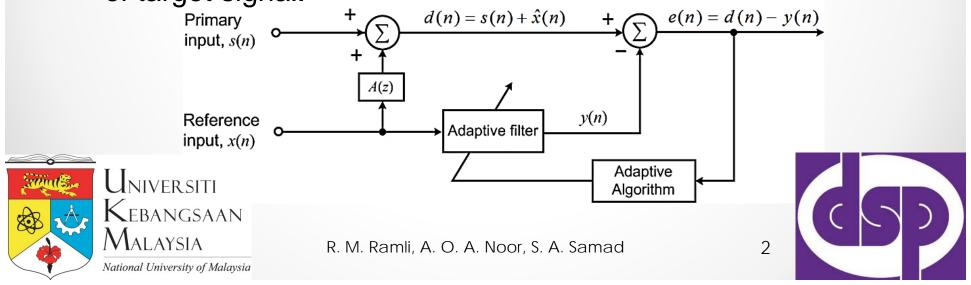
ROSHAHLIZA M RAMLI, ALI O. ABID NOOR & SALINA ABDUL SAMAD FACULTY OF ENGINEERING & BUILT ENVIRONMENT UNIVERSITI KEBANGSAAN MALAYSIA (NATIONAL UNIVERSITY OF MALAYSIA)





INTRODUCTION

- Noise cancellation using an adaptive filter offers lower costs and more practical in noise suppression such as the two-sensor Adaptive Noise Canceller (ANC)
 - One or more sensors of ANC are located at a vicinity of a noisy area where the signal is weak by the reference input sensor(s)
 - Using adaptive algorithm to control the coefficients of a digital filter.
 - The adaptive filter filters out the noise and improves the quality of target signal.



- The choice of an adaptive algorithm is based on its convergence speed and computational power.
- The Least Mean Square (LMS) algorithm is common for most adaptive filters but it becomes very slow for ill conditioned input signals.
- The Recursive Least Square (RLS) and the Affine Projection (AP) algorithms showed best performances in convergence but has increased computational burden.
- Most existing literatures went too complex, merely theoretical and non-applicable in real-time
- Therefore, a smart noise cancellation system is proposed based on a selective mechanism that can be switched to apply several adaptive algorithms by measuring the characteristics of the noise signal



UNIVERSITI KEBANGSAAN MALAYSIA National University of Malaysia



3

PROPOSED PROCEDURE





National University of Malaysia



EIGENVALUE SPREAD

- Calculation of eigenvalue spread is used for the proposed system to select appropriate algorithm in eliminating noise from regular/irregular noisy signals.
- The eigenvalue spread is determined from autocorrelation matrix **R**,

$$\mathbf{R} = E[\mathbf{n}(k)\mathbf{n}^{H}(k)] = \begin{bmatrix} E[n_{0}(k)|^{2}] & E[n_{0}(k)n_{1}^{*}(k)] & \cdots & E[n_{0}(k)n_{M}^{*}(k)] \\ E[n_{1}(k)n_{0}^{*}(k)] & E[n_{1}(k)|^{2}] & \cdots & E[n_{1}(k)n_{M}^{*}(k)] \\ \vdots & \vdots & \ddots & \vdots \\ E[n_{M}(k)n_{0}^{*}(k)] & E[n_{M}(k)n_{1}^{*}(k)] & \cdots & E[n_{M}(k)|^{2}] \end{bmatrix}$$

Here, $\mathbf{n}^{H}(k)$ is the Hermitian transpose of input $\mathbf{n}(k)$



UNIVERSITI Kebangsaan Malaysia National University of Malaysia

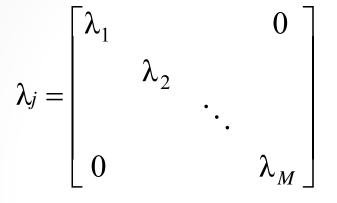
R. M. Ramli, A. O. A. Noor, S. A. Samad

5

• The eigenvalues are calculated from the characteristic equation of \mathbf{R}

$$\det(\mathbf{R}-\lambda_j\mathbf{I})=0$$

• Here, I is the identity matrix and the eigenvalues λ_j is given



where, λ_1 , λ_2 ,..., λ_M are the eigenvalue elements of **R**

• The eigenvalue spread of R is then calculated as

 $s(\mathbf{R}) = \frac{\max(\lambda_j)}{\min(\lambda_j)} \leftarrow \text{maximum eigenvalue of } \mathbf{R}$

 Using the measurement of s(R), the selection mechanism of appropriate adaptive algorithm is set



by

UNIVERSITI KEBANGSAAN MALAYSIA National University of Malaysia

R. M. Ramli, A. O. A. Noor, S. A. Samad



6

SELECTION MECHANISM

- The adaptive algorithms used are the Least Mean Square (LMS), the Recursive Least Square (RLS) and the Affine Projection (AP) algorithms.
- Algorithm application conditions :
 - LMS low eigenvalue spread
 - RLS large eigenvalue spread is very large
 - AP between 2 conditions above
- The AP would reduce colored noise with low projection order, similar to the Normalized LMS with mild complexity
- SNC selects an adaptive algorithm intelligently based on a flag setting.

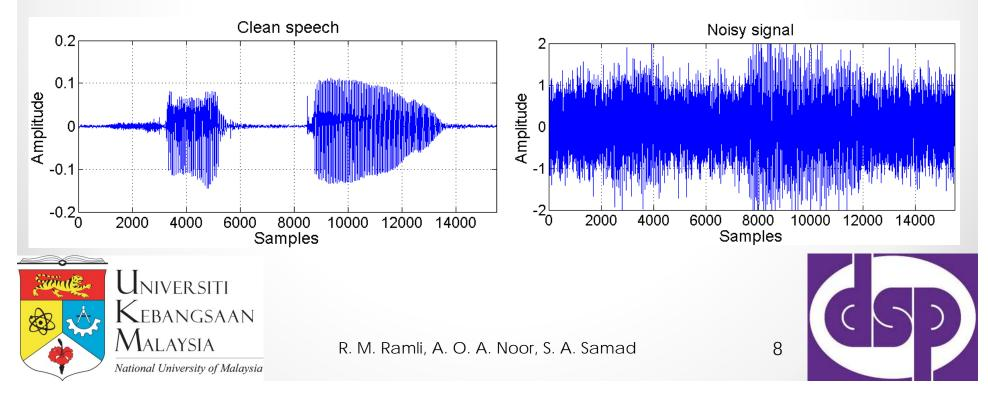


UNIVERSITI KEBANGSAAN MALAYSIA National University of Malaysia



SIMULATION PROCEDURE

- Target signal is a Malay utterance "SATU" sampled at 16 kHz
- Noisy speech subjected to several types of noises e.g. white, car, voice babble and pink noise
- The eigenvalue spread of the input noise signals are calculated using 125 data/frame with 60 frames each signal and is repeated to observe the changes in the noise signals



RESULTS & DISCUSSIONS

 \bullet \bullet \bullet

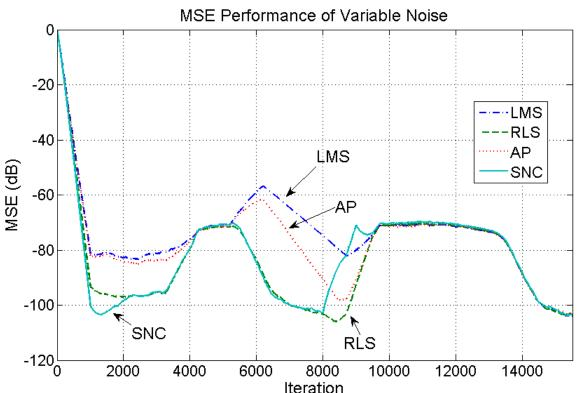


UNIVERSITI KEBANGSAAN MALAYSIA National University of Malaysia




MSE PERFORMANCE

- MSE performance compared to other single algorithms
- At the beginning, the SNC convergence shows a similar behavior to that of the RLS
- Then, converges faster than others at the middle of the operation



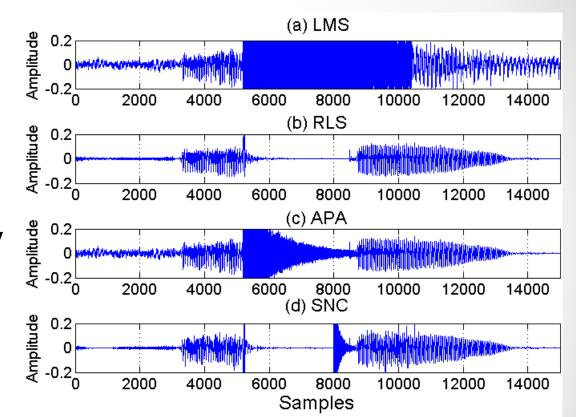




UNIVERSITI KEBANGSAAN MALAYSIA National University of Malaysia

OUTPUT SIGNAL

- The figure shows the processed speech using different algorithms to control the adaptation process
- SNC showed capability of computing different algorithm when the noise properties changed







COMPUTATIONAL COMPLEXITY

- Calculations are made using parameters in the simulations, filter length N = 32 and projection order for AP, M = 4
- The proposed system has nearly 65% reduction to that of the RLS

Algorithm	Computational Complexity		
	Additions	Multiplication	Calculation
LMS	2N + 1	2N + 1	65
RLS	$3N^2 + 11N + 9$	$3N^2 + 7N + 9$	3305
AP	$(M^2 + 2M)N + M^3 + M^2 - M$	$(M^2 + 2M)N + M^3 + M^2$	848
SNC	$\frac{3N^2 + 15N + 12}{3}$	$\frac{3N^2 + 11N + 11}{3}$	1145





12

CONCLUSION

- The paper proposed a novel noise canceller based on measurement of eigenvalue spread
- Capable to remove regular and irregular noise by applying an appropriate algorithm
- The convergence performance of proposed system outperformed that of other algorithms
- Computational complexity is reduced almost 65% of the RLS algorithm
- This study can be extended to include more variants of existing algorithms



UNIVERSITI KEBANGSAAN MALAYSIA National University of Malaysia

