

# **2nd International Electronic Conference** on Medicinal Chemistry

1-30 November 2016 chaired by Dr. Jean Jacques Vanden Eynde

sponsored by

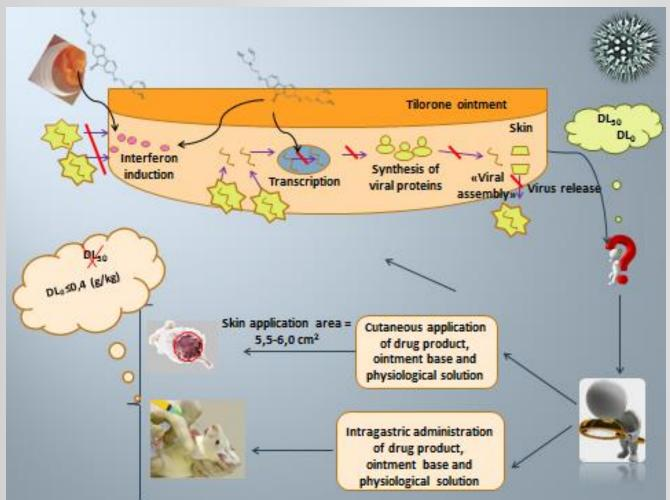
# Investigation of Acute Toxicity of Tilorone Ointment for Topical Treatment of Herpes Virus Infection

#### Olena Babiy<sup>1</sup>, Kateryna Vashchenko<sup>2</sup>, Oksana Vashchenko<sup>2,\*</sup> and Nadiya Zholobak<sup>3</sup>

<sup>1</sup> Vinnytsya Medical College named after Academician D.K. Zabolotny, Vinnytsya, UA
<sup>2</sup> Danylo Halytsky Lviv National Medical University, Lviv, UA
<sup>3</sup> D.K. Zabolotny Institute of Microbiology and Virology, Kyiv, UA

\* Corresponding author: o\_vashchenko@ukr.net

## Investigation of Acute Toxicity of Tilorone Ointment for Topical Treatment of Herpes Virus Infection





2nd International Electronic Conference on Medicinal Chemistry 1-30 November 2016

sponsors:



2

#### Abstract:

Tilorone (amixin) is a low molecular interferon inducer that is effective against a wide range of viral infections including herpes viruses. The mechanism of tilorone antiviral action is associated with inhibition of virus-specific peptides translation in infected cells resulting in the suppression of virus replication. An appropriate therapy of the viral infections with external rash besides the systemic preparations must include topical drugs. Considering this, we developed a new topical antiviral 2% tilorone preparation in the form of ointment.

The aim of investigation was to study the parameters of acute toxicity of the 2% tilorone ointment.

The acute toxicity of the ointment was studied by intragastric administration and cutaneous application. Acute intragastric toxicity was carried out in white outbred mice and white Vistar rats that were given intragastrically an aqueous solution of ointment at a dose of 0,5g/kg. Acute dermal toxicity was studied in white outbred mice. The animals were monitored daily for clinical signs in the course of 14 days.

It was determined that an effective dose of the 2% test ointment which does not cause toxic effects on human body is  $DL_0 \le 0.4$  g/kg. The results obtained enable us to attribute the developed drug product to the practically non-toxic.

Keywords: tilorone, ointment, acute toxicity.

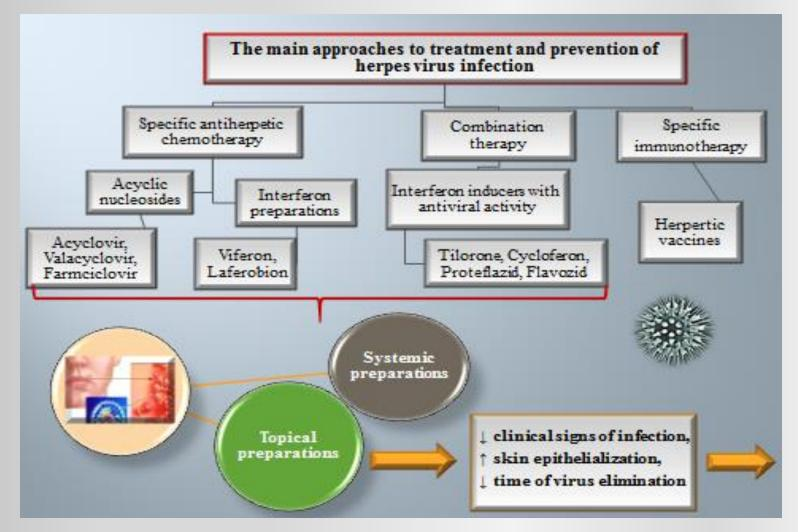


sponsors:



3

### Introduction:



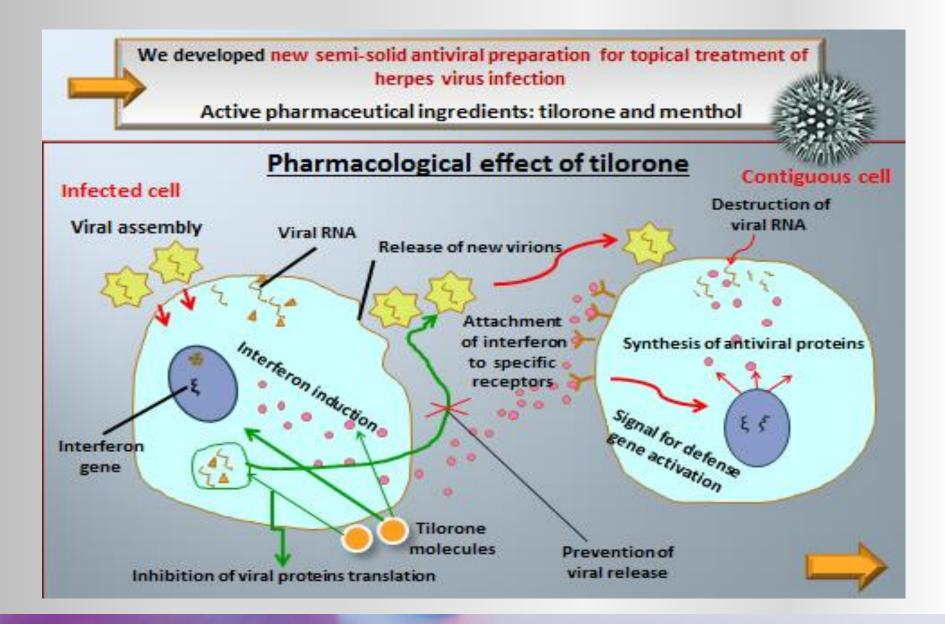


2nd International Electronic Conference on Medicinal Chemistry 1-30 November 2016

sponsors:



pharmaceuticals



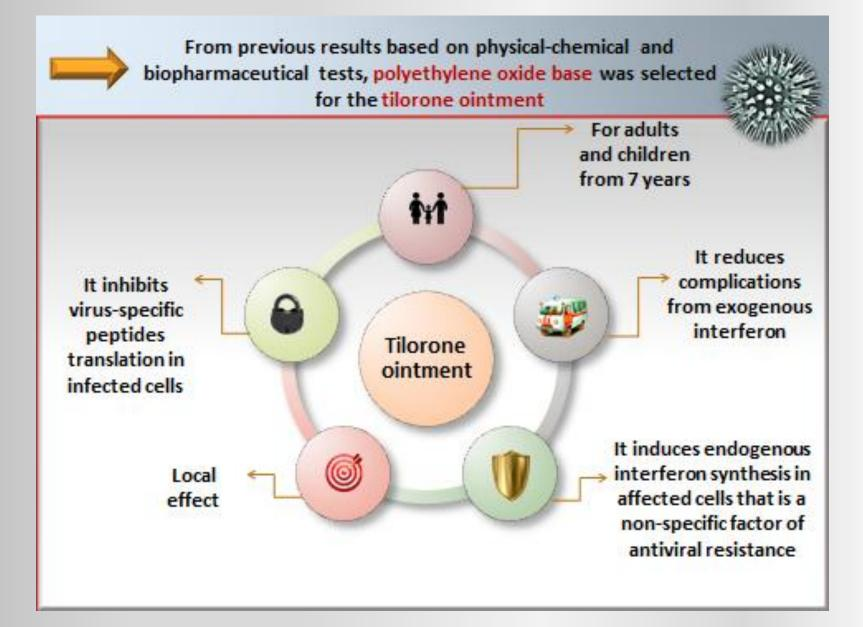


2nd International Electronic Conference on Medicinal Chemistry 1-30 November 2016

sponsors:









2nd International Electronic Conference on Medicinal Chemistry 1-30 November 2016

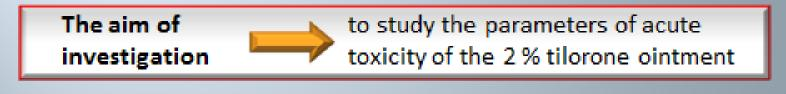
sponsors:







Ointments for topical treatment of herpes simplex virus infections are applied directly on the affected skin or mucous membranes. Therefore those preparations are to be highly safe to minimize risk of complications.




Investigations were performed in compliance with standards of humanitarian treatment with animals according to the European Convention for the Protection of Vertebrate Animals.

Selection of laboratory animals for studies was based on the requirements of International Council on Laboratory Animal Science, World Society for the Protection of Animals and Ukrainian instructive documents.

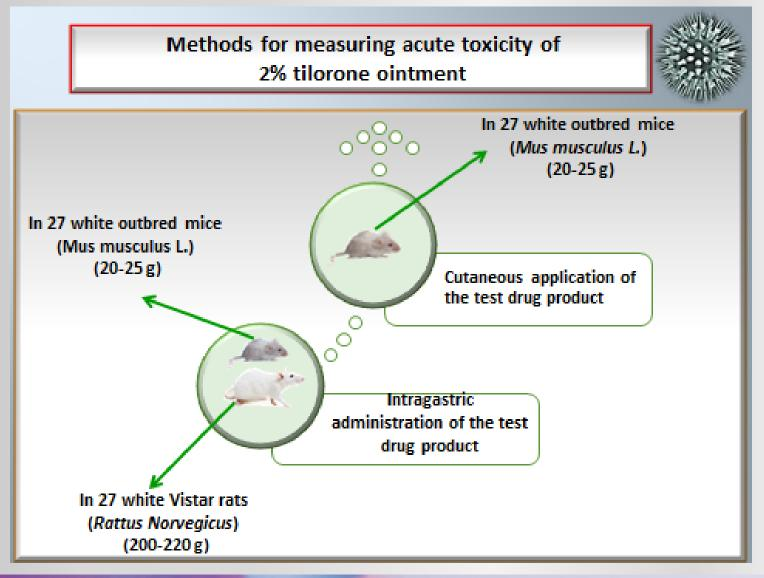








## **Results and discussion:**





2nd International Electronic Conference on Medicinal Chemistry 1-30 November 2016



pharmaceuticals

All animals were cared for humanely, in accordance with the European convention for the protection of vertebrate animals used for experimental and other scientific purposes [Council of Europe, Strasbourg, 2006].

### Investigation of intragastric acute toxicity

#### White outbred mice

- Control intact animals (7) were given physiological solution per os ;
- Control animals (10) were given ointment base per os;
- Experimental animals (10) were given tilorone ointment per os.

#### White Vistar rats

- Control intact animals (7) were given physiological solution per os;
- Control animals (10) were given ointment base per os;
- Experimental animals (10) were given tilorone ointment per os.

v (tilorone ointment) = v(ointment base) = v(0,9% NaCl solution) = 5 mL (dose of tilorone -0,5 g/kg)

Dose of tilorone for both species of rodents was the same





### Results of investigation of the acute intragastric toxicity of 2% tilorone ointment

Single dosing of 2% tilorone ointment and ointment base did not cause the death of the experimental animals

Transient reactions of cardiovascular system, decrease of muscle tone and physical activity in the first 10-20 min after administration of preparations were related to stress response. Complications were not observed in the further days of the experiment

Differences in the weight dynamics between the control intact animals and other groups were not reported Peroral administration of 2% tilorone ointment at a dose of 0,5 g/kg (equivalent to tilorone) did not permit to determine the DL<sub>50</sub> in the experiment

Dose of ointment – 0,5 g/kg (equivalent to tilorone) – has been accepted as an effective dose of the substance – DL<sub>o</sub>









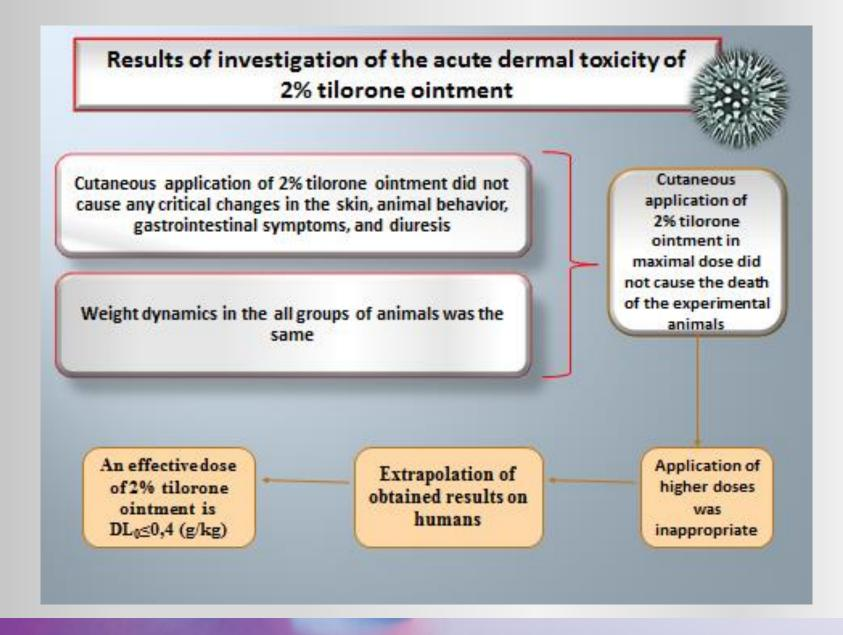
#### Investigation of acute dermal toxicity of 2% tilorone ointment Control intact animals (10) Experimental animals animals Control (7) were cutaneously cutaneously (10) were cutaneously were applied with applied with ointment applied with 2% tilorone physiological solution ointment base Volumes of the ointment, the ointment Application area was 5,5-6,0 cm<sup>2</sup> base and the physiological solution were (10% of the body area) equal 0,35-0,4 mL (equivalent to 7-8 mg of tilorone for an animal or 350 mg/kg)



1st International Electronic Conference on Medicinal Chemistry 2-27 November 2015



pharmaceuticals

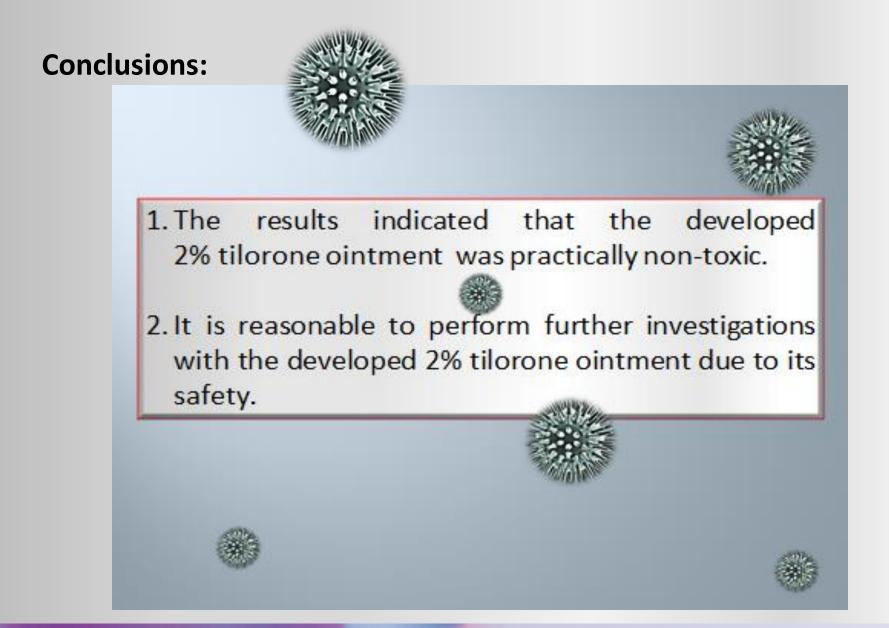
















### Acknowledgments:

The authors are highly thankful to

## InterChem

for providing the active pharmaceutical ingredients.



2nd International Electronic Conference on Medicinal Chemistry 1-30 November 2016





14