ALUMINUM-BASED PLASMONIC NANOSTRUCTURE FOR BIOSENSING

Yangyang Wang, Li Zhang, Jiaomei Mi, and Jianhua Zhou'*

Key Laboratory of Sensing Technology and Biomedical Instruments of Guangdong Province, Department of Biomedical Engineering, Sun Yat-sen University, Guangzhou 510275, China

* Email: zhoujh33@mail.sysu.edu.cn; Tel.: +86-(20) 3933-7890

Aluminum-based localized surface plasmon resonance (LSPR) holds attractive properties including low cost, high natural abundance, and ease of processing by a wide variety of methods including complementary metal oxide semiconductor process, making it superior to conventional LSPR involving noble metals. It has great potential to be developed into large-scale arrays composed of highly miniaturized and uniform signal transducer elements, thereby widely used in the terminals of mobile healthcare, public health security and environmental monitoring.

In this presentation, we present an overview of our recent work on using aluminum nanostructured materials with LSPR for biosensing. Firstly, we introduce an aluminum nanopyramid array (NPA) with tunable ultraviolet-visible-infrared wavelength plasmon resonances. The Al NPA holds high RI sensitivity which is even comparable with that of noble metal, and can be used as a biosensor for rapid detection of carbohydrate antigen 199 (a biomarker specific to cancer exists in the digest system), with limit of detection determined to be 29 ng/mL. Secondly, we present a low-cost replication technique is introduced for the mass production of NPA. The method we developed has great potential in industrial production. Last, we apply the plasmonic nanostructures to real-time monitor the concentration change of hydrogen ion in saliva, and to rapidly determine the blood type and concentrations of red blood cells in human blood.

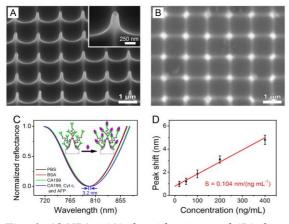


Fig. 1. Al NPAs. (A) the side view and (B) the top view of the aluminum NPA. The inset in (A) is a magnification image of a typical NPA. (C) Representative reflectance spectra for detecting CA199 on the anti-CA199 modified Al nanopyramid by specific interaction; the antibody-functionalized AlNPA was incubated in PBS (pH 7.2), BSA (3.0 wt.%) solution, CA199 (200 ng/mL) solution, and a mixture solution containing CA199 (200 ng/mL), Cvt c (10 μ M), and AFP (200 ng/mL). (D) Relationship between the dip shift and the CA199 concentration. The inset in (C)illustrates the direct detection of CA199 via immunobinding on antibody functionalized Al NPAs.

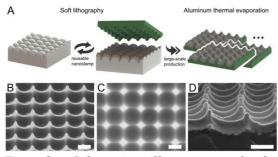


illustration 2. Schematic ofthe Fig. procedure offabrication NPA Alnanostructures by ESL and subsequent Al deposition. The elastic nanostamp is molded from a NPA fabricated through EBL and electrochemical etching, and used repeatedly for high throughput of NPA substrates composed of transparent polymer and Al nanostructures.

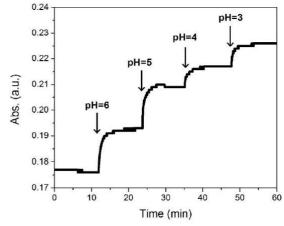


Fig. 3. The real-time pH monitoring of a saliva sample (from a normal person) using a PANI-GNPs-glass biosensor.

REFERENCES:

- Yang Shen[†], Jianhua Zhou[†], Tianran Liu, Yuting Tao, Ruibin Jiang, Mingxuan Liu, Guohui Xiao, Jinhao Zhu, Zhang-Kai Zhou, Xuehua Wang, Chongjun Jin^{*}, Jianfang Wang^{*}, "Plasmonic gold mushroom arrays with refractive index sensing figures of merit approaching the theoretical limit," Nature Communications, **2013**, 4, 2381-2389.
- [2] Wanbo Li, Yongcai Qiu, Li Zhang, Lelun Jiang, Zhangkai Zhou, Huanjun Chen and Jianhua Zhou*, "Aluminum Nanopyramid Array with Tunable Ultraviolet-visible-infrared Wavelength Plasmon Resonances for Rapid Detection of Carbohydrate Antigen 199," Biosensors and Bioelectronics, **2016**, 79, 500-507.
- [3] Wanbo Li, Xueqin Jiang, Jiancai Xue, Zhangkai Zhou and Jianhua Zhou*, "Antibody Modified Gold Nano-mushroom Arrays for Rapid Detection of Alpha-fetoprotein," Biosensors and Bioelectronics, 2015, 68, 468–474.
- [4] Wanbo Li, Jiancai Xue, Xueqin Jiang, Zhangkai Zhou, Kangning Ren, Jianhua Zhou*, "Low-cost Replication of Plasmonic Gold Nanomushroom Arrays for Transmission-mode and Multichannel Biosensing," RSC Advances, **2015**, 5, 61270-61276.
- [5] Chongdai Luo, Yangyang Wang, Xuemeng Li, Xueqin Jiang, Panpan Gao, Kang Sun, Jianhua Zhou*, Ziguang Zhang and Qing Jiang, An Optical Sensor with Polyaniline-gold Hybrid Nanostructures for Monitoring pH in Saliva, Nanomaterials, 2017, 7, 67-78.