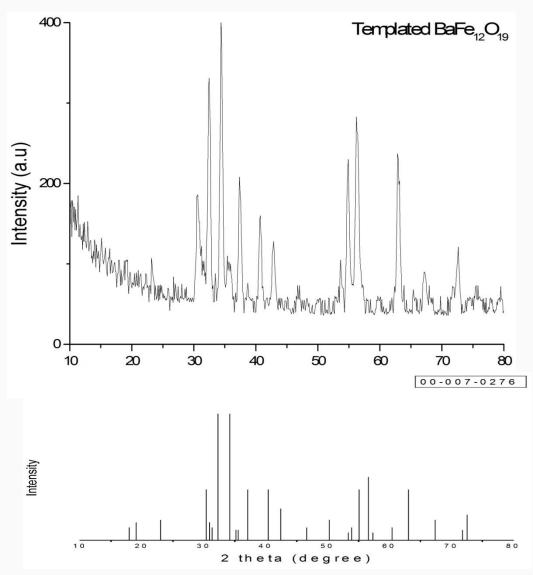





Preparation and characterization of templated barium hexaferrite (BaFe₁₂O₁₉) nanoparticles and investigation of its microwave absorption properties by silicone rubber matrix at x-band frequency

Recently, barium ferrite nanoparticles have attracted substantial attention because of widespread applications in catalytic degradations, credit cards, storage hardwares, sensors, microwave devices, permanent magnets, high frequencies, photocatalytic catalysts, and etc. In this research, templated BaFe₁₂O₁₉ nanoparticles were prepared through the sol-gel method by use of cotton as a template in the sol step. Finally, templated nanoparticles were blended in the silicone rubber matrix and then prepared nanocomposite molded to investigate of microwave absorption properties at x-band frequency. Templated barium hexaferrite nanoparticles were characterized by Fourier transform infrared (FT-IR), diffuse reflection spectroscopy (DRS), vibrating sample magnetometer (VSM), field emission scanning electron microscopy (FE-SEM), X-ray diffraction (XRD), and microwave absorption characteristics were obtained by vector network analyzer (VNA). Microwave absorption curves showed that templated BaFe₁₂O₁₉/silicone rubber nanocomposite absorbed 65.80% of microwaves at 9.87 GHz.

Phase identification




Investigation of morphology



SEM HV: 30.00 kV WD: 3.74 SEM MAG: 5.00 kx Det: SE View field: 28.89 µm PC: 13 5µm

Performance in nanospace 🛛




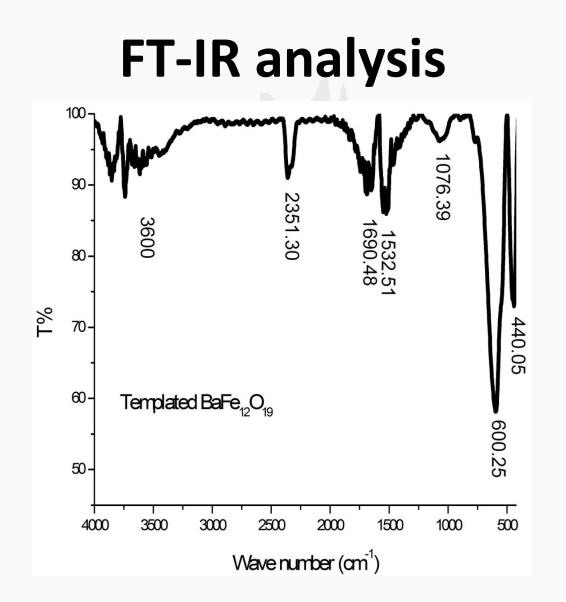
 SEM HV: 30.00 kV
 WD: 3.7477 mm

 SEM MAG: 20.00 kx
 Det: SE

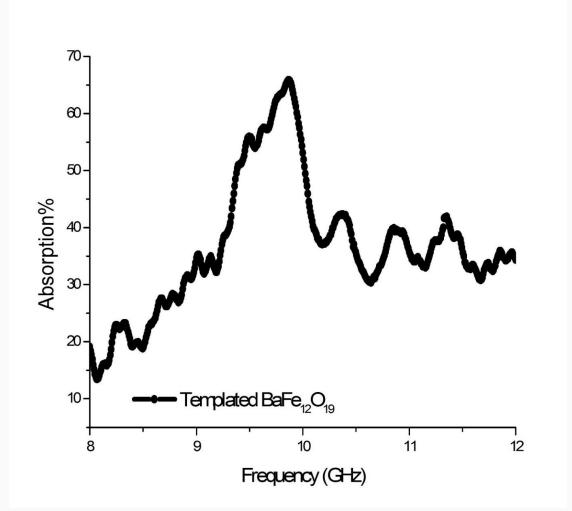
 View field: 7.223 μm
 PC: 16

2 µm Performance in nanospace





Microwave absorption properties



Conclusion

Results indicated nano-size particles of barium hexaferrite have been synthesized at a relatively low temperature by use of novel template through the sol-gel combustion method. SEM confirmed uniform structure of templated nanoparticles has been prepared. According to the FT-IR spectrum all the carbonic precursors and other impurities were fully calcined. Base on the XRD pattern, mono phase crystal structure of barium hexaferrite was synthesized. Finally, VNA result showed that microwave absorption of templated BaFe₁₂O₁₉/silicone rubber nanocomposite was 65.80% at 9.87 GHz. Enhancing interfacial polarization by decreasing size of nanoparticles due to using natural organic template in one hand and use of silicone rubber with dielectric properties as a polymeric matrix in other hand caused BaFe₁₂O₁₉/silicone rubber nanocomposite have microwave absorption properties.

References

- Gairola, P., Gairola, S.P., Kumar, V., Singh, K. and Dhawan, S.K., 2016. Barium ferrite and graphite integrated with polyaniline as effective shield against electromagnetic interference. Synthetic Metals, 221, pp.326-331.
- Qiu, J. and Gu, M., 2005. Magnetic nanocomposite thin films of BaFe 12 O 19 and TiO 2 prepared by solgel method. Applied Surface Science, 252(4), pp.888-892.
- Zhao, T., Jin, W., Ji, X., Yan, H., Jiang, Y., Dong, Y., Yang, Y., Dang, A., Li, H., Li, T. and Shang, S., 2017. Synthesis of sandwich microstructured expanded graphite/barium ferrite connected with carbon nanotube composite and its electromagnetic wave absorbing properties. Journal of Alloys and Compounds, 712, pp.59-68.
- Aguilar-González, M.A., Mendoza-Suárez, G. and Padmasree, K.P., 2013. Synthesis and characterization of barium ferrite—silica nanocomposites. Materials Characterization, 84, pp.175-181.
- Chen, D., Wang, G., Chen, Z., Chen, Y., Li, Y. and Liu, Y., 2017. Highly c-axis oriented, self-biased and low loss barium ferrite thin films by sol-gel method. Materials Letters, 189, pp.229-231.
- Mali, A. and Ataie, A., 2004. Influence of the metal nitrates to citric acid molar ratio on the combustion process and phase constitution of barium hexaferrite particles prepared by sol–gel combustion method. Ceramics International, 30(7), pp.1979-1983.
- Yang, H., Ye, T., Lin, Y. and Liu, M., 2015. Preparation and microwave absorption property of graphene/BaFe 12 O 19/CoFe 2 O 4 nanocomposite. Applied Surface Science, 357, pp.1289-1293.
- Chen. L.F, Ong. C.K, Neo. C.P, Varadan. V.V, Varadan.V.K, "Microwave electronics- measurement and materialscharacterization"; John Wiley and Sons: England, 2004.

THANKS FOR YOUR ATTENTION