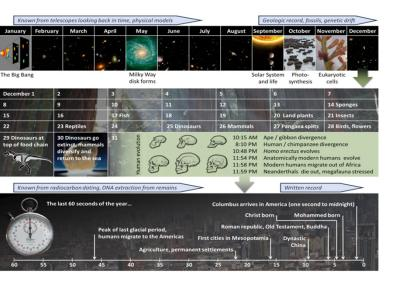
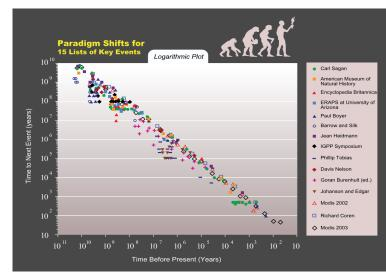
Toward a Coupled Oscillator Model of the Mechanisms of Universal Evolution and Development



Georgi Georgiev



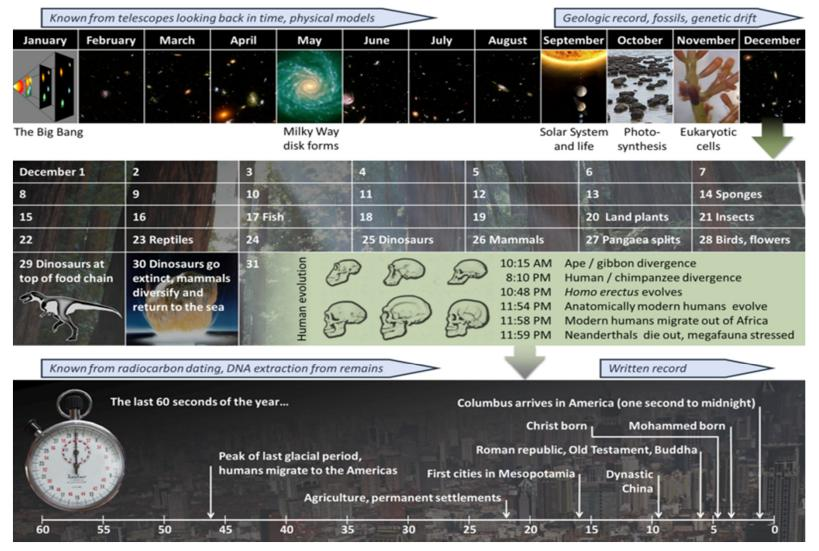
Worcester Polytechnic Institute, Assumption College and Tufts University

Work with Thanh Vu, from Assumption College and Atanu Chatterjee and

Germano Iannacchione from WPI

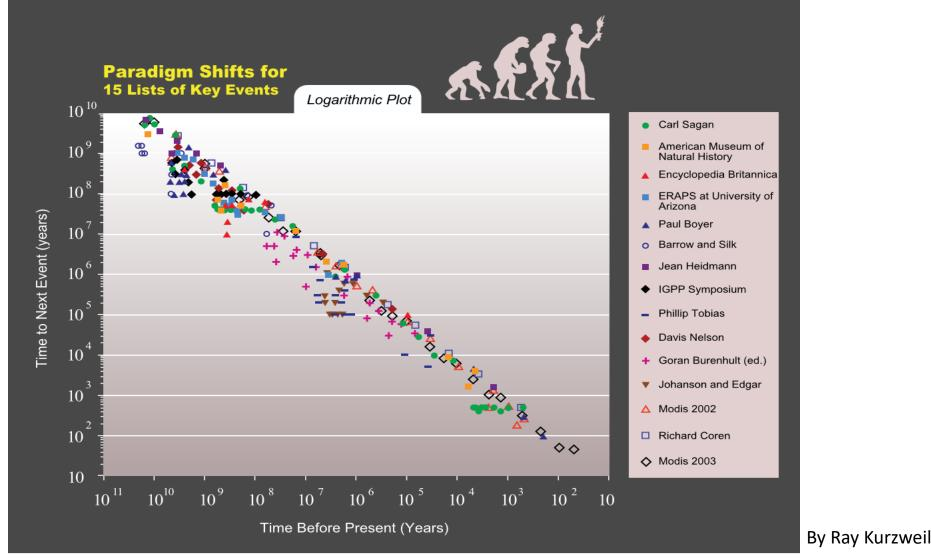
- 1. The big questions: Sagan, Chaisson, Kurzweil
- 2. The search for universality across different systems
- 3. The Principle of Least Action as a driver for self-organization
- 4. Positive feedback model: exponential acceleration
- 5. Negative feedback model: sinusoidal oscillations
- 6. Combine the two: exponential sinusoidal model
- 7. External noise stochastic
- 8. Examples: Cities, Economy, techno, metabolic cycle, photosynthesis
- 9. Conclusions: A, f, H all increase exponentially

Cosmic Calendar

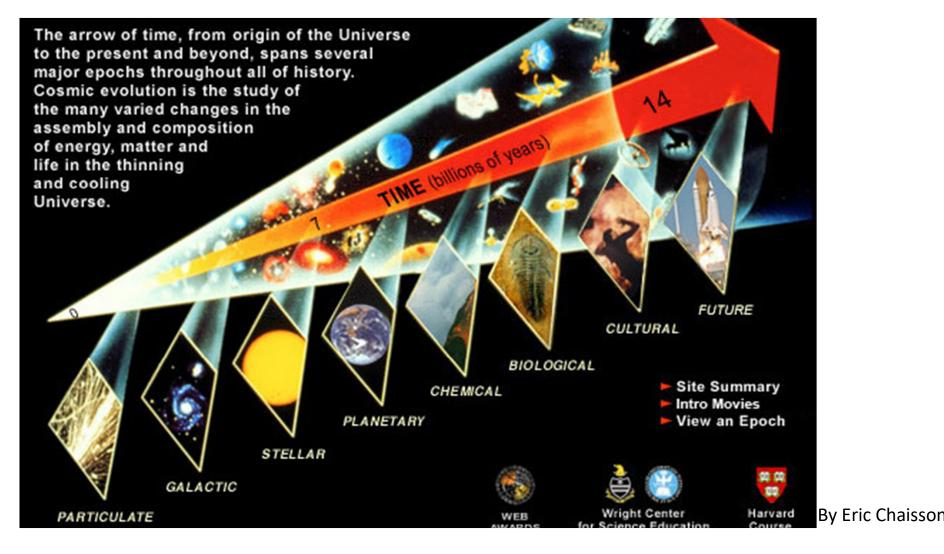


By Carl Sagan

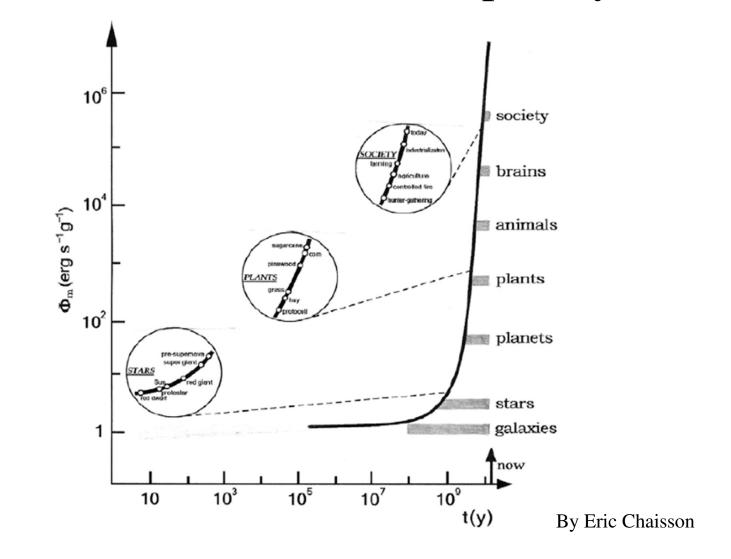
Accelerating rate of self-organization

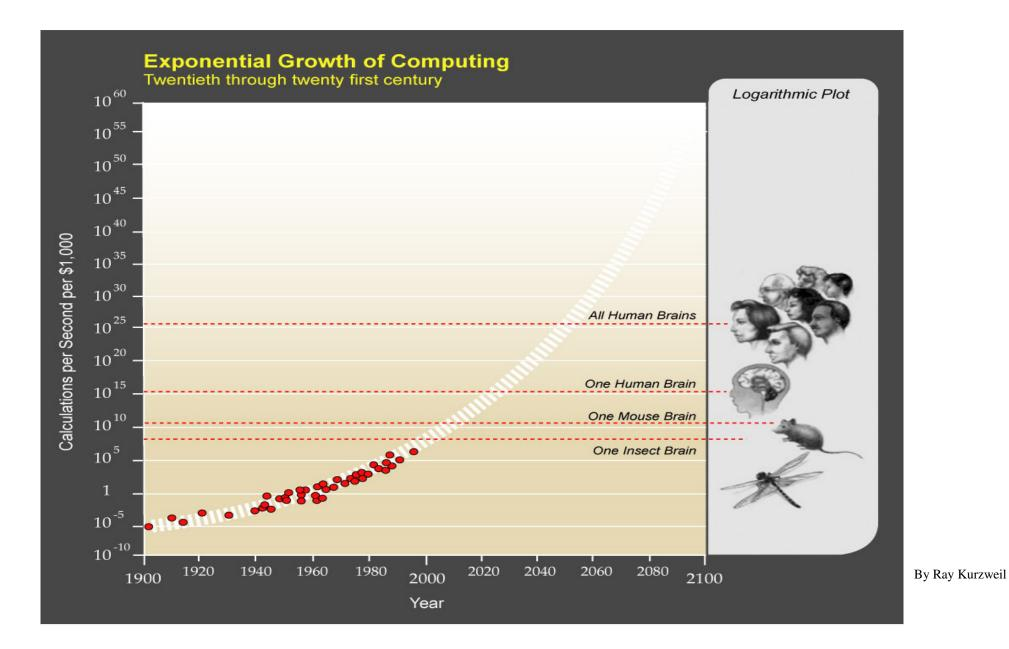


Cosmic Evolution



FERD as measure for complexity



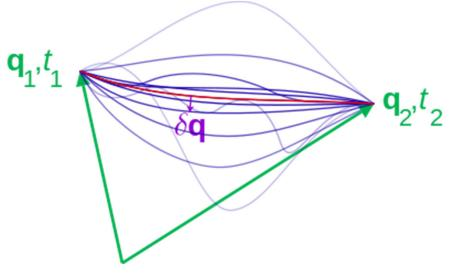


- 1. The big questions: Sagan, Chaisson, Kurzweil
- 2. The search for universality across different systems
- 3. The Principle of Least Action as a driver for self-organization
- 4. Positive feedback model: exponential acceleration
- 5. Negative feedback model: sinusoidal oscillations
- 6. Combine the two: exponential sinusoidal model
- 7. External noise stochastic
- 8. Examples: Cities, Economy, techno, metabolic cycle, photosynthesis
- 9. Conclusions: A, f, H all increase exponentially

A first principle

• The Least Action Principle for a system states: all processes in nature occur with the least expenditure of action, which is the product of time and energy for them.

$$\delta \sum_{ij} I_{ij} = \delta \sum_{ij} \int_{t_1}^{t_2} L_{ij} dt = 0$$



Quantity of organization $\alpha = \frac{hnm}{\sum_{ij}^{nm} I_{ij}}$

- Organization, α , is inversely proportional to the average number of quanta of action per one element and one edge crossing of a network.
- n is the number of elements in the system and m is the number of edge crossings per unit time.

Total flow and number of quanta

• Recognize that nm, the total number of edge crossings, is the flow, ϕ , of elements per unit time in the network: ϕ =nm.

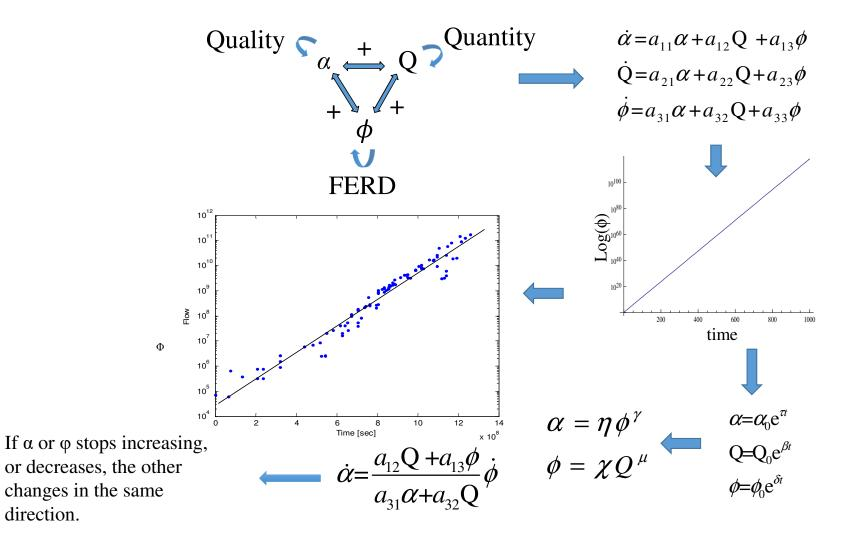
$$\sum_{ii}^{nm} I_{ii}$$

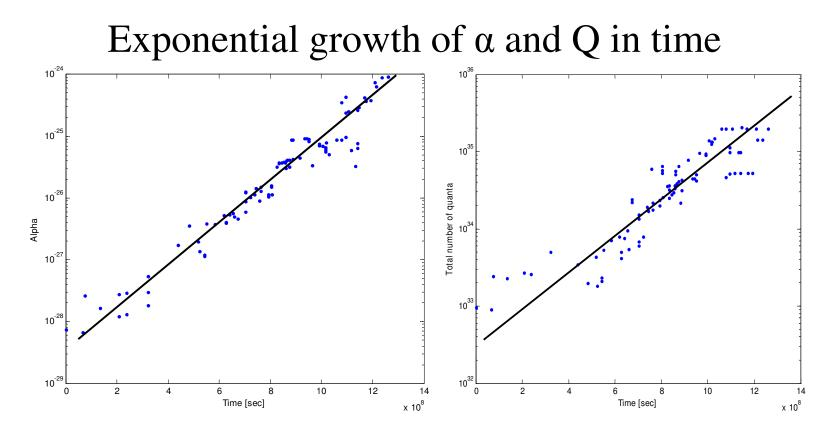
- Recognize that $Q = \frac{\overline{y}}{h}$ is the total number of quanta of action in the system in certain interval of time.
- Therefore:

$$\alpha = \frac{\phi}{Q}$$

- 1. The big questions: Sagan, Chaisson, Kurzweil
- 2. The search for universality across different systems
- 3. The Principle of Least Action as a driver for self-organization
- 4. Positive feedback model: exponential acceleration
- 5. Negative feedback model: sinusoidal oscillations
- 6. Combine the two: exponential sinusoidal model
- 7. External noise stochastic
- 8. Examples: Cities, Economy, techno, metabolic cycle, photosynthesis
- 9. Conclusions: A, f, H all increase exponentially

Positive feedback model – exponential solutions





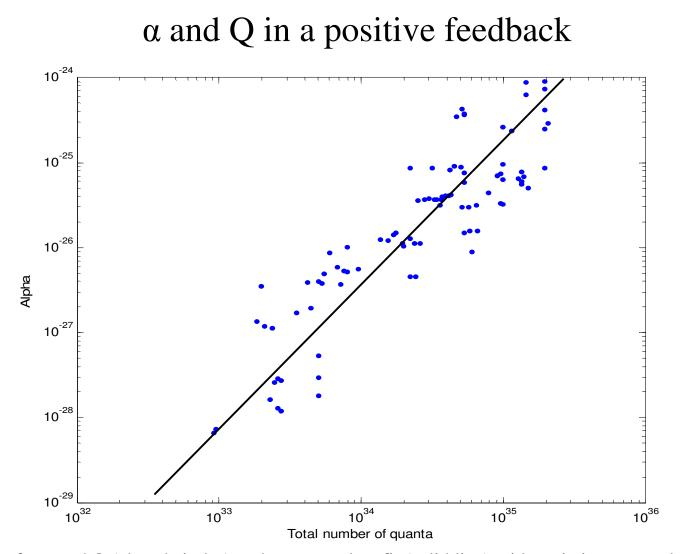
Data for CPUs since 1971 (closed circles) and an exponential fit (solid line). The transition from single to multicore processors around time 10^9 [sec], does not affect the trend. α and Q do not increase smoothly but in steps.

An edge in this system is defined to be one computation.

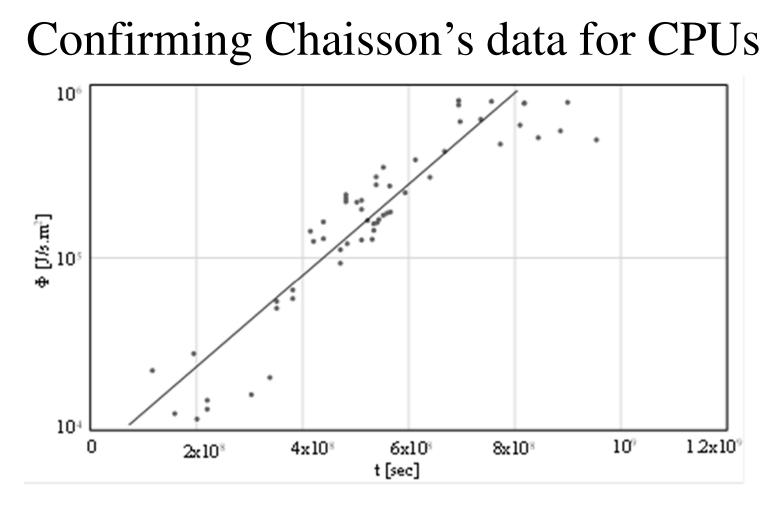
To calculate α , the potential energy of the electrons was taken to be constant.

The Lagrangian was then calculated using the kinetic energy.

The data for Million Instructions Per Second (MIPS) for each processor was divided by the thermal design power and multiplied by the table value of the Planck's constant, to solve for α .

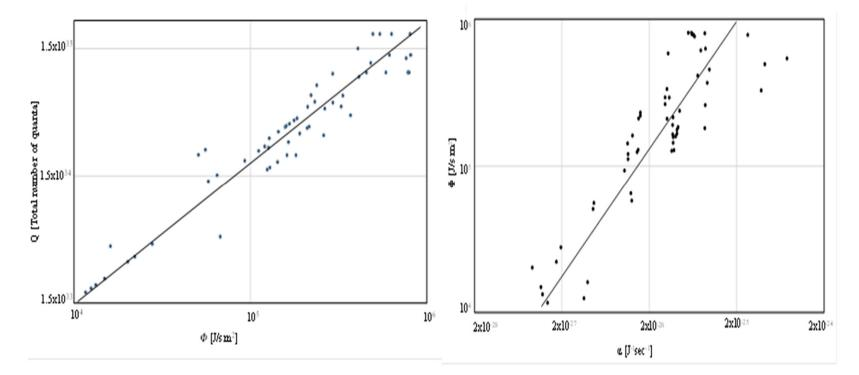


Data for α and Q (closed circles) and an power law fit (solid line) with variations around the average.



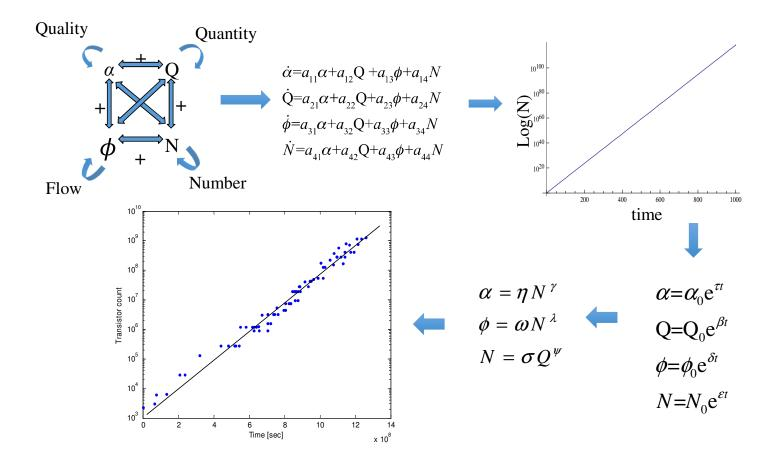
 $\boldsymbol{\Phi}$ (FERD) as a function of t (time). The data are from 1982 starting with Intel 286, to 2012.

Power law relations between α , Q and $\boldsymbol{\Phi}$.

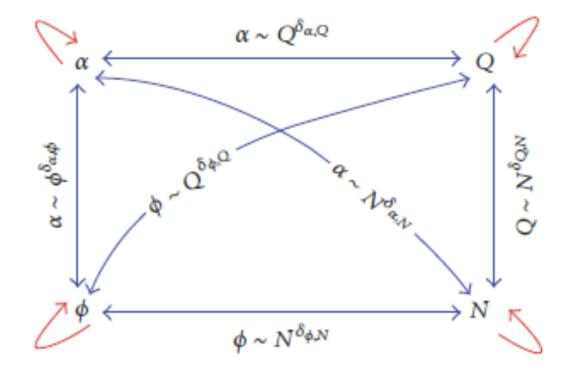


Data are filled circles and solid line is the fit. The data are from 1982 starting with Intel 286, to 2012, ending with Intel Core i7 3770k. There is a good agreement between the data and a power law fit.

Expanding to more mutually dependent functions – interfucntions



Positive feedback model solutions



The figure shows the positive feedback loop among the system variables, α , ϕ , Q, and N and their corresponding scaling relationships.

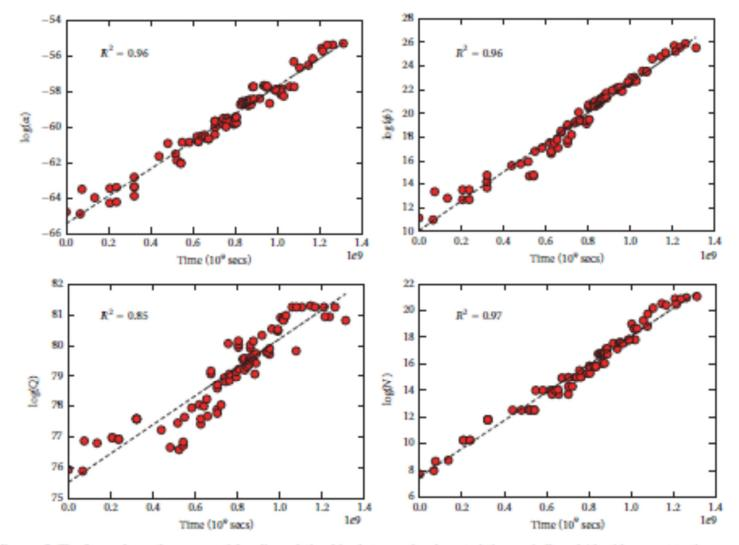


FIGURE 2: The figure shows the exponential scaling relationships between the characteristics, α , ϕ , Q, and N, with respect to time on a semilogarithmic scale (see (9)) with the goodness of fit (inset).

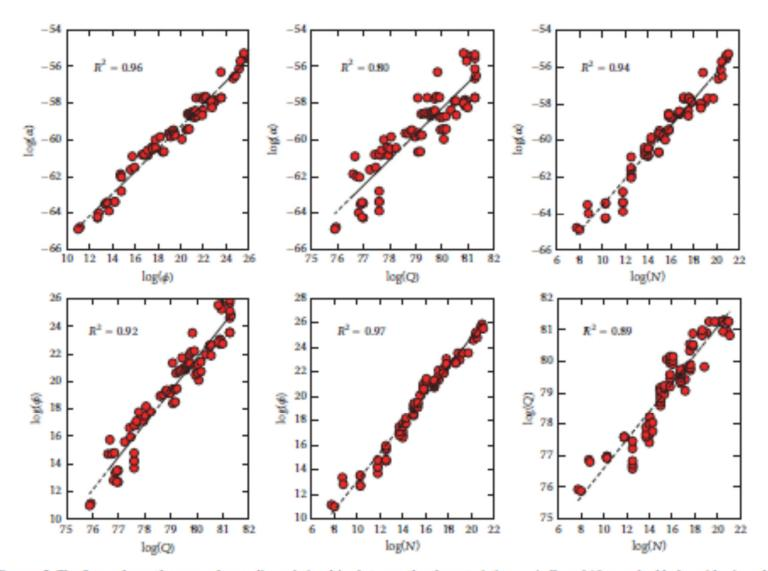


FIGURE 3: The figure shows the power-law scaling relationships between the characteristics, α , ϕ , Q, and N on a double-logarithmic scale (see (11)) with the goodness of fit (inset).

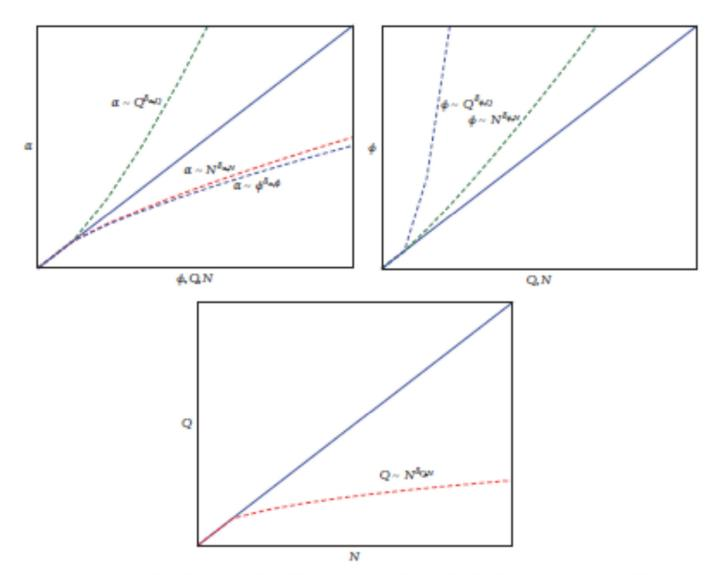
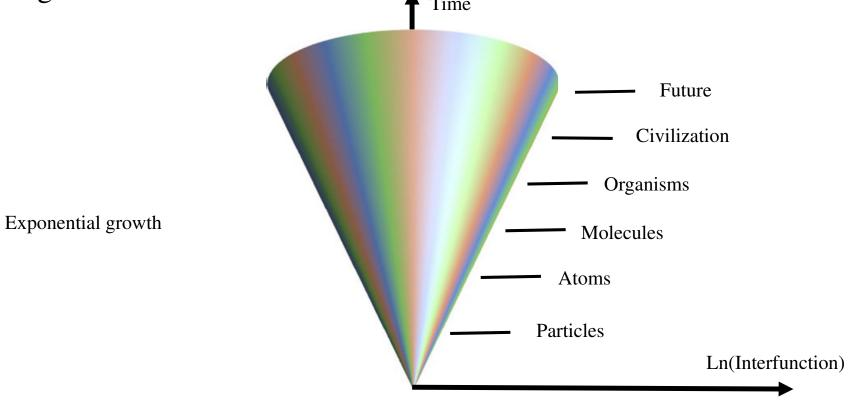


FIGURE 4: The figure presents a pictorial representation of the power-law scaling relationships between the system variables, α , ϕ , Q, and N, and the solid diagonal line signifies slope of one.

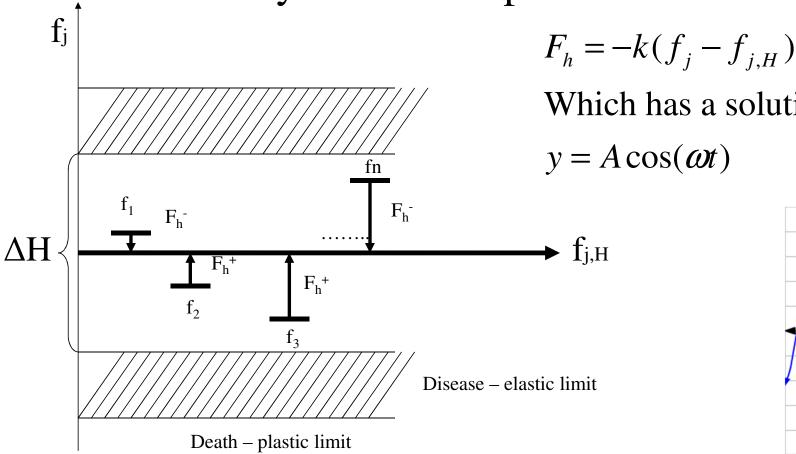
The cone of development

- This cone has for levels all of the major stages in levels of organization that we know of.
- From here we get a sense that there is discreteness, in progress and selforganization in nature.
 Time

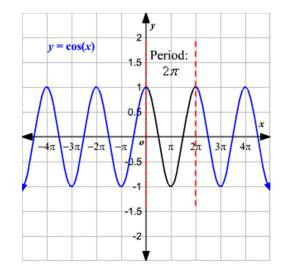


- 1. The big questions: Sagan, Chaisson, Kurzweil
- 2. The search for universality across different systems
- 3. The Principle of Least Action as a driver for self-organization
- 4. Positive feedback model: exponential acceleration
- 5. Negative feedback model: sinusoidal oscillations
- 6. Combine the two: exponential sinusoidal model
- 7. External noise stochastic
- 8. Examples: Cities, Economy, techno, metabolic cycle, photosynthesis
- 9. Conclusions: A, f, H all increase exponentially

Negative Feedback **Proposed Mechanism of development** A system of coupled oscillators

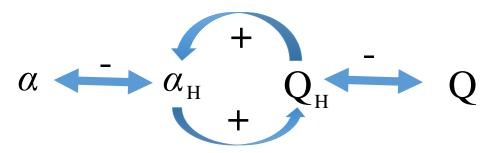


Which has a solution of the form: $y = A\cos(\omega t)$



- 1. The big questions: Sagan, Chaisson, Kurzweil
- 2. The search for universality across different systems
- 3. The Principle of Least Action as a driver for self-organization
- 4. Positive feedback model: exponential acceleration
- 5. Negative feedback model: sinusoidal oscillations
- 6. Combine the two: exponential-sinusoidal model
- 7. External noise stochastic
- 8. Examples: Cities, Economy, techno, metabolic cycle, photosynthesis
- 9. Conclusions: A, f, H all increase exponentially

Positive and Negative feedback loops



• The solution of the system of coupled oscillators:

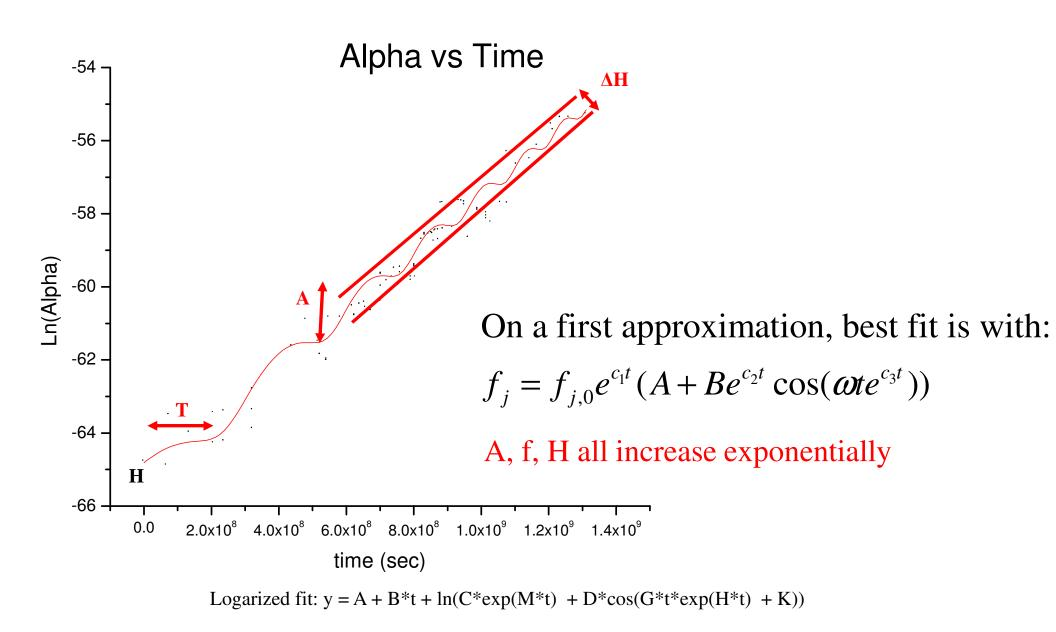
$$F_{h} = -k(f_{j} - f_{j,H})$$

where

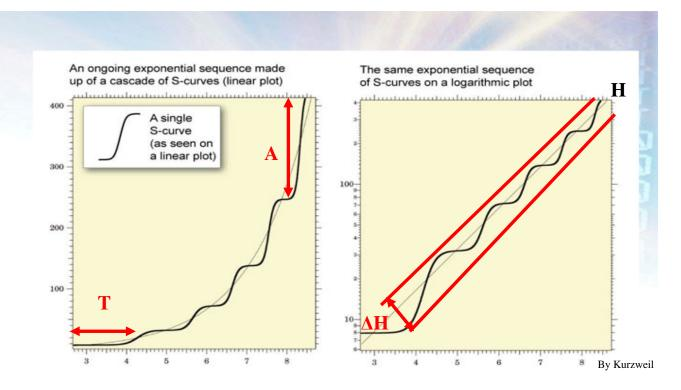
$$f_{j,H} = f_{j,0} e^{ct}$$

On a first approximation, best fit is with:

 $f_{j} = f_{j,0}e^{c_{1}t}(A + Be^{c_{2}t}\cos(\omega t e^{c_{3}t}))$



Homeostatic (stability) limits

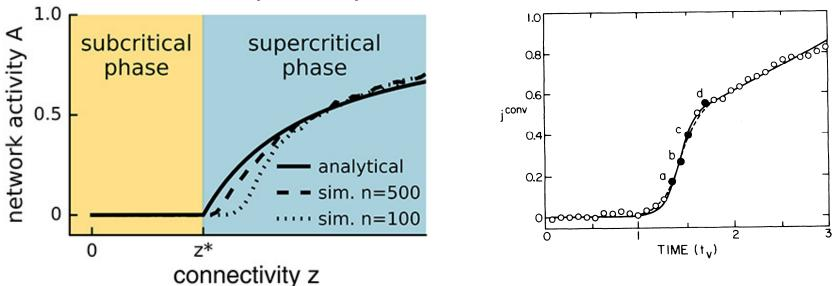


Amplitude (A) is increasing and frequency (f=1/T) is increasing.

The max deviation from the dynamic equilibrium exponential line (Homeostasis) – is the limit of elasticity of those Interfunctions, i.e. the homeostatic Limits. If the interfunctions deviate more from their Homeostatic values, the system destabilizes and falls apart.

- 1. The big questions: Sagan, Chaisson, Kurzweil
- 2. The search for universality across different systems
- 3. The Principle of Least Action as a driver for self-organization
- 4. Positive feedback model: exponential acceleration
- 5. Negative feedback model: sinusoidal oscillations
- 6. Combine the two: exponential sinusoidal model
- 7. External noise stochastic
- 8. Examples: Economy, techno, cultural, biological, neural, Benard Cells, Computers.
- 9. Conclusions: A, f, H all increase exponentially

Self-organized criticality as a fundamental property of complex systems systems



Neural System. Phase plot. Network activity versus connectivity for neurons. A **phase transition** is observed at z^* for the analytical solution with infinite n, whereas the transition appears in finite systems at slightly higher values of the control parameter n and is smoothed out over a small interval.

Benard Cells: Convective heat Flux as a function of time for formation From Meyer et al, 1991.

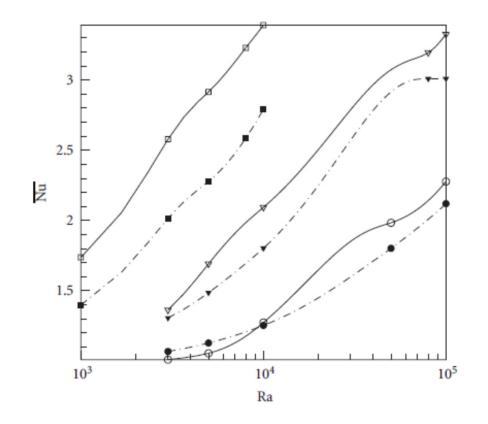
http://journal.frontiersin.org/article/10.3389/fnsys.2014.00166/full

Benard Cells, Entropy production Not a simple power law

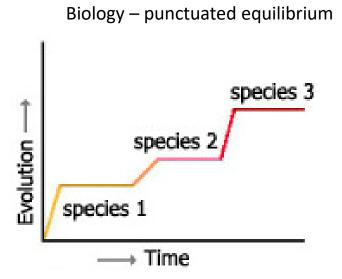
• The Nusselts number is a **Power Law** function of the Rayleigh's number,

 $Nu = (0.19 \pm 0.02) Ra^{0.29 \pm 0.03}$. JFM13c_ThermBL(Zhou)

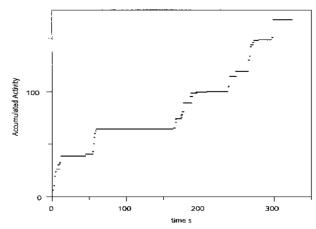
• with oscillations, similar to those observed in other systems.



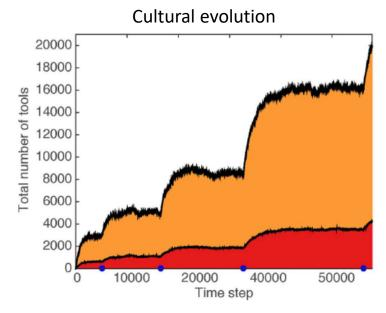
The Evolution of Nu with Ra at different conditions. Kaddiri-ISRN-Thermodynamis-2012



http://thebrain.mcgill.ca/flash/capsules/outil_bleu09.html



The curve shows the number of mutation events for a single species. http://jasss.soc.surrey.ac.uk/4/4/reviews/bak.html

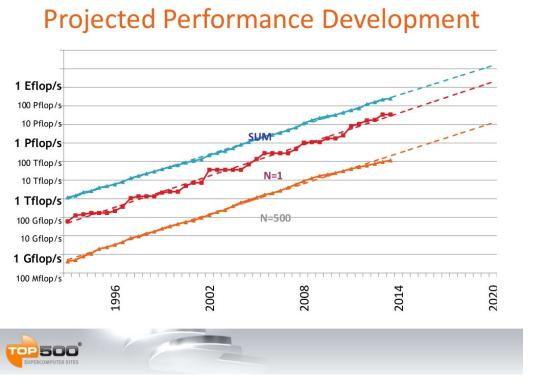


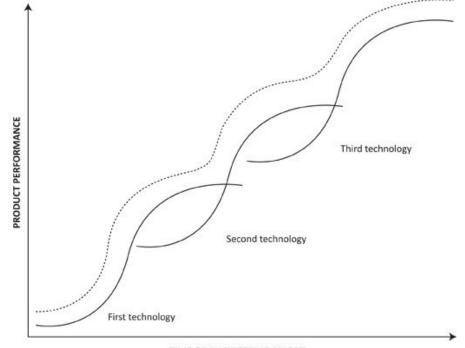
Number of tools vs time: Cultural accumulation when innovations may alter subsistence strategy, increasing biological carrying capacity and leading to an increase in population size. Red: leap innovations; Orange: toolkit innovations. Blue dots indicate the occurrence of big innovations that alter the biological carrying capacity

Game-Changing Innovations: How Culture Can Change the Parameters of Its Own Evolution and Induce Abrupt Cultural Shifts

Oren Kolodny^{1e}*, Nicole Creanza^{2e}*, Marcus W. Feldman¹ 1 Departmert of Biology, Starford Univenity, Starford, California, United States of America, 2 Department Biological Sciences, Vanderbil Univensity, Nataville, Ternesse, United States of America

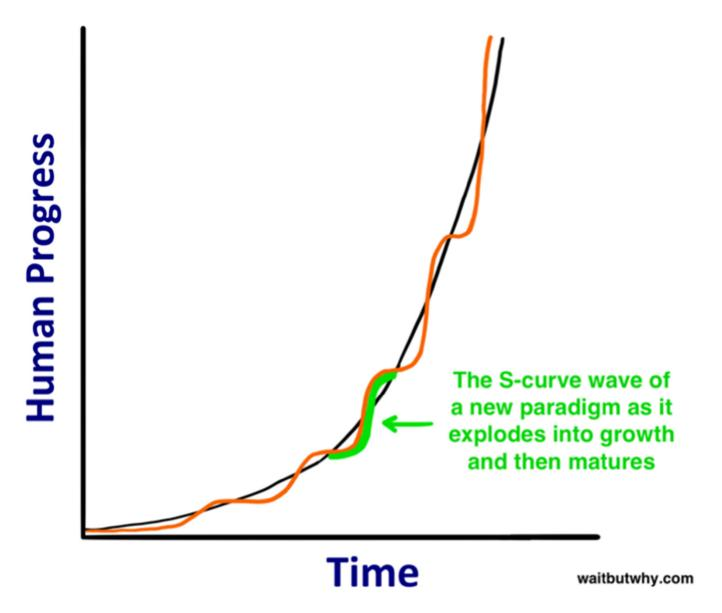
Exponential flow increase with oscillations

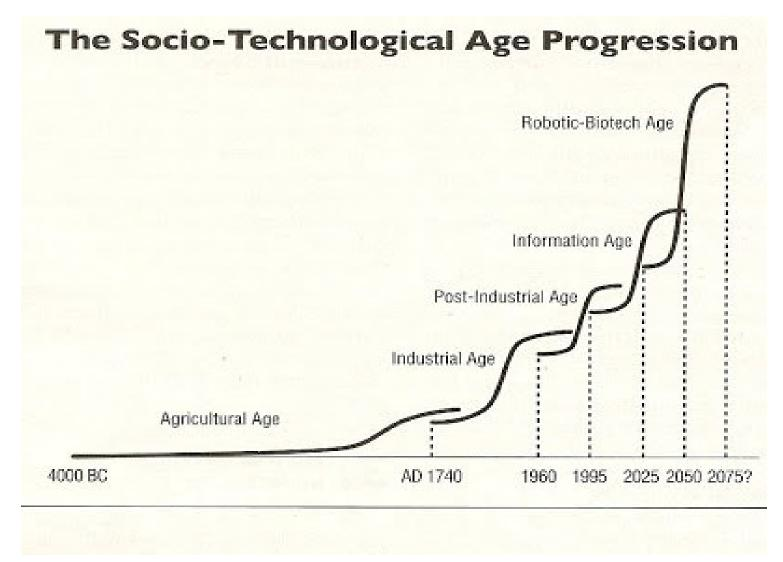




TIME OR ENGINEERING EFFORT

https://ideagenius.com/the-s-curve-pattern-of-innovation http://psyberspace.walterlogeman.com/tag/kevin-kelly/





http://www.theequitykicker.com/2017/05/31/change-the-beguiling-nature-of-exponential-curves/ http://passionateaboutoss.com/oss-s-curves/

Conclusions

- Exponential-sinusoidal solution coming from a positive and negative feedback model is the best fit that we found so far of the available data. A, f, H all increase exponentially.
- From dynamical systems approach and general systems theory, this model is based on well studied system dynamics and agrees with previous research.
- Further modeling is necessary to find the next level approximation for the functional dependence and to find all of the influences on the model.
- The exponential-sinusoidal oscillations of the homeostatic level itself provide modulation. The random fluctuations from the environment make the data stochastic.