## INVESTIGATION OF SYNTHETIC REACTION OF AZOMETHINES FROM GLUCOSAMINE AND SUBSTITUTED BENZALDEHYDES

Thanh Dinh Nguyen<sup>\*1</sup>, Quoc Van Nguyen<sup>2</sup>, Hoa Thi Ho<sup>1</sup>, Dao Bich Thi Ngo<sup>1</sup> <sup>1</sup>Faculty of Chemistry, College of Science, Vietnam National University (Hanoi), 19 Le Thanh Tong, Hanoi (Vietnam); <sup>2</sup> <sup>1</sup>Faculty of Chemistry, Vinh University, 182 Le Duan, Vinh city (Nghe An, Vietnam)

Abstract. Reaction of  $\alpha$ -D-glucosamine hydrochloride with different substituted benzaldehyde has been investigated in the presence of various inorganic and organic bases. Based on obtained results, the general synthetic method for azomethines of  $\alpha$ -D-glucosamine hydrochloride and substituted benzaldehyde proposed.

### **1. Introduction**

D-Glucosamine, one amino monosaccaride, is a component of chitin, a natural mucopolysaccaride [1]. As an amine, so glucosamine are able to form azomethines and imines with aromatic aldehydes and aliphatic ketones. Some azomethines and imines have been synthesized in the first years of previous century [2–5]. One first azomethine deriving from glucosamines and salicylaldehyd have been preprared in water medium by Irvine and Hynd in 1913 [2]. These conversions heve been performed by reaction of glucosamine hydrochloride with salicylaldehyde in water solution of sodium bicarbonate, with formation of product which was insoluble in water. In the other hand, azomethines deriving from salicylaldehyde and 4-anisaldehyde have been used as protected groups for amino groupe in some conversion reaction of saccharide which have that group.

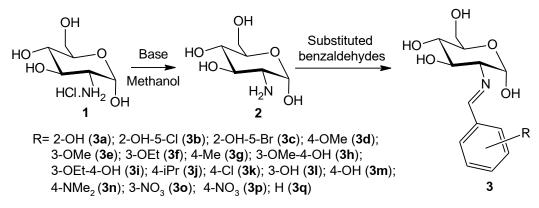
Imines and azomethines (or Schiff's bases), compounds dating back to the early days of synthetic organic chemistry, are easily generated by condensation of carbonyl groups and primary amines. The process takes place with the intermediacy of a carbinolamine that undergoes further dehydration to give a double carbon-nitrogen bond [6]. In carbohydrate chemistry, a large number of imines has been reported, both by reaction of sugar aldehydes with amines and by reaction of aminosugars with aldehydes. Such inherently chiral imines have been employed in asymmetric syntheses serving the carbohydrate fragment as a chiral inductor. Therefore, Kunz et al [7] have applied Schiff bases from O-protected glycosylamines to asymmetric versions of Strecker [8], Ugi [9], Mannich [10] tandem Mannich-Michael [11], hetero-Diels-Alder [12], and organometallics addition reactions.8 Likewise, Georg et al. have employed such sugar imines in the Staudinger reaction [13]. As mentioned above, these Schiff bases can easily be prepared by condensation of protected glycosylamines with the corresponding aldehyde [9,15,16]. Ugi and associates have also used a thiosugar-derived glycosylimine in the stereoselective synthesis of a-amino acids and peptides [17]. Finally, sugar imines have been postulated as intermediates in the formation of glycosylamines [18,19] and in their mutarotation reactions [20].

To contribute to these researches of azomethines from  $\alpha$ -D-glucosamines, in this paper, we performed the investigation of the synthetic reaction of azomethines from glucosamine hydrochloride and different substituted benzaldehydes for finding optimum synthetic routes.

#### 2. Results and discussion

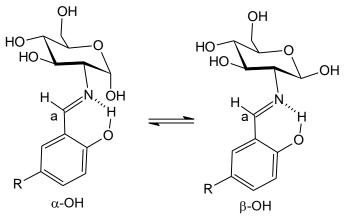
Reaction of  $\alpha$ -D-glucosamine hydrochloride with substituted salicylaldehydes have been performed using different synthetic methods, depending on the nature of substituents in benzene ring (Scheme 1). In the case of salicylaldehyde (R=H), reaction was carried out by Irvine's method [2], using water as solvent and sodium bicarbonate as catalyst. We found that if the usage of Irvine's method for synthesis of azomethines having other substituents than hydroxy group, the reaction does not take place. It seems that almost benzaldehydes are insoluble in water, even liquid benzaldehydes, such as 4-methyl-, 4-issopropyl-, 3-methoxy, -3-ethoxybenzaldehydes and benzaldehyde. Therefore, in case of substituted salicylaldehydes having chloro and bromo groups and vanillin, the reaction of these benzaldehydes with  $\alpha$ -Dglucosamine hydrochloride must be carry out in absolute methanol together with the elimination of NaCl salt before the addition benzaldehyde to the reaction mixture. The product usually appear after 15–20 min refluxing. For other substituted benzaldehydes, we also used this synthetic method.

Irvine [2] and other authors [21] had used sodium bicarbonate for conversion of  $\alpha$ -D-glucosamine hydrochloride into  $\alpha$ -D-glucosamine base, whereas, another authors [3,22,23] had used NaOH for elimination HCl. For finding the most suitable basic conditions in this conversion, we have investigated the role of some inorganic bases (such as NaOH, NaHCO<sub>3</sub> and Na<sub>2</sub>CO<sub>3</sub>) and organic bases (such as triethylamine, DABCO, pyridine and piperidine) in synthetic reaction of azomethines from  $\alpha$ -D-glucosamine hydrochloride using methanol as solvent.



Scheme 1. Reaction of  $\alpha$ -D-glucosamine substituted benzaldehydes.

We found that, except azomethines of  $\alpha$ -D-glucosamine with substituted salicylaldehydes **3a-c** are thermal stable, almost other remained azometines, if formed, are thermal unstable, so the recrystallization of these azomethines lead to decrease the reaction yield, or to decompose the formed product, even some azomethines **3** become black in air. In case of azomethines of  $\alpha$ -D-glucosamine with substituted salicylaldehydes **3a-c**, intramolecular hydrogen bond between nitrogen atom of azomethine bond and hydroxyl group on carbon C-1 of monosaccaride component through lone-pair electron on this nitrogen atom make azomethe molecule to be stable [3]. Other azomethine molecules, no having this intramolecular hydrogen bond, prove to be more unstable, decomposed easily by heat or by air oxygen.



**3a-c,** R= 2-OH (**3a**); 2-OH-5-Cl (**3b**); 2-OH-5-Br (**3c**)

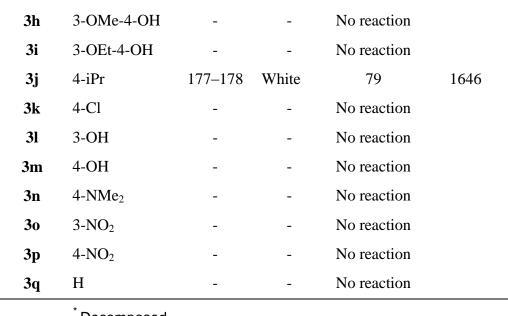
Figure 1. Intramolecular hydrogen bond in substituted salicylidene  $\alpha$ -D-glucosamines **3a-c**.

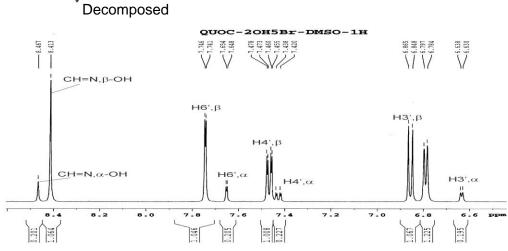
**Table 1.** Results of investigation in reaction of  $\alpha$ -D-glucosamine hydrochloride 1 and<br/>salicylaldehyde in absolute methanol

Entry	Base	Results
1	NaOH	Yellow precipitate appeared, yield 0,66 gr. of solid
2	NaHCO <sub>3</sub>	Solvent evaporated, yellow solid appeared
3	Na <sub>2</sub> CO <sub>3</sub>	Solvent evaporated, yellow solid appeared, then became black tar.
4	Triethylamine	Nothing
5	Piperidine	Nothing
6	DABCO	Nothing

Table 2. Azomethines of  $\alpha$ -D-glucosamine and substituted benzaldehydes 3a-p

Entry	R	mp, °C	Colour	Yield,	<b>IR</b> (cm <sup>-1</sup> )
	Λ			%	$v_{C=N}$
<b>3</b> a	2-OH	131–132	Yellow	93	1627
<b>3</b> b	2-OH-5-Cl	90–91	Yellow	75	
3c	2-OH-5-Br	105–106	Yellow	75	
3d	4-OMe	166–167	White	78	1639
<b>3</b> e	3-OMe	-	-	No reaction	
3f	3-OEt	-	-	No reaction	
3g	4-Me	188–190	White	80	1644





**Figure 2.** A part of <sup>1</sup>H NMR spectrum (in DMSO- $d_6$ ) of **3c** (Brucker 500 MHz).

IR of azomethine **3** have characteristic bands for valent vibration of C=N bond in  $v_{C=N}$ = 1644–1627 cm<sup>-1</sup>, having from medium to strong intensities. Other bands, characteristic for OH and benzene ring, are present in IR spectra [2–5,10]. <sup>1</sup>H NMR spectrum of compound **3c** in Fig. 2, recorded in DMSO-*d*<sub>6</sub> solvent, showed signal regions of aromatic protons, pyranose protons, hydroxyl-proton and proton in azomethine bond. Simultaneously, its spectrum indicated that the anomer equibrium of this compound in DMSO-*d*<sub>6</sub> solvent according to the Kołodziej's observation [3]. Anomer  $\alpha/\beta$  ratio is 1:5,25, from <sup>1</sup>H NMR spectra.

# 3. Experimental

Melting points were determined on a STUART SMP3 apparatus (BIBBY STERILIN-UK) and uncorrected. The IR spectra were recorded on a Magna 760 FT-IR Spectrometer (NICOLET, USA) in KBr disc. The <sup>1</sup>H NMR (at 500.13 MHz) spectra were recorded on an AVANCE Spectrometer AV500 (BRUKER, Germany) in DMSO- $d_6$  solution in ppm compared to TMS as internal reference.  $\alpha$ -D-Glucosamine hydrochloride have been prepared from shrimp shells by modified Stacey-Webber's method.

General synthetic method.  $\alpha$ -D-Glucosamine hydrochloride was suspended in suitable solvent (see Table 1). To the solution was stirred vigorously equivalent amount of appropriate base (NaOH, NaHCO<sub>3</sub>, Na<sub>2</sub>CO<sub>3</sub>, triethylamine, DABCO or piperidine - see Table 1) was added. In the case of methanol solvent, NaCl precipitate was filtered off. Then appropriate substituted benzaldehyde was added, and reaction mixture was heated in reflux and stirred according to reaction conditions that represented in Table 1. The precipitate was filtered, dried in air, recrystallized from absolute ethanol of 96% ethanol. Investigation results were represented in Table 1. Synthetic results of azomethine **3** were reported in Table 2.

### 4. Conclusion

Reaction of  $\alpha$ -D-glucosamine hydrochloride with different substituted benzaldehydes have been investegated in the presence of different inorganic anfd organic bases Based on these obtained results, the general synthesis for azomethines from  $\alpha$ -D-glucosamine hydrochloride have been suggested.

**Acknowledgments.** Financial support for this work was provided by Vietnam's National Foundation for Science and Technology Development (NAFOSTED, Project code 104.01-2010.50).

### References

- 1. M. N. V. Ravi Kumar, React. Func. Polym. 2000, 46, 1-27.
- (a) J. C. Irvine, A. Hynd, J. Chem. Soc. 1913, 103, 41–56; (b) J. C. Irvine, J. C. Earl, J. Chem. Soc. 1922, 121, 2370–2376; (c) J. C. Irvine, J. C. Earl, J. Chem. Soc. 1922, 121, 2376–2381.
- B. Kołodziej, E. Grech, W. Schilf, B. Kamieński, M. Makowski, Z. Rozwadowski, T. Dziembowska, J. Mol. Struct. 2007, 844–845, 32–37.
- E. A. Dikusar, V. I. Potkin, and N. G. Kozlov, *Russian J. Gen. Chem.* 2009, 79(12), 2655–2657.
- 5. E. M. S. Pérez, M. Avalos, R. Babiano, P. Cintas, M. E. Light, J. L. Jiménez, J. C. Palacios, A. Sancho, *Carbohydr. Res.* **2010**, *345*, 23–32.
- 6. Lowry, T. H.; Richardson, K. S. *Mechanism and Theory in Organic Chemistry*, 3<sup>rd</sup> ed.; Harper&Row: NY, **1987**; pp 702–709.
- 7. Kunz, H. In *Selectivities in Lewis Acid Promoted Reactions*; Schinzer, D., Ed.; Kluwer Academic: Dordrecht, **1989**; pp 189–202.
- 8. (a) Kunz, H.; Sager, W. Angew. Chem., Int. Ed. Engl. 1987, 26, 557–559; (b) Kunz, H.; Pfrengle, W.; Rück, K.; Sager, W. Synthesis 1991, 1039–1042.
- 9. (a) Kunz, H.; Pfrengle, W. J. Am. Chem. Soc. 1988, 110, 651–652; (b) Kunz, H.; Pfrengle, W. Tetrahedron 1988, 44, 5487–5494.
- 10. (a) Kunz, H.; Schanzenbach, D. Angew. Chem., Int. Ed. Engl. 1989, 28, 1068–1969; (b) Kunz, H.; Burgard, A.; Schanzenbach, D. Angew. Chem., Int. Ed. 1997, 36, 386–387; (c) Allef, P.; Kunz, H. Tetrahedron: Asymmetry 2000, 11, 375–378.

- 11. Kunz, H.; Pfrengle, W. Angew. Chem., Int. Ed. Engl. 1989, 28, 1067-1068.
- 12. Pfrengle, W.; Kunz, H. J. Org. Chem. 1989, 54, 4261-4263.
- 13. Laschat, S.; Kunz, H. J. Org. Chem. 1991, 56, 5883-5889.
- 14. Georg, G. I.; Akgün, E.; Mashava, P. M.; Milstead, M.; Ping, H.; Wu, Z.; Velde, D. V. *Tetrahedron Lett.* **1992**, *33*, 2111–2114.
- 15. Helferich, B.; Mitrowsky, A. Chem. Ber. 1952, 85, 1-8.
- 16. Kunz, H.; Sager, W.; Schanzenbach, D.; Decker, M. Liebigs Ann. Chem. 1991, 649-654.
- 17. Ross, G. F.; Herdwetck, E. H.; Ugi, I. Tetrahedron 2002, 58, 6127-6133.
- 18. Isbell, H. S.; Pigman, W. Adv. Carbohydr. Chem. Biochem. 1969, 24, 13-65.
- 19. Goodwin, J. F. Anal. Biochem. 1972, 48, 120-128.
- 20. Smiataczowa, H.; Maj, K.; Skurski, P. Eur. J. Org. Chem. 2001, 4269-4274.
- 21. J. Costamagna, N. P. Barroso, B. Matsuhiro, M. Villagrfin, *Inorg. Chim. Acta* **1998**, *273*, 191–195.
- 22. J. Kuduk-Jaworska, Trans. Met. Chem. 1994, 19, 296–298
- 23. J. Costa Pessoa, I. Tomaz, R.T. Henriques, Inorg. Chim. Acta 2003, 356, 121-132.