

The 8th International Electronic Conference on Medicinal Chemistry (ECMC 2022) 01–30 NOVEMBER 2022 | ONLINE

Podophyllotoxin content analysis of *Linum album* Kotschy ex Boiss subjected to short-term potassium deficiency stress

Chaired by **DR. ALFREDO BERZAL-HERRANZ**; Co-Chaired by **PROF. DR. MARIA EMÍLIA SOUSA**





Zahra Danaeipour¹, Ghasemali Garoosi^{1,*}, Masoud Tohidfar², Mohammad Reza Bakhtiari Zadeh³, Mohammad Hossein Mirjalili⁴

¹ Department of Biotechnology, Faculty of Agriculture and Natural Resources, Imam Khomeini International University (IKIU), 34149-16818, Qazvin,Islamic Republic of Iran

² Department of Plant Biotechnology & Life Science, Shahid Beheshti University, 1983969411, Tehran, Iran

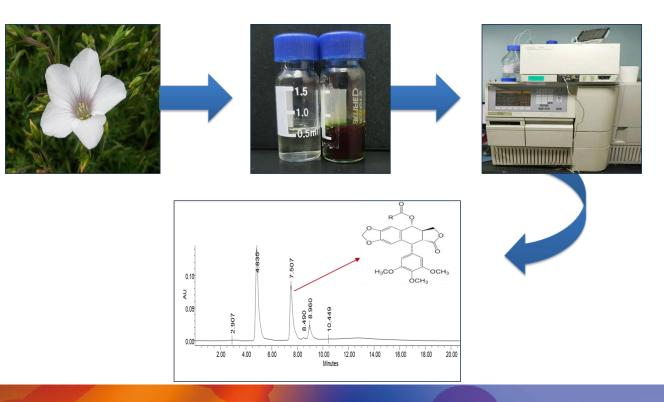
³ Department of Animal and Poultry Science, College of Aburaihan, University of Tehran, 3391653755, Tehran, Iran

⁴ Department of Agriculture, Medicinal Plants and Drugs Research Institute, Shahid Beheshti University, 1983969411, Tehran, Iran

*Correspondence: <u>garoosi@eng.ikiu.ac.ir</u>

Podophyllotoxin content analysis of *Linum album* Kotschy ex Boiss subjected to short-term potassium deficiency stress

Graphical Abstract





Abstract:

Podophyllotoxin (PTOX), one of the most important natural medicinal compounds, has anticancer properties. Its effective medicinal derivatives, such as etoposide and teniposide, have been approved by the FDA for cancer treatment. This compound is found as a specialized metabolite in the Linum album Kotschy ex Boiss., belonging to the Linaceae family. PTOX is the major aryltetralin lignans resulting from the shikimic acid/phenylpropanoid pathway and accumulates in the shoot and roots of L. album. PTOX play a necessary role in plant defense systems, protecting against abiotic and biotic stresses and helping their adaptation to adverse environmental conditions. Therefore, the content of specialized metabolites increases under stress. In this study, the content of PTOX under stressful conditions (potassium deficiency stress at two-time points of 12 and 48 hours) was examined using HPLC in a completely randomized design with three replications. The results of HPLC showed that the content of PTOX first decreased in 12 hours, while after 48 hours of treatment compared with the control plants, it showed a significant increase with the value of 135.8 in the shoot. In the root, the results were consistent with the results of the aerial parts, and the amount increased significantly after 48 hours. In general, the results show that L. album as a suitable natural source for PTOX has great potential to generate Large-scale products for commercial and pharmaceutical purposes.

Keywords: Linum album, Podophyllotoxin, Anticancer, Potassium deficiency

есмс 2022

Introduction

Podophyllotoxin (PTOX) was first isolated from Podophyllum sp.

PTOX, one of the most important compounds, has anti-cancer properties.

It is a precursor of drugs such as etoposide, etopofs and teniposide.

Two main mechanisms of action of PTOX derivatives:

- A. inhibit tubulin polymerization and cause G2/M arrest in tumor cells.
- B. can inhibit topoisomerase II degradation, leading to DNA

damage and eventually cell death.

Other medicinal uses:

Antiviral

Antirheumatic

Purgative

Antimalarial

Antifungal



In addition to medicinal properties, PTOX and other lignans have broad applications in the food and textile industry.



* *Linum album* Kotschy ex Boiss., belonging to the Linaceae family, is a

well-known natural rich source of podophyllotoxin and other lignans.

L. album, an endemic species of
Iran, grows in arid and semiarid
regions. Thus, this is often exposed
to multiple stresses in its natural
habitat, such as potassium
deficiency.



ECMC 2022

- * unfavorable environmental conditions, in many cases, stimulate to generate the specialized metabolites. Nowadays, severe climate change increases the frequency of unfavorable conditions leading to multiple stresses.
- * The plants have adapted to favorable physiological, biochemical, and molecular properties.
- * In many studies, abiotic stress increase the content of lignans in plants.
- * In L. album, PTOX and its derivative, particularly 6-methoxypodophyllotoxin (6-MPTOX), are the major aryltetralin lignans resulting from the shikimic acid/phenylpropanoid pathway.
- * Therefore, the present work evaluated the content of podophyllotoxin under potassium deficiency stress.

Materials and Methods

ECMC

2022

- The seeds were planted in pots in a greenhouse at Medicinal Plants and Drugs Research Institute, Shahid Beheshti University, Tehran.
- > They were then irrigated with Hoagland's nutrient solution.
- Seedlings were treated with Hoagland's nutrient solution and Hoagland's nutrient solution without potassium at 12 and 48h.
- The shoot and root samples harvesting were instantly frozen in liquid nitrogen and stored at -80°C

Materials and Methods

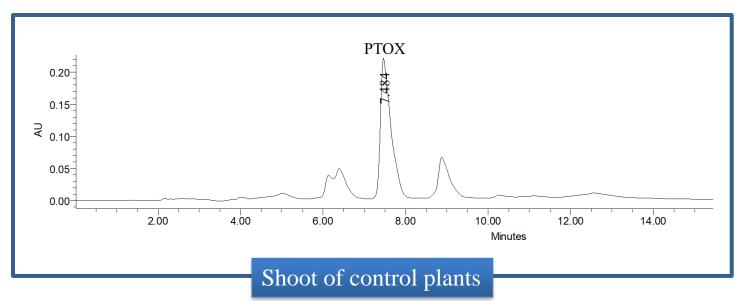
- The fresh samples were prepared using a pestle and mortar in liquid nitrogen, followed by extraction in methanol and sonicated.
- > Dichloromethane and water were added and centrifuged.
- The dichloromethane fractions were then collected, dried, and dissolved in 1.0 ml of HPLC grade methanol for HPLC analysis.
- The presence of podophyllotoxin was identified on the basis of retention time and comparison of UV spectra with the authentic podophyllotoxin.



ECMC 2022

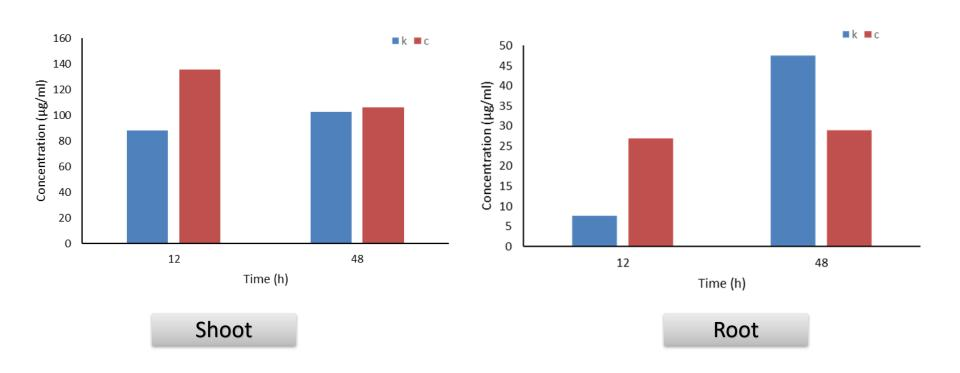
Results and discussion

The results of HPLC showed that the content of PTOX first decreased in 12 hours, while after 48 hours of treatment compared with the control plants, it showed a significant increase with the value of 135.8 in the shoot. In the root, the results were consistent with the results of the aerial parts, and the amount increased significantly after 48 hours.



есмс 2022

Results and discussion





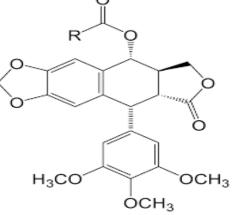
In pervious study, treatment of abiotic and biotic elicitors, including chitosan, methyl jasmonate, salicylic acid, yeast extract, and Ag+ has mostly established lignan content enhanced in *Linum spp*. in vitro.

a study carried out on different accessions of *L. album* under drought stress presented the different patterns based on physiological and biochemical responses. Therefore lignan content enhanced of *L. album* may be different in some cases due to species or genotype differences, type of culture, and stress intensity.



Conclusions

The potassium deficiency increased the amount of PTOX content in both of shoot and root tissues, which shows that the plant increases its lignan compounds in facing with stress. Accordingly *L. album* as a suitable natural source for PTOX has great potential to generate Large-scale products for commercial and pharmaceutical purposes.



Acknowledgments

The authors express their appreciation to Research Council of Imam Khomeini International University, Qazvin, Iran, and Shahid Beheshti University, Tehran, Iran, for their financial support. Many thanks to Mr. Hamid Ahadi for their kind help with the work in his laboratory and HPLC analysis, respectively.





Reference

Sheidai M, Darini S, Talebi SM, Koohdar F, Ghasemzadeh-Baraki S. Molecular systematic study in the genus Linum (Linaceae) in Iran. Acta Bot Hung. 2019;61(3–4):421–34.

Lalaleo L, Alcazar R, Palazon J, Moyano E, Cusido RM, Bonfill M. Comparing aryltetralin lignan accumulation patterns in four biotechnological systems of *Linum album*. J Plant Physiol. 2018;228:197–207.

Esnaeilzadeh BS, Sharifi M, Safaie N, Behmanesh M. Enhancement of Lignan and Phenylpropanoid Compounds Production By Chitosan in *Linum album* Cell Culture. Iran J Plant Biol. 2012;4(11):13–26.

Yousefzadi M, Sharifi M, Behmanesh M, Moyano E, Bonfill M, Cusido RM, et al. Podophyllotoxin: Current approaches to its biotechnological production and future challenges. Eng Life Sci. 2010;10(4):281–92.

Tashackori, H., Sharifi, M., Ahmadian Chashmi, N., Behmanesh, M., Safaie, N., & Sagharyan, M. Physiological, biochemical, and molecular responses of *Linum album* to digested cell wall of Piriformospora indica. Physiol. Mol. Biol. Plants, 2021; 27(12): 2695-2708.