The 3rd International Electronic Conference on Processes

29-31 May 2024 | Online

The Sensory, Physicochemical, and Microbiological Properties of a Milk Beverage Infused with Bee Honey and Pepper (*Piper nigrum*)

Sachini Sandaranga Munasinghe, Nerantha Chalika Bandara Rajapathirana, Hewa Gamage Randi Kumari, Rajivini Jeyasiri, Gamika A.

Prathapasinghe and Nadeesha Dilrukshi*

Department of Livestock and Avian Sciences, Faculty of Livestock, Fisheries and Nutrition, Wayamba University of Sri Lanka, Makandura 60170, Sri Lanka

*Correspondence: nadeeshadilrukshi@wyb.ac.lk

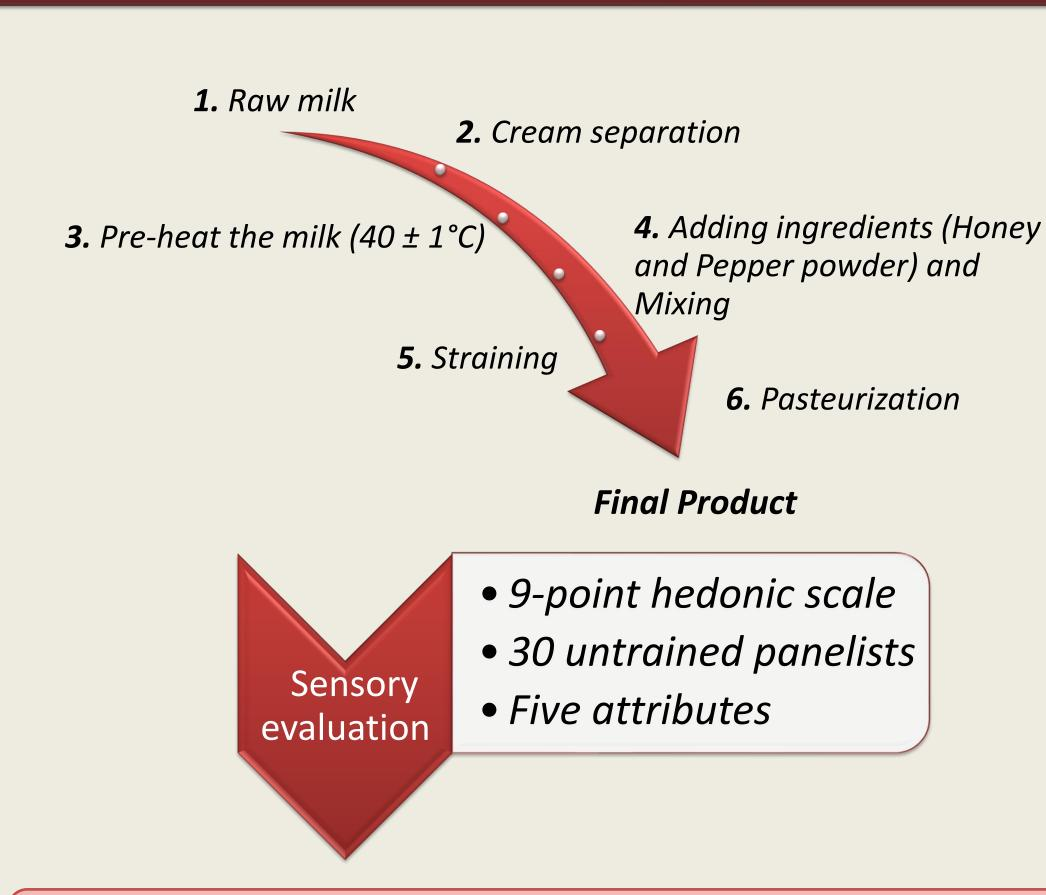
INTRODUCTION & AIM

Flavored milks are ready-to-drink products made from unfermented milk of different fat contents, mixed with ingredients such as sugar or other sweeteners and additives (Linehan *et al.*, 2024). This study explores the trend of adding natural ingredients, to enhance the value of flavored milk.

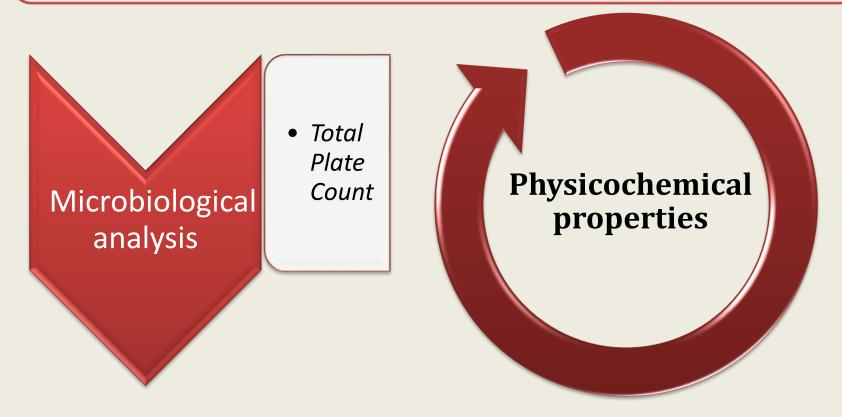
Honey possesses antioxidant and antibacterial qualities, while black pepper offers medicinal benefits and enhances digestion and nutrient absorption (Chirsanova *et al.*, 2021).

This study assessed the sensory, microbial, and physicochemical characteristics of a pasteurized milk beverage infused with bee honey and pepper.

METHOD



Honey 16% and Pepper 0.6% (The highest consumer-accepted blend of flavored milk)



- Moisture
- Total solids
- Ash
- Total sugar
- Free fatty acids
- Titratable acidity
- Viscosity
- pH

RESULTS & DISCUSSION

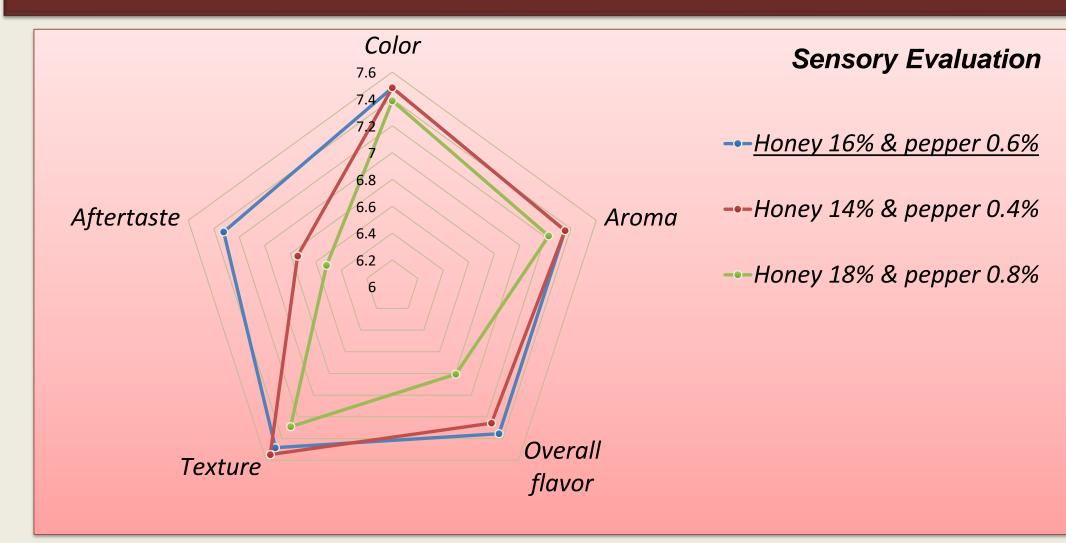


Figure 1. Mean sensory evaluation scores of three milk beverages

Physicochemical characteristics

Table 1. Chemical composition of flavored milk during storage at 7 ± 1 °C for 21 days

| | Storage Period | | | |
|----------------------|----------------------|---------------------------|--------------------------|---------------------------|
| | Day 0 | Day 7 | Day 14 | Day21 |
| Moisture (%) | 85.55° ± 0.04 | 85.21 ^b ± 0.01 | $83.69^{c} \pm 0.12$ | 83.08 ^d ± 0.05 |
| Total Solid (%) | $14.45^{a} \pm 0.04$ | $14.79^{b} \pm 0.01$ | $16.31^{\circ} \pm 0.12$ | $16.92^{d} \pm 0.05$ |
| Ash (%) | $0.51^{a} \pm 0.00$ | $0.51^{b} \pm 0.00$ | $0.51^{c} \pm 0.00$ | $0.52^{d} \pm 0.00$ |
| Total Sugar (%) | $10.31^{a} \pm 0.03$ | $11.61^{b} \pm 0.06$ | $13.60^{\circ} \pm 0.12$ | $16.00^{d} \pm 0.04$ |
| Viscosity (mPas) | 21.65° ± 0.54 | $26.57^{b} \pm 0.03$ | 29.81° ± 0.04 | $36.87^{d} \pm 0.01$ |
| рН | $6.61^{a} \pm 0.01$ | $6.60^{a} \pm 0.01$ | $6.54^{b} \pm 0.01$ | 6.14 ^c ± 0.01 |
| Titrable acidity (%) | $0.17^{a} \pm 0.10$ | $0.17^{b} \pm 0.05$ | $0.19^{c} \pm 0.05$ | $0.19^{d} \pm 0.10$ |
| Free fatty acid (%) | $1.14^{a} \pm 0.05$ | 1.15 ^b ± 0.05 | 1.27° ± 0.05 | $1.34^{d} \pm 0.00$ |

Data with different superscript lowercase letters in the same row are significantly different (P<0.05).

Microbiological characteristics

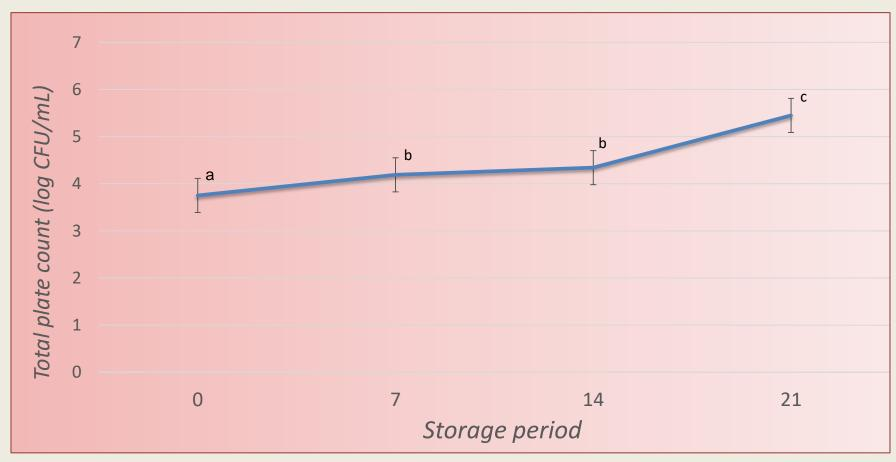


Figure 2. Variation of Total bacteria count of flavored milk during storage at 7 ± 1 °C for 21 days (P<0.05)

CONCLUSION

- Based on the sensory evaluation, bee honey 16% and pepper 0.6% was the most accepted blend of pasteurized milk beverage
- Ash, total solids, total sugar, titrable acidity, free fatty acid content, viscosity and total bacteria count of the milk beverage blended with honey & pepper have increased significantly while the moisture content and pH of the beverage significantly decreased in terms of storage time.

REFERENCES

- Chirsanova, C.A., Capcanari, T., Boiştean, A. and Khanchel, E.M.I., 2021. Bee honey: History, characteristics, properties, benefits and adulteration in the beekeeping sector. Journal of Social Sciences, (3), pp.98-114.
- Linehan, K., Patangia, D.V., Ross, R.P. and Stanton, C., 2024. Production, Composition and Nutritional Properties of Organic Milk: A Critical Review. Foods, 13(4), p.550.