PHANO

ACSE

DETECT

Low power multi-sensors for selective gas detection

Virginie Martini, Khalifa Aguir, Bruno Lawson and Marc Bendahan Aix-Marseille University, Université de Toulon, CNRS, IM2NP, Marseille, France Contact : virginie.martini@im2np.fr

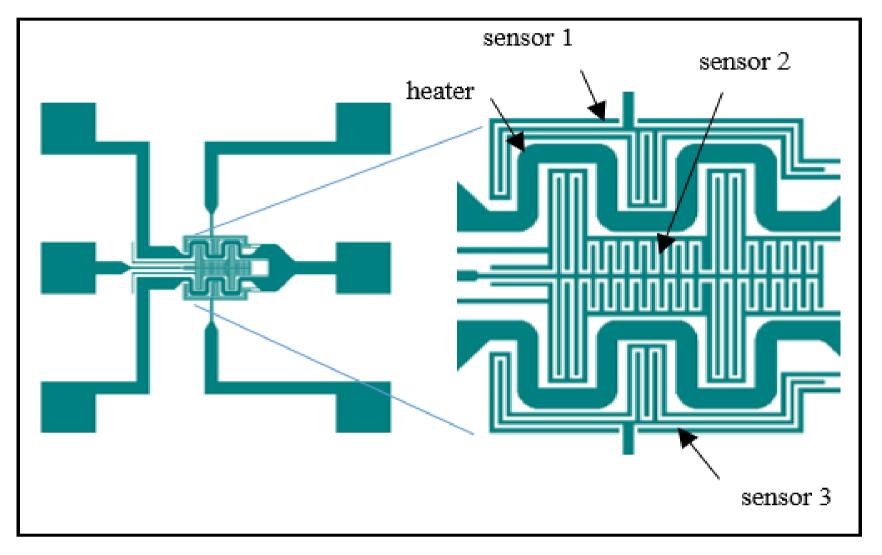
Context : MOX gas sensors for industrial market Objectives : small size, heater integration with low power consumption for portable systems, adapted to selective detection, multisensors and selectivity of MOX sensors => Development of integrated multi-sensors with a novel design

Requirements

structure on one plan - several detection areas - few electrical contacts - high temperature homogeneity - low power to 573 K heating

Multi-sensors design characteristics

two parallel platinum tracks to divide the consumption per 4 versus single track 20 µm width and 100 nm thickness – resistance of 100 ohm - 3 measurement electrode pairs



Institut Matériaux Microélectronique

Nanosciences de Provence

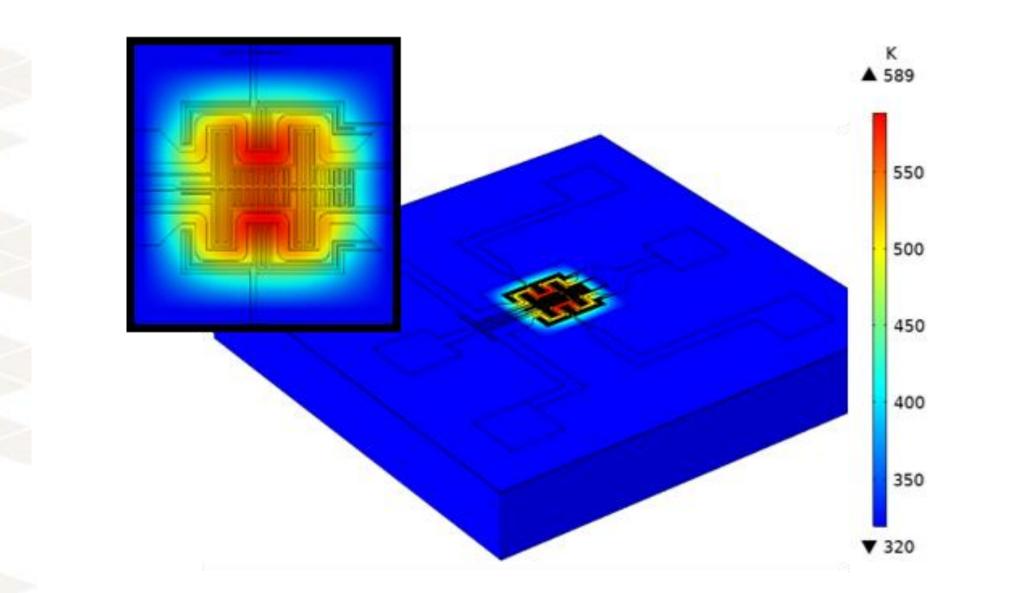


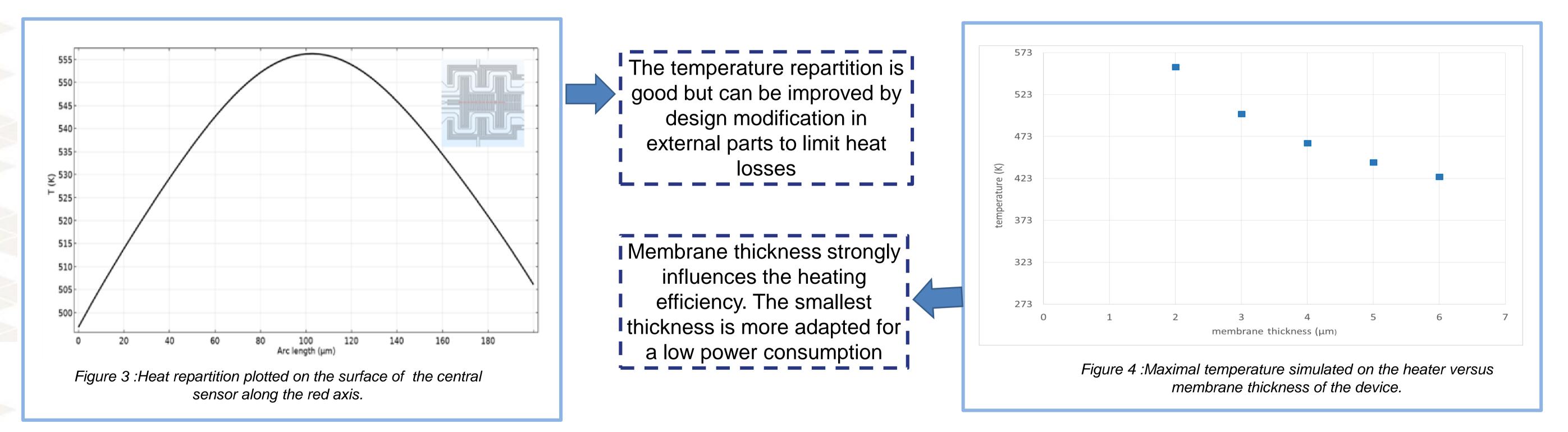
Figure 1 : Gas multi-sensors design.

Heater behaviour study

Model using Comsol Multiphysics software Simulations of power consumption and heat transfer on the device Multi-sensor on insulating membrane of Si3N4/SiO2 on the top of Si substrate Study of membrane thickness influence between 2 µm and 6 µm Heating electrical voltage tested : 0,4 V to 1,4 V

Figure 2 : Heat repartition on the multi-sensor device with a membrane thickness of 2 µm and a heater biasing of 1.2 V.

Simulation results



Realization and gas detection

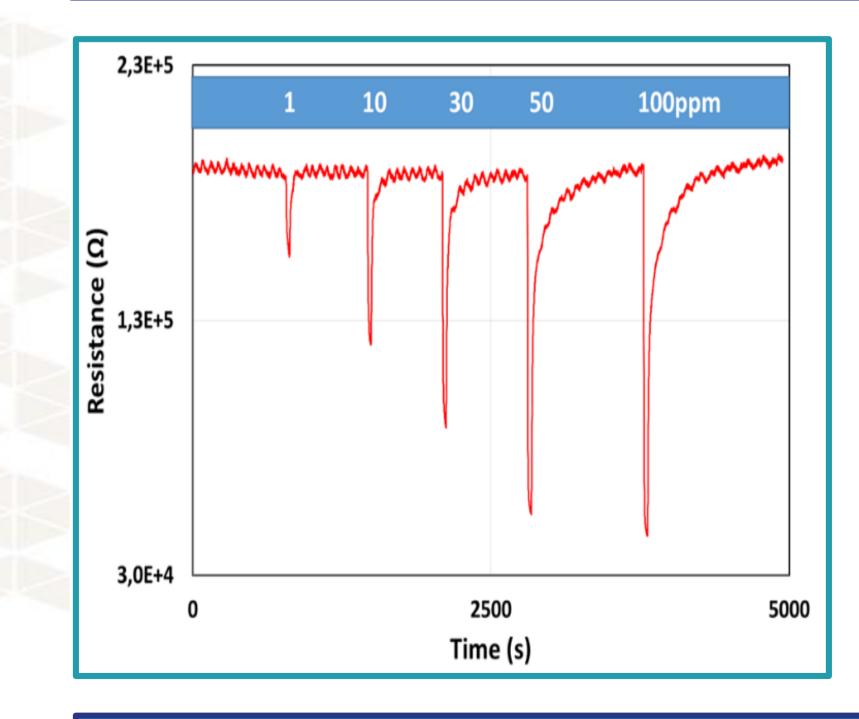


Figure 5 :Ethanol detection by central sensor at 533K and 50% RH.

Platinum thin films were deposited by RF magnetron sputtering and lift-off process, with a very thin layer of titanium. Deep Reactive Ion Etching was used to release the membrane. Finally, the SnO2 sensitive layers were deposited by reactive RF magnetron sputtering and annealed under ambient air at 773K during 1h30.

Gas detection performance studied under ethanol between 1 ppm and 100 ppm in dry and wet air. The gas response at 50% RH is from 1.4 to 9.2. Good sensitivity and stability in wet air.

The results of figure 5 illustrate the different three sensor responses under ethanol in dry and wet air. These responses will be analyzed to achieve selectivity .

In the future works we want to use all sensors of the device to create a database in order to work out a selective device.

