## Characterization and Comparison of the Relative Humidity Response of Hydromorphic Polymers in Long-Period Fiber Grating Structures

Bernardo Dias<sup>1,2</sup>, João Mendes<sup>1,2,3</sup>, José M. M. M. Almeida<sup>1,4</sup> and Luís Coelho<sup>1,2</sup>

#### Results presented at the

#### CSAC2021

1st International Electronic Conference on Chemical Sensors and Analytical Chemistry

01- 15 July 2021

#### <sup>1</sup> INESC TEC

CSAC

2021

Institute for Systems and Computer Engineering, Technology and Science

- <sup>2</sup> Department of Physics and Astronomy Faculty of Sciences of University of Porto
- <sup>3</sup> Chemistry Research Unit of University of Porto Faculty of Sciences of University of Porto
- <sup>4</sup> Department of Physics
  School of Science and Technology, University of Trásos-Montes e Alto Douro

#### 

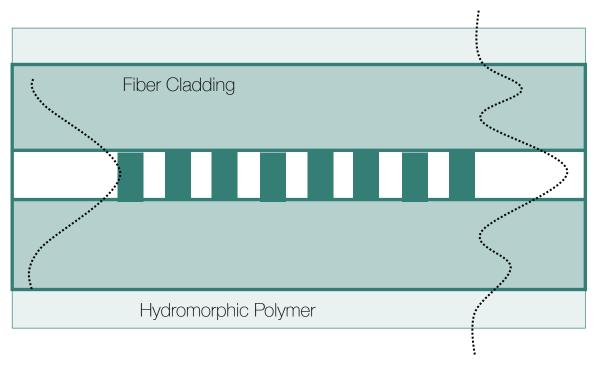
Characterization and comparison of the relative humidity response of hydromorphic polymers in Long-Period Fiber Grating structures

🖓 🔤 chemosensors



# Long-Period Fiber Grating Structures as Optical Sensors

Working principle and functionalization for Relative Humidity sensing



Section drawing of a LPFG, showing its working principle and the hydromorphic polymer coating used for RH sensing

- Long Period Fiber Gratings consist of a periodic modulation to the refractive index of the core of the fiber;
- This creates a rejection band in the spectral window, which is highly sensitive to environmental variations;
- By coating LPFGs with a humidity responding polymer, an optical sensor is created, due to the its response to RH variations.

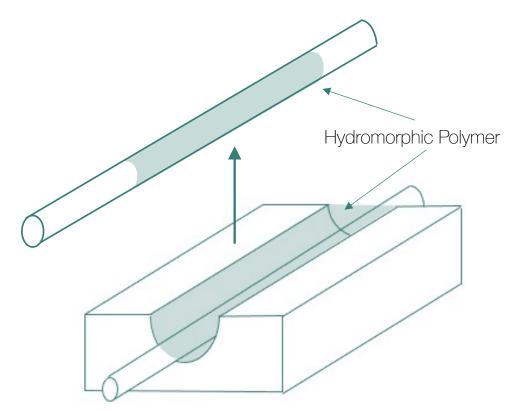
Characterization and comparison of the relative humidity response of hydromorphic polymers in Long-Period Fiber Grating structures

CSAC 2021





## Coating Procedure and Humidity Responsive Polymers



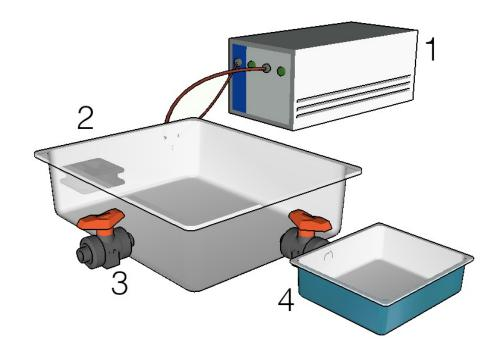
Coating procedure of an LPFG with a hydromorphic polymer, consisting of dipping the fiber horizontally in a U-groove filled with the polymer and slowly pulling it upwards.

- Poly(vinyl alcohol)
  - Common polymer in humidity sensing;
  - RI varies from 1.49 to 1.34 at (1310 nm);
  - Concentrations: 5, 7.5 and 10% wt/wt.
- Poly(ethylene glycol)
  - Not as common as PVA in LPFG sensing;
  - RI varies from 1.455 to 1.413 (n<sub>D</sub>);
  - Concentrations: 50, 75 and 100% wt/wt.
- Hydromed™ D4 (Hydrogel)
  - Never reported in humidity sensing;
  - Fabricated by AdvanSource Biomaterials ;
  - Concentrations: 5, 7.5 and 10% wt/wt.

Characterization and comparison of the relative humidity response of hydromorphic polymers in Long-Period Fiber Grating structures CSAC 2021



## Experimental Setup for Relative Humidity Measurements



Experimental setup created to measure changes in LPFG spectra in varying values of relative humidity.

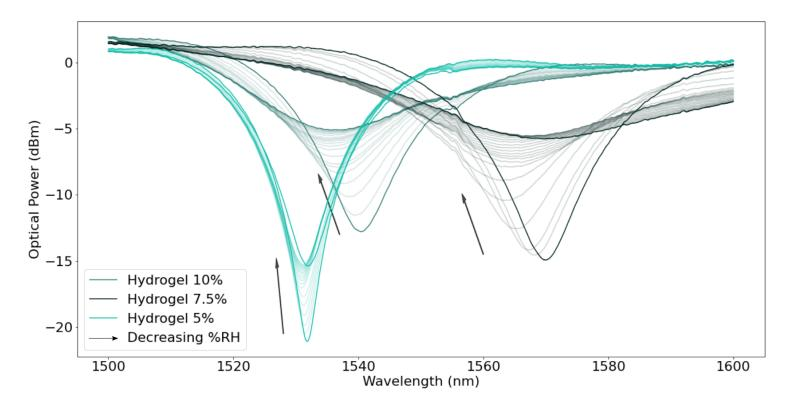
- Interrogation unit;
  Exterior valve:
- 2 Humidity Chamber;4 Humidity valve.

- Measurements were made in an environments that allows for slow variations of relative humidity;
- The valves allow for a controlled increase or decrease in RH values inside the humidity chamber;
- A DHT22 humidity and temperature sensor is also placed inside;
- The interrogation unit is connected to the stretched LPFGs inside, recording spectra every 1%RH variation.





## Experimental Results – Hydrogel Coatings



Spectral variation of Hydrogel coated LPFGs with varying relative humidity conditions.

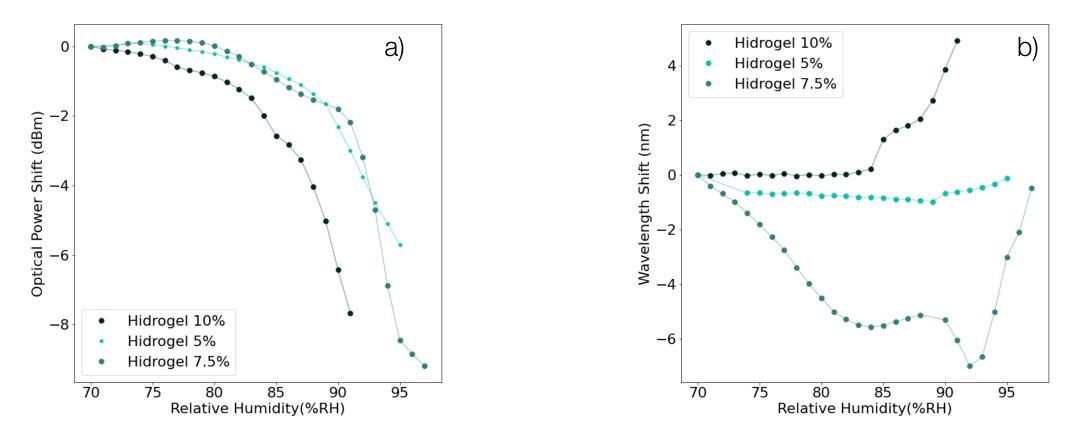
Characterization and comparison of the relative humidity response of hydromorphic polymers in Long-Period Fiber Grating structures



🖓 🖪 chemosensors



### Experimental Results – Hydrogel Coatings



Spectral variation of the three Hydrogel coated LPFG sensors and their measured response:

(a) Optical Power Shift response; (b) Wavelength Shift Response.

CSAC

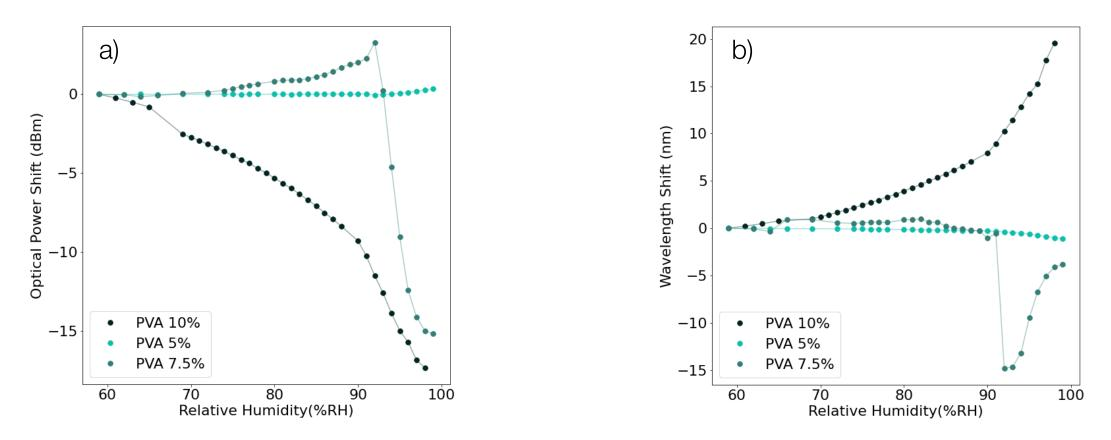
2021







### Experimental Results – PVA Coatings



Variation of the spectra of the three PVA coated LPFG sensors and their measured response:

(a) Optical Power Shift response; (b) Wavelength Shift Response.

CSAC

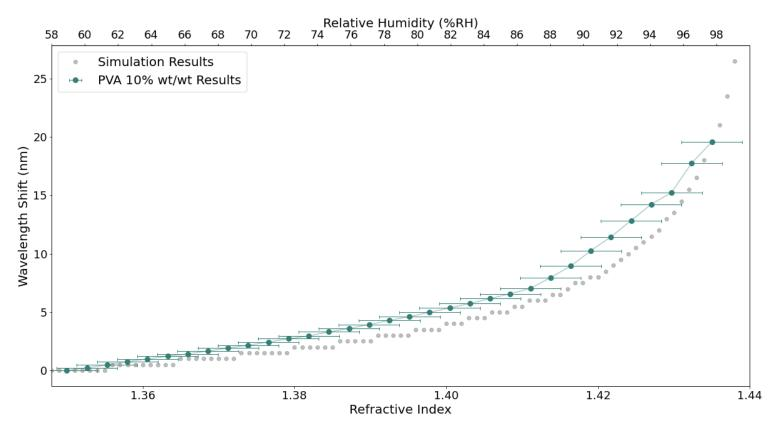
2021

Characterization and comparison of the relative humidity response of hydromorphic polymers in Long-Period Fiber Grating structures





## Experimental and Simulation Results – PVA Coatings



Comparison between the wavelength shift of experimental 10% wt/wt PVA LPFG and the simulations of as function the external refractive index.

CSAC

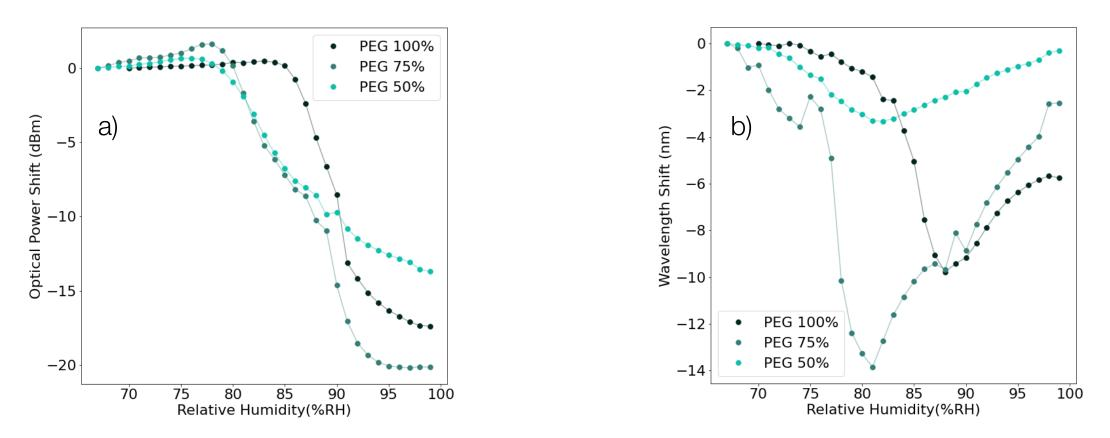
2021

Characterization and comparison of the relative humidity response of hydromorphic polymers in Long-Period Fiber Grating structures





## Experimental Results – PEG Coatings



Variation of the spectra of the three PEG coated LPFG sensors and their measured response:

(a) Optical Power Shift response; (b) Wavelength Shift Response.







## Conclusions

- The 10% wt/wt PVA sensor displays excellent performance in both wavelength and optical power shift;
- Good agreement with the numerical simulations is seen;
- In the case of Hydrogel and PEG coated LPFGs, the transition from guided to leaky modes makes them less suitable for humidity sensing due to discontinuities in the wavelength shift curve;
- More research is needed in order to understand how to optimize the sensors performance and its working range.





