

Proceedings





1

2

3

4

5

6 7

8

9

10

11

12

13

14

Development of a Bioelectronic Tongue Modified with Gold Nanoparticles for Dairy Analysis ⁺

Clara Pérez-González ^{1,3}, Coral Salvo-Comino ^{2,3}, Cristina García-Cabezón ^{1,3,*}, Fernando Martin-Pedrosa ^{1,3}, María Luz Rodríguez Méndez ^{2,3,*}

- ¹ Material Science Departament, University of Valladolid, Escuela de Ingenierías Industriales Paseo del Cauce, 59, 47011 Valladolid
- ² Inorganic Chemistry Departament, University of Valladolid, Escuela de Ingenierías Industriales Paseo del Cauce, 59, 47011 Valladolid.
- ³ Group UVaSens, University of Valladolid, Escuela de Ingenierías Industriales Paseo del Cauce, 59, 47011 Valladolid
- * Correspondence: crigar@eii.uva.es (C.G.-C.); mluz@eii.uva.es (M.U.R.M.)
- + Presented at CSAC2021: 1st International Electronic Conference on Chemical Sensors and Analytical Chemistry, online, 01-15/07/2021.

Abstract: The objective of this work was to create an all-solid-state potentiometric bioelectronic 15 tongue with an array of polymeric membrane-based sensors, which could be used, in the dairy sec-16 tor. Membranes were modified with gold nanoparticles and enzymes were covalently linked to the 17 sensor's surface to create an array of sensors with greater sensitivity. The responses of the sensors 18 modified with gold nanoparticles and covalently associated enzymes showed higher sensitivities. 19 Moreover, the bioelectronic tongue developed was able to perform the discrimination of milks with 20 different nutritional characteristics applying principal component analysis. In addition, the results 21 obtained showed that applying partial least squares analysis the system developed could be used 22 as a prediction system for different chemical parameters (such as acidity, proteins, lactose, etc.) 23

Keywords: Electronic tongue; Biosensor; Potentiometric; Dairy industry; Nanoparticles

24 25

26

1. Introduction

Published: 1 July 2021

Publisher's Note: MDPI stays neutral with regard to jurisdictional claims in published maps and institutional affiliations.



Copyright: © 2021 by the authors. Submitted for possible open access publication under the terms and conditions of the Creative Commons Attribution (CC BY) license (http://creativecommons.org/licenses /by/4.0/). The concept of electronic tongues has developed rapidly during recent years due to their large potential. E-tongues are based on sensor arrays with low selectivity and high cross-selectivity between multiple sensors [1]. Compared to other analytical methods, this type of device allows the acquisition of chemical information from different matrixes by applying suitable multivariate statistical qualitative or quantitative data processing techniques, targeting to overcome drawbacks such as the requirement of pretreatment of samples, noise issues and colinearity between variables [2].

E-tongues can implement a range of transduction principles, being electrochemical 34 sensors (potentiometric, amperometric, voltammetric, or impedimetric sensors) the most 35 common sensors applied in the development of e-tongues. Potentiometric sensors are 36 based on the measurement of the differences in the interface potential created across a 37 selective membrane. The interaction between the electrode and the solution determines 38 this potential, which is related to the physicochemical properties of the solutions under 39 inquiry [3].

41

42

The objective of this work was to design an all-solid-state potentiometric bioelectronic tongue (bio-ET) dedicated to the dairy sector, using an array of biosensors based on polymeric membranes operating in parallel. The membranes were modified with gold nanoparticles (AuNPs) to create an array of sensors with greater sensitivity [4]. Moreover, to further improve the sensor's selectivity, enzymes including galactose oxidase, urease, and lactate dehydrogenase were covalently attached to the PVC surface. The bio-ET has beeb apllied to the analysisi of milk samples with different nutricional content. 7

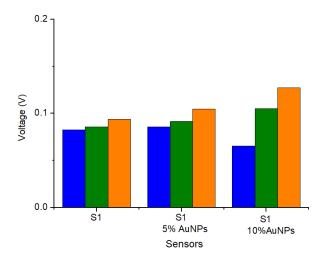
2. Materials and Methods

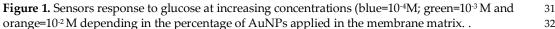
The electronic tongue was constructed by combining sensors based on polymeric matrixes that differ in its composition. Polymeric membranes were made of PVC [poly(vinyl chloride)] mixed with an additive (oleyl alcohol), a plasticizer [(bis(1-butylpentyl)adipate, tris(2ethylhexyl)phosphate or 2-nitrophenyl-octylether] and gold nanoparticles creating an array of 27 sensors. Each of the polymeric mixtures were applied on solid conducting silver-epoxy supports. The bio-ET was composed of the sensor array, an Ag/AgCl reference electrode, and a data collecting multiplexer.

The effect of gold nanoparticles and the bioelectronic tongue performance was tested by analysing six standard solutions at concentrations ranging from 1×10^{-3} and 1×10^{-1} mol / L. Applying multivariate analysis technique a set of sensors was selected for the construction of a bio-ET that was applied to twelve commercial milk samples. Potentiometric signals obtained from the array of sensors were processes using Principal Component Abalysis (PCA). Using Partial Least Squares (PLS), correlations between the responses of the sensors and chemical parameters were established.

3. Results

The results obtained in this research indicate that sensors with a higher percentage 24 of gold nanoparticles in their composition showed higher sensitivities towards compounds found in milk, and example of the sensor behaivour is showed in Figure 1. This 26 behaivour could de doue to an increase of the sensitivity of the sensors towards inespecif 27 ions on the interface of the polymeric membrane when AuNPs are included in the matrix 28 composition.





Moreover, sensosor that combined gold nanoparticles with enzymes showed a 33 greater ability to differentiate between increasing concentrations of products of interest 34 found in milk such as urea, lactic acid, galactose, etc. With deviations of voltages up to 65 35 mV between different samples. 36

23

8

30

Furthermore, using statistical analysis (PCA), the bioelectronic tongue constructed 1 was able to classify milk with various nutritional features, resulting in four distinct groups 2 that were also sorted according to the fat content of the samples (Figure 2). 3

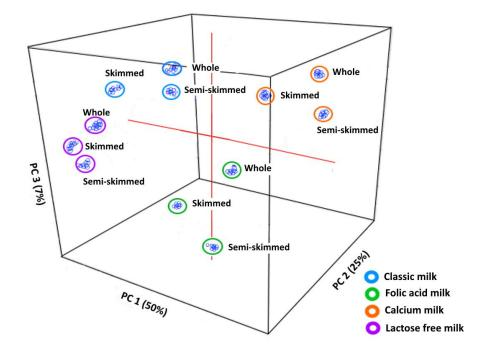


Figure 2. Classification of the milk samples studied according to the score diagram of the principal 4 component analysis. 5

Additionally, the study's findings revealed that using partial least squares analysis 6 (PLS) with regression coefficients above 0.85 for three variables in the physico-chemical 7 parameters studied, the bioelectronic tongue developed could be used as a prediction system to determine parameters, such as density, acidity, lactose or fat content, of future milk 9 samples (Table 1). 10

Table 1. Correlation parameters resulting from the regression of partial least squares analysis(PLS).

Parameters	R ₂ _C	RMSE _C	R2 _P	RMSE _P	Latent variables
Acidez	0.8683	0.2894	0.8483	0.2753	3
Density	0.8729	0.5172	0.8621	0.5736	3
%Proteins	0.8629	0.1027	0.8432	0.1251	3
%Fat	0.8512	0.4723	0.8404	0.4817	3
%Lactose	0.8895	0.0553	0.8813	0.0577	3

4. Conclusions

In this work, a bioelectronic tongue was developed and used to predict chemical 14 characteristics of milks. Sensors with higher concentrations of gold nanoparticles in their 15 composition showed greater sensitivity towards compounds of interest in milk (such as 16 lactic acid, galactose and urea). The system using nine potentiometric sensors could be 17 successfully used to discriminate between milks applying PCA based on their nutritional 18 content. The bio-ET was successfully used to predict the acidity, density, %proteins, %lac-19 tose and %fat, with low errors and high correlation coefficients for three factors. This de-20 vice could be adapted for its implantation in dairy industry. 21

13

11

12

		1 2 3	
	Conflicts of Interest: The authors declare no conflict of interest.	4	
Ref	rences	5	
1.	1. Ródriguez-Mendez, M.L., De Saja, J.A., González-Antón, R. Electronic Noses and Tongues in Wine Industry. <i>Frontiers in bioen gineering and biotechnology</i> , 2016, 4, 81.		
2.	 Wasilewski, Tomasz, Wojciech Kamysz, and Jacek Gębicki. 2020. Bioelectronic Tongue: Current Status And Perspectives. Bio sensors And Bioelectronics 150: 111923. 		
3.	 Bakker, Eric, and Ernö Pretsch. 2005. Potentiometric Sensors For Trace-Level Analysis. Trac Trends In Analytical Chemistry 24 (3 199-207. 		
4.		12 13	