

VOLTAMMETRIC DETECTION OF MERCURY IONS AT POLY(AZULENE-EDTA) LIKE SCREEN PRINTED MODIFIED ELECTRODES

<u>George-Octavian BUICA1</u>^{*}, Georgiana- Luiza Tatu (Arnold)¹, Eleonora- Mihaela Ungureanu¹, Gabriela Geanina VASILE²

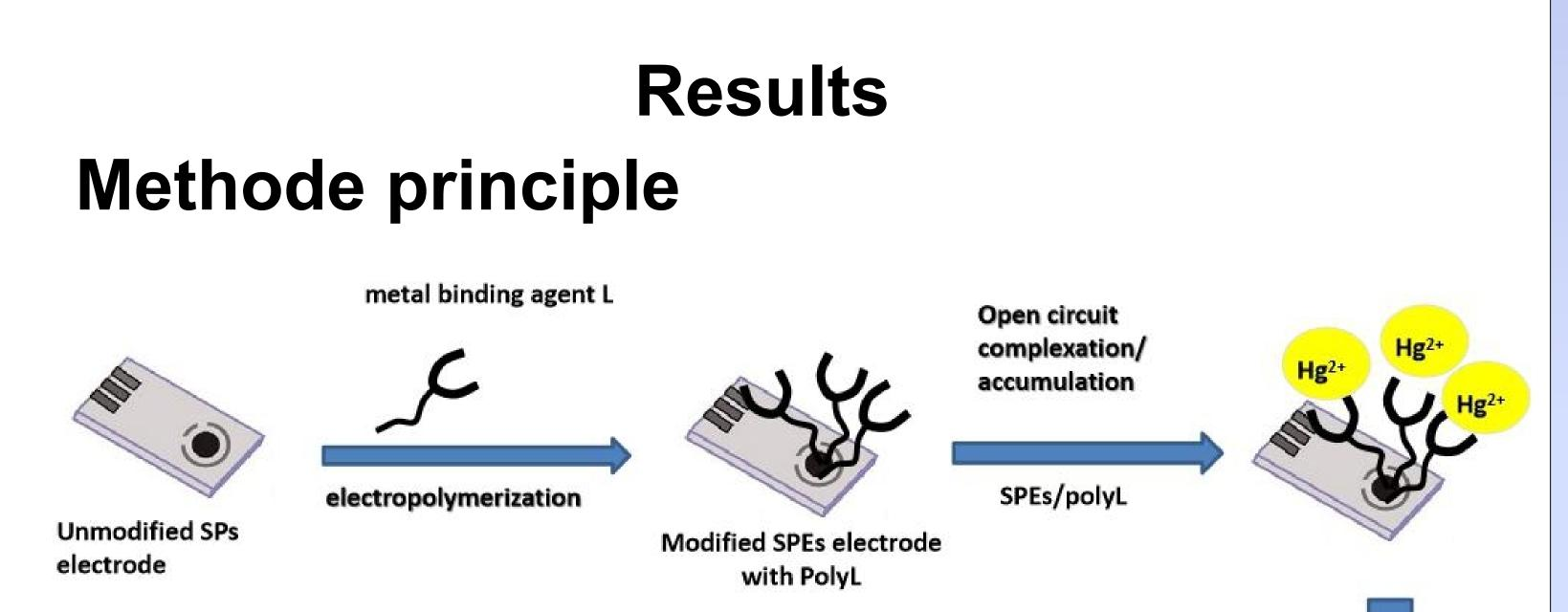
¹University "Politehnica" of Bucharest, Gheorghe Polizu 1-7, 011061, Sector1, Bucharest, Romania, ² National Research and Development Institute for Industrial Ecology ECOIND Bucharest, 71-73 Drumul Podul Dambovitei Street, Bucharest, 060652, Romania

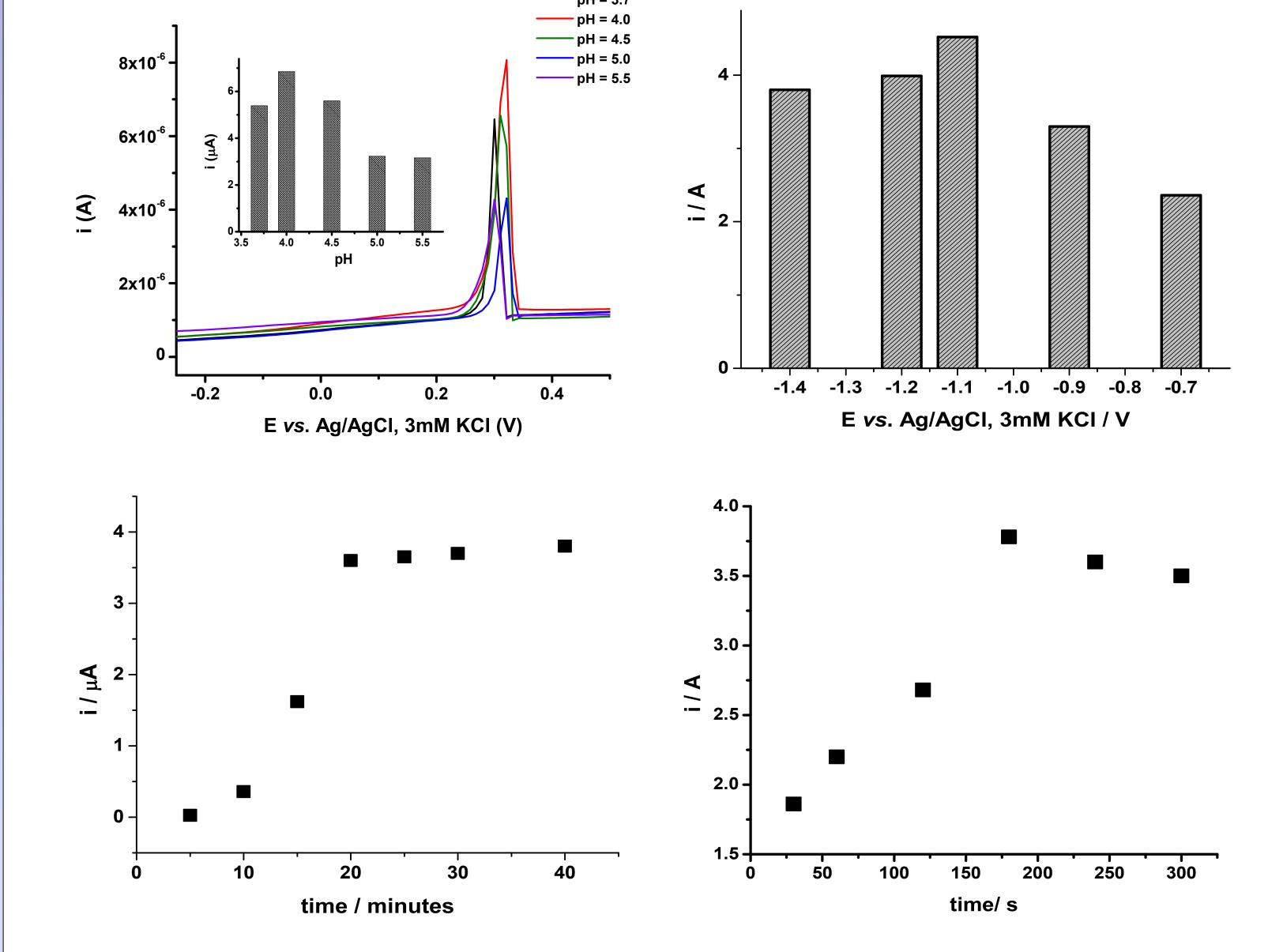
*buica_george@yahoo.com

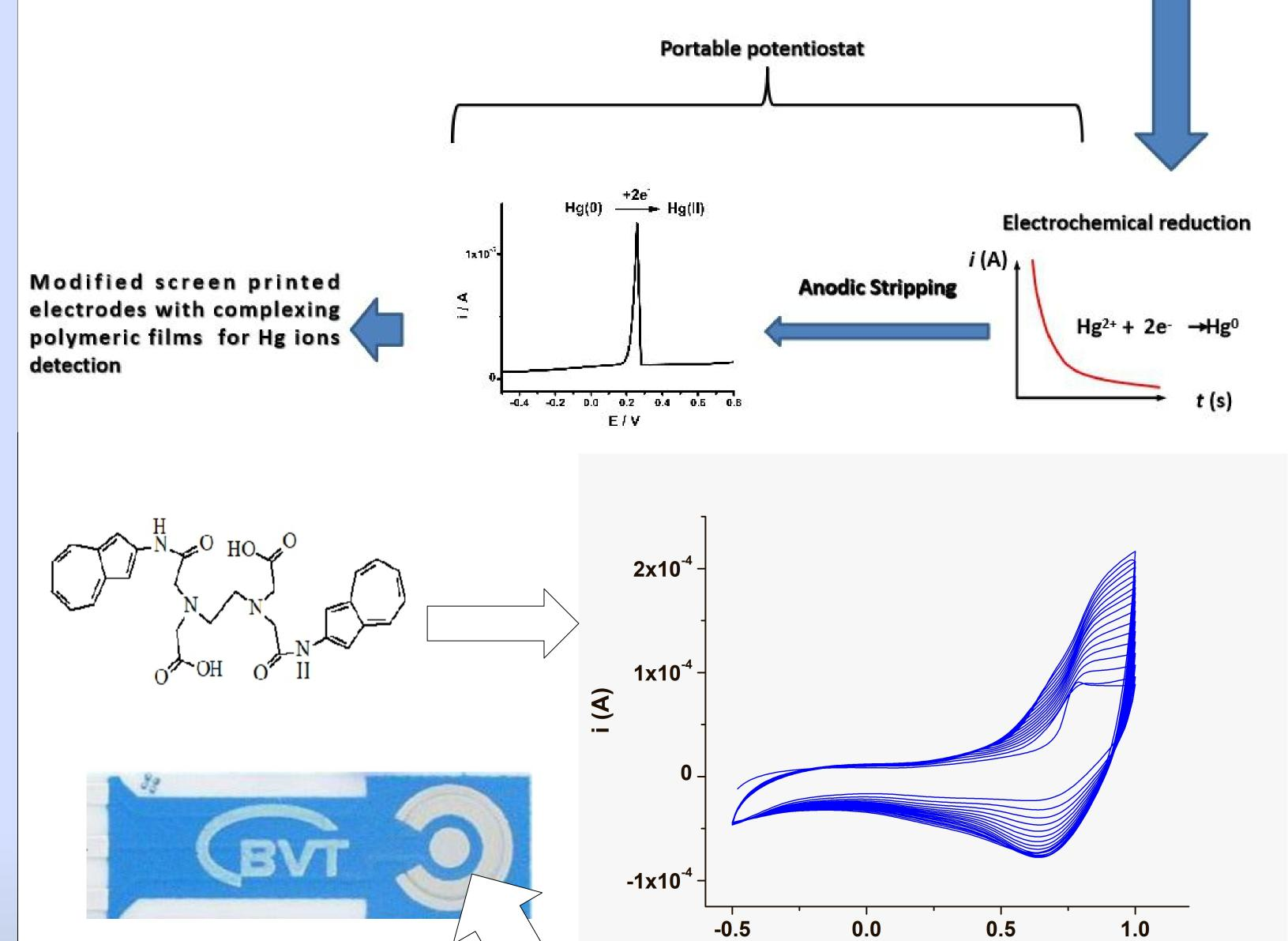
Abstract

The use of modified electrodes for trace metals analysis from soft water samples represent a modern approach, which can provide accurate, fast results with high accuracy and sensitivity. Therefore, many applications were developed for different toxic metals, such as As, Cd, Cu, Hg, Ni, Pb. The classic analytical methods (ICP-MS, AAS with graphite furnace, ICP-EOS with ultrasonic nebulizer) require a longer analysis time (pretreatment of the sample and analysis). In addition, the costs involved are higher than electrochemical analysis as result of expensive equipment, costs associated with method validation process, qualified staff. Thus, here we present the development of the previously obtained modified electrodes based on poly(2,2'-(ethane-1,2-diylbis((2-(azulen-2-ylamino)-2-oxoethyl)azanediyl))diacetic acid, (polyL) to laboratory-scale studies and physically validate the analytical predictions by developing an assembly system made of screen printed modified electrodes (SPEs) with polyL selective complexing polymeric films coupled with a low-cost, small, portable, stand-alone, hand-held, single-technique, potentiostat to analyze the Hg(II) ions content from environmental water samples. The purpose these modified electrodes is to provide real-time reliable information about the chemical composition of its surrounding environment.

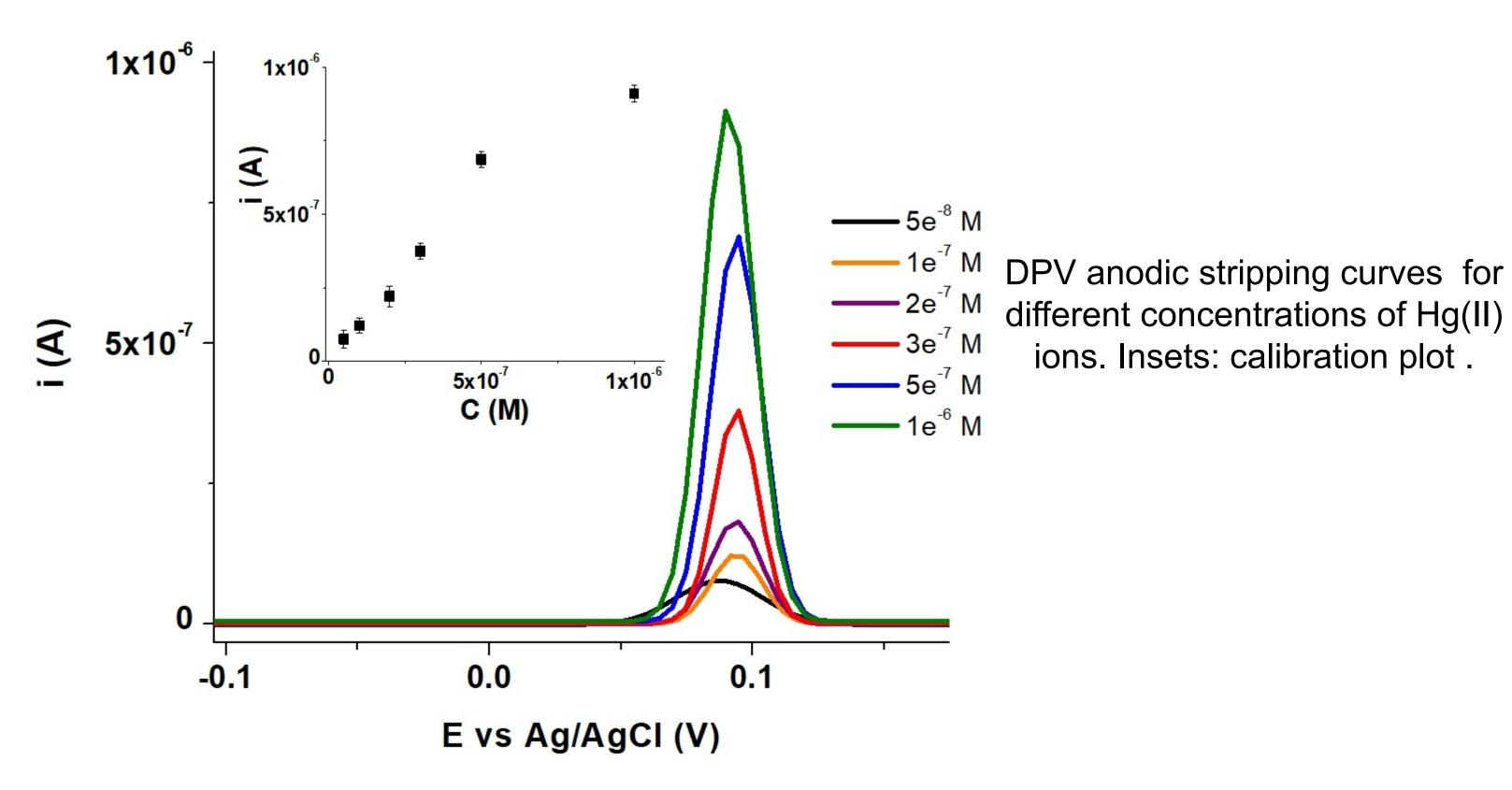
Complexation parameters optimisation







Influence of various parameters on Hg(II) complexation process: pH, deposition potential, accumulation time and metal ions reduction time




Acknowledgements

The authors gratefully acknowledge the financial support of the Romanian National Authority for Scientific Research, UEFISCDI, under grant PN-III-P2-2.1-PED-2019-0730, contract no. 293PED/2020.

References

1.G.-O. Buica, I.-G. Lazar, L. Birzan, C. Lete, M. Prodana, M. Enachescu, V. Tecuceanu, A.B. Stoian, E.-M. Ungureanu, Azulene-ethylenediaminetetraacetic acid: A versatile molecule for colorimetric and electrochemical sensors for metal ions, ElectrochimicaActa 263 (2018) 382-390.
2.G.-O. Buica, A.A. Ivanov, I.-G. Lazar, G.-L. Tatu (Arnold), C. Omocea, L. Birzan, E.-M. Ungureanu, Colorimetric and voltammetric sensing of mercury ions using 2,2'-(ethane-1,2-diylbis((2-(azulen-2-ylamino)-2-oxoethyl)azanediyl)) diacetic acid, J.Electroanal.Chem., 849 (2019) 113351.



CSAC 2021 The 1st International Electronic Conference on Chemical Sensors and Analytical Chemistry 01–15 JULY 2021 | ONLINE