





Synthesis of 4'-alkoxy-4-(ω-cinnamoylalkoxy)azobenzenes and Their Photoswitchable Behavior ⁺

Abdullah Al-Hemyari, Muna Bufaroosha and Thies Thiemann *

Department of Chemistry, College of Science, United Arab Emirates University, Al Ain 15551, United Arab Emirates

- * Correspondence: thies@uaeu.ac.ae or thiesthiemann@yahoo.de
- + Presented at the 25th International Electronic Conference on Synthetic Organic Chemistry, 15–30 November 2021; Available online: https://ecsoc-25.sciforum.net/.

Abstract: In search of new thermotropic, photoswitchable materials, a number of 4'-alkoxy-4-(ω -cinnamoylalkoxy)azobenzenes were prepared. The synthetic procedure included *O*-alkylation of 4-nitrophenol, followed by reduction of the nitro group (H₂, Pd/C), diazotization of the aniline and subsequent reaction with ω -hydroxyalkoxybenzenes, followed by a modified Appel-type esterification (BrCCl₃, PPh₃). The photochemical behavior of the substances was investigated.

Keywords: photoswitchable materials; 4'-alkoxy-4-(ω -cinnamoylalkoxy)azobenzene; modified Appel-type esterification

1. Introduction

Photoswitchable molecules are able to isomerize between at least two metastable forms when photoirradiated [1]. These types of molecules have found interest in different areas in physics, chemistry and biology [2–5]. Photoswitchable molecules have a wide range of applications, which include their use in photo-electric cells. They are also utilized in the generation of three-dimensional animations and images and in screen displays, in conjunction with liquid crystals [6]. Photoswitching molecules can be used as dopants in liquid crystalline hosts. Alternatively, photoswitching compounds can be liquid crystalline themselves, where often the photoswitching unit is an azobenzene. Thus, azobenzene derivatives have been utilized in photoresponsive functional devices in smart polymers [7], in molecular switches [8], in data storage systems [9] and as molecular "machines" in supramolecular organic chemistry [10–12]. In this regard, 4'-alkoxy-4-(ω -cinnamoylalkoxy)azobenzenes of type **1** were prepared as potentially photoswitchable compounds with the azo- and cinnamoyl functions as two photoreactive groups [13].

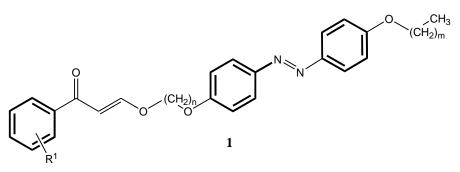


Figure 1. 4'-alkoxy-4-(ω-cinnamoylalkoxy)azobenzene (1).

Citation: Al-Hemyari, A.; Bufaroosha, M.; Thiemann, T. Synthesis of 4'-alkoxy-4-(ω-cinnamoylalkoxy)azobenzenes and Their Photoswitchable Behavior. **2021**, *3*, x. https://doi.org/10.3390/xxxxx

Academic Editor(s): Julio A. Seijas

Published: 15 November 2021

Publisher's Note: MDPI stays neutral with regard to jurisdictional claims in published maps and institutional affiliations.



Copyright: © 2021 by the authors. Submitted for possible open access publication under the terms and conditions of the Creative Commons Attribution (CC BY) license (https://creativecommons.org/licenses/by/4.0/).

2. Experimental Part

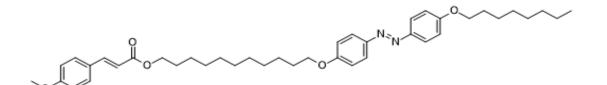
General. The compounds were synthesized, purified (using crystallization or column chromatography), and characterized by ¹H NMR, ¹³C NMR, DEPT and/or INEPT techniques, LC-MS-MS, and IR spectroscopy. Selected compounds were analyzed by UV-VIS spectroscopy, and submitted to DSC thermal analysis and X-ray single crystal structural determination. Selected azo cinnamates were photoirradiated in an attempt to photoisomerize the molecules. The progress of the photoreactions was followed by either UV-VIS or ¹H NMR spectroscopy.

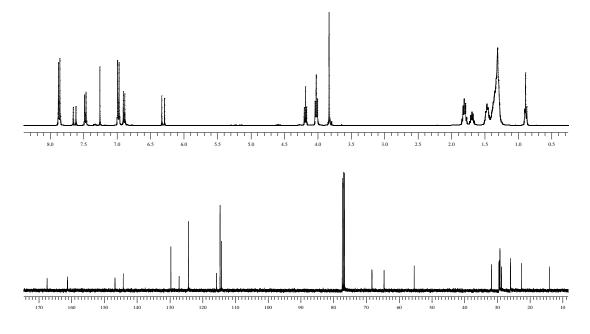
Column chromatography was carried out on commercial 60 Å silica gel (230–400 mesh, Merck grade 9385, Sigma Aldrich) and on recycled silica gel. Analytical thin layer chromatography (TLC) was carried out on TLC Alu foils from Fluka (with fluorescent indicator at λ = 254 nm). ¹H NMR (at 400 MHz) and ¹³C NMR (at 100.5 MHz) spectra were taken on a Varian 400 MHz spectrometer. Infrared spectra were taken on a Thermo Nicolet Nexus 670 FT-IR spectrometer (solid samples as KBr pellets). UV-VIS spectroscopy was performed on a UV-1800 (Shimadzu) spectrophotometer. For photoirradiation experiments, a Luzchem LZC 4V photoreactor was used with either 13 USHIO G8T5 lamps (7.2 W low pressure mercury arc lamps with a radiation peak at λ = 253.7 nm) or with 14 Hitachi FL8BL-B (0.75 W, UV irradiance 8.0 (µ/cm)², with a radiation peak at λ = 352 nm). CH₂Cl₂ [Sigma Aldrich, purris. p.a., ≥99.9% (GC)] and benzene were taken as solvents in the photoirradiation experiments. Mass spectrometry on the synthesized compounds were performed using a LC-MS-MS 8060 (Shimadzu, with Dr. Iltaf Khan).

Synthesis of (E)-11-(4-((E)-(4-(Octyloxy)phenyl)diazenyl)phenoxy)undecyl 3-(4-methoxyphenyl)-acrylate (1a) by Modified Appel Reaction:

To a solution of triphenylphosphine (PPh₃, 970 mg, 3.70 mmol) in dry CH₂Cl₂ (15 mL) was added dropwise bromotrichloromethane (BrCCl₃, 720 mg, 3.63 mmol), and the resulting solution was stirred at rt for 25 min, during which it turned yellow-brown. Thereafter, 3-(4-methoxyphenyl)acrylic acid (**9a**, 530 mg, 3.00 mmol) was added, and the mixture was stirred at reflux temperature for 30 min. Then, **8a** (600 mg, 1.21 mmol) was added, and the mixture was stirred at reflux for an additional 14h. The cooled solution was submitted directly to column chromatography on silica gel (CH₂Cl₂) to give **1a** (625 mg, 78.(5)%) as a yellow solid.

δ_H (400 MHz, CDCl3): 0.88 (3H, t, CH₃, ³*J* = 6.8 Hz), 1.24-1.84 (24H, m, CH₂), 3.83 (3H, s, OCH₃), 4.02 (4H, t, OCH₂, ³*J* = 6.7 Hz), 4.18 (2H, t, OCH₂, ³*J* = 6.5 Hz), 6.31 (1H, d, CH, ³*J* = 16.0 Hz), 6.89 (2H, d, CH, ³*J* = 8.0 Hz), 6.98 (4H, d, CH, ³*J* = 8.0 Hz), 7.47 (2H, d, CH, ³*J* = 8.0 Hz), 7.63 (1H, d, CH, ³*J* = 16.0 Hz), 7.86 (4H, d, CH, ³*J* = 8.0 Hz); **δ**_C (100.5 MHz, CDCl₃): 14.1 (CH₃), 22.6 (CH₂), 25.9 (CH₂), 26.0 (CH₂), 28.7 (CH₂), 29.2 (CH₂), 29.2 (CH₂), 29.2 (CH₂), 29.2 (CH₂), 29.3 (CH₂), 29.4 (CH₂), 29.5 (CH₂), 31.8 (CH₂), 55.3 (OCH₂), 68.2 (OCH₂), 68.3 (OCH₂), 114.2 (CH), 114.6 (CH), 115.7 (CH), 124.3 (CH), 127.1 (CH), 129.6 (CH), 144.2 (CH), 146.7 (CH), 161.1 (CH), 161.2 (CH), 167.4 (C=O); *v* IR (KBr, cm⁻¹): 3429, 2029, 2851, 1702, 1632, 1602, 1580, 1514, 1496, 1473, 1289, 1243, 117, 1027, 842. Mass found: 657.





3. Results and Discussion

3.1. Synthesis of the Target Compounds

The syntheses of the target compounds 1 started with commercially available 4-nitrophenol (2), which was subjected to a Williamson ether synthesis with various commercially available ω -bromoalkan-1-ols (3). With the relatively acidic phenol system, K₂CO₃ can be used as a base. Some of the products 4 were gained by simple extraction, some of the products needed to be purified by column chromatography on silica gel. Next, the nitro group in 4 needed to be reduced. There are various ways to reduce nitrobenzenes to anilines such as with low valent metals, zinc and tin, in acidic medium [14]. Also, a reduction with samarium is possible [15]. Efficient, however, is the hydrogenation of nitrobenzenes over metal catalysts as little solid wastes are created as side products. Typical metal catalysts for this reaction are Raney Nickel [16], finely divided nickel on solid [17], also in form of Urushibara nickel, as well as platinum oxide PtO₂. Also, palladium on carbon can be used as hydrogenation catalyst. The hydrogenation of compounds 4 over 10w% Pd/C in THF using externally supplied hydrogen was successful and anilines 5 were produced almost quantitatively. No extensive purification of the products was necessary. Because of safety concerns, later NaBH₄-acetic acid was used as an internal hydrogen source [18]. These reactions, however, were very slow to complete at the reaction scale used. Next, the obtained anilines 5 were subjected to a diazotization (NaNO₂, HCl) in the presence of phenol (6) to give diazobenzenes 7. The reaction was not easy to perform and reaction yields varied. The diazobenzenes 7 were alkylated at the phenol OH using K₂CO₃ as base. The base is not strong enough to also deprotonate the alcohol function in 7, so that the alkylation proceeds at the phenolic OH, only, giving products 8, although the reaction temperature needed was quite high (120 °C). For the preparation of azo-cinnamates 1, the final step is an esterification reaction. For this, we decided to generate cinnamoyl halides in situ, via Appel reaction, utilizing the system BrCCl₃, PPh₃, Et₃N) [19], which were then reacted with 8 (Scheme 1).

3.2. Photoirradiation of the 4'-alkoxy-4-(ω -cinnamoylalkoxy)azobenzenes

In the UV spectrum, the 4'-alkoxy-4-(ω -cinnamoylalkoxy)azobenzenes **1**, prepared above, show well separated absorption maxima, with the absorption of the azobenzene unit at λ = 360 nm and a variable absorption of cinnamate moiety of λ = 259–325 nm, depending on the substitution pattern of the cinnamate. The main idea was to trigger only the azo group in the synthesized azo-cinnamates **1**, while leaving the *trans*-double bond of the cinnamate unit untouched by irradiating the molecules at $\lambda = 350$ nm, close to the absorption maximum of the azo benzene moiety at $\lambda = 360$ nm. The photoisomerization experiments were carried out with the same sample concentrations for all compounds (1.0*10⁻⁵ mol/L). The experiments were followed using UV spectroscopy and ¹H NMR spectroscopy. The results proved that the photoisomerization time depends on the terminal substitution and different carbon chains linked between the moieties of the molecules, although all molecules reached a photostationary phase by 35 sec of photoirradiation. For all compounds, with increasing the radiation time, the absorption peak around $\lambda = 360$ nm started to decrease (*trans*-form) while the peak around $\lambda = 450$ nm increased (*cis*-form). After the photoirradiation was stopped, a slow, thermally driven cis-trans isomerization took place, the speed of which again depended on the terminal substitution pattern and carbon chain lengths within the molecules. Here, for some molecules the thermal *cis*-*trans* conversion was not totally complete even after 25 h, where all experiments were carried out at room temperature.

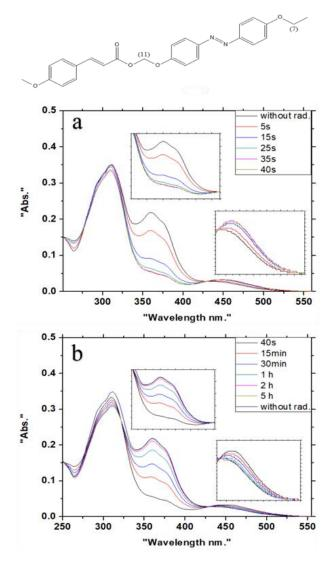


Figure 2. UV spectra of **1b**: (a) during irradiation at $\lambda = 350$ nm (photochemical *trans-cis* isomerization of the azobenzene moiety), (b) thermal cis-trans isomerization of the azobenzene moiety.

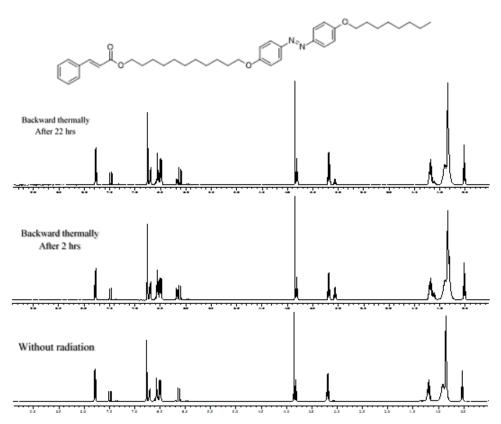


Figure 3. Monitoring by ¹H NMR spectroscopy the thermal *cis-trans* isomerization of a mixture of *cis-/trans-***1c** after photoirradiation of *trans-***1c**. The azobenzene unit isomerizes, while the cinnamate moiety remains *trans-*configurated during the initial photoisomerization process.

4. Conclusions

A number of 4'-alkoxy-4-(ω -cinnamoylalkoxy)azobenzenes were prepared. It was found that the azobenzene unit and the cinnamate moiety in these molecules absorb at different wavelengths and can be addressed selectively by photoirradiation. The azo-unit was *trans/cis* isomerized photochemically, while the cinnamate moiety remained *trans*configurated. After the irradiation was halted, the compounds cis/trans isomerized thermally. The time the molecules reached photochemical equilibrium depended on the terminal substitution pattern and carbon chain lengths within the molecules. Some of the compounds have been found to exhibit narrow mesophases so that their thermotropic behavior needs to be studied in greater detail. It is expected that the molecules can also be used as switchable dopants in liquid crystalline hosts.

References

- Beharry, A.A.; Sadovski, O.; Woolley, G.A. Azobenzene photoswitching without ultraviolet light. J. Am. Chem. Soc. 2011, 133, 19684–19687. https://doi.org/10.1021/ja209239m.
- Heckel, A.; Mayer, G. Light-responsive nucleic acids for the spatiotemporal control of biological processes. In *The Chemical Biology of Nucleic Acids*; John Wiley & Sons, Ltd: 2010; pp. 279–306, https://doi.org/10.1002/9780470664001.ch13.
- 3. Russew, M.-M.; Hecht, S. Photoswitches: From molecules to materials. *Adv. Mat.* 2010, 22, 3348–3360. https://doi.org/10.1002/adma.200904102.
- 4. Szobota, S.; Isacoff, E.Y. Optical control of neuronal activity. *Ann. Rev. Biophys.* 2010, 39, 329–348. https://doi.org/10.1146/annurev.biophys.093008.131400.
- 5. Wyart, C.; Bene, F.D.; Warp, E.; Scott, E.K.; Trauner, D.; Baier, H.; Isacoff, E.Y. Optogenetic dissection of a behavioural module in the vertebrate spinal cord. *Nature* **2009**, *461*, 407–410. https://doi.org/10.1038/nature08323.
- 6. Stranius, K.; Börjesson, K. Determining the photoisomerization quantum yield of photoswitchable molecules in solution and in the solid state. *Sci. Rep.* **2017**, *7*, 41145. http://dx.doi.org.ezproxy.uaeu.ac.ae/10.1038/srep41145.
- 7. Kawai, T.; Nakashima, Y.; Irie, M. A novel photoresponsive π-conjugated polymer based on diarylethene and its photoswitching effect in electrical conductivity. *Adv. Mat.* **2005**, 17, 309–314. https://doi.org/10.1002/adma.200400191.

- 8. Yasuda, S.; Nakamura, T.; Matsumoto, M.; Shigekawa, H. Phase switching of a single isomeric molecule and associated characteristic rectification. *J. Am. Chem. Soc.* **2003**, *125*, 16430–16433. https://doi.org/10.1021/ja0382330.
- Yager, K.G.; Barrett, C.J. Novel photo-switching using azobenzene functional materials. J. Photochem. Photobiol. A 2006, 182, 250– 261. https://doi.org/10.1016/j.jphotochem.2006.04.021.
- 10. Beharry, A.A.; Woolley, G.A. Azobenzene photoswitches for biomolecules. *Chem. Soc. Rev.* 2011, 40, 4422–4437. https://doi.org/10.1039/C1CS15023E.
- 11. Broichhagen, J.; Trauner, D. The in vivo chemistry of photoswitched tethered ligands. *Curr. Opin. Chem. Biol.* 2014, 21, 121–127. https://doi.org/10.1016/j.cbpa.2014.07.008.
- 12. Goulet-Hanssens, A.; Barrett, C.J. Photo-control of biological systems with azobenzene polymers. J. Polym. Sci. Part A Polym. Chem. 2013, 51, 3058–3070. https://doi.org/10.1002/pola.26735.
- 13. part of Al-Hemyari, A. Preparation and Characterization of Novel Azocinnamates and Steroidal azo Ethers. MSc Thesis, United Arab Emirates University, 2019.
- 14. Faul, M.M.; Thiel, O.R. Tin(II) Chloride. In Encyclopedia of Reagents for Organic Synthesis. *e-EROS* 2005. https://doi.org/10.1002/047084289X.rt112.pub2.
- 15. Basu, M.K.; Becker, F.F.; Banik, B.K. Ultrasound-promoted highly efficient reduction of aromatic nitro compounds to the aromatic amines by samarium/ammonium chloride. *Tetrahedron Lett.* **2000**, *41*, 5603–5606. https://doi.org/10.1016/S0040-4039(00)00917-5.
- 16. Allen, C.F.H.; VanAllan, J. 2-Amino-p-cymene: Carvacrylamine. Org. Synth. 1942, 22, 9. https://doi.org/10.1002/0471264180.os022.03.
- Mazaheri, O.; Kalbasi, R.J. Preparation and characterization of Ni/mZSM-5 zeolite with a hierarchical pore structure by using KIT-6 as silica template: An efficient bi-functional catalyst for the reduction of nitro aromatic compounds. *RSC Adv.* 2015, *5*, 34398–34414. https://doi.org/10.1039/C5RA02349A.
- Soom, N.; Thiemann, T. Hydrogenation of alkenes with NaBH₄, CH₃CO₂H, Pd/C in the presence of O- and N-benzyl functions. *Int. J. Org. Chem.* 2016, 6, 1–11. https://doi.org/10.4236/ijoc.2016.61001.
- Al-Azani, M.; al-Sulaibi, M.; al Soom, N.; Al Jasem, Y.; Bugenhagen, B.; Al Hindawi, B.; Thiemann, T. The use of BrCCl₃-PPh₃ in Appel type transformations to esters, *O*-acyloximes, amides, and acid anhydrides. *C.R. Chimie* 2016, 19, 921–932. https://doi.org/10.1016/j.crci.2016.04.004.