

# MINISTERUL CERCETĂRII, INOVĂRII ȘI DIGITALIZĂRII



# Synthesis and functionalization of mesoporous silica. Application on N-(phosphonomethyl)glycine removal from water



National Research and Development Institute for Cryogenic and Isotopic Technologies - ICSI Ramnicu Valcea

## Violeta Niculescu, Amalia Soare, Irina Petreanu

National Research and Development Institute for Cryogenics and Isotopic Technologies - ICSI Rm.Valcea 4<sup>th</sup> Uzinei Street, 240050, Ramnicu Valcea, Romania; E-mail: violeta.niculescu@icsi.ro

### **INTRODUCTION**

N-(phosphonomethyl)glycine (glyphosate) represents a broad-spectrum systemic herbicide and crop desiccant. The ecological risks include potential risk to terrestrial and aquatic plants and birds, and low toxicity to honeybees. Human exposure to groundwater, surface water, food contamination and bioaccumulation has been associated with negative reproductive outcomes. Toxicological effects include acute poisoning, chronic / subchronic toxicity, genotoxicity, carcinogenicity and nephrotoxicity. The latest data published by the United States Environmental Protection Agency (EPA) set a maximum limit for glyphosate in drinking water of 0.7 mg/L. The toxicity of glyphosate is aggravated by the ability to form complexes with heavy metals. Consumption of pesticides, including glyphosate, is estimated at two million tonnes per year, of which 48% in Europe. A recent study showed a possible link between glyphosate exposure and kidney abnormalities in newborns, infants and young children.

Silica nanoparticles typically create a positive surface charge through the anionic attraction of molecules, which tend to undergo self-aggregation during the adsorption process. The hydrophobic nature of silica limits its ability to attract ions; therefore covalent bond functionalization is used to improve surface affinity.

The objectives of the present study were: (1) synthesis of mesoporous silica nanoparticles with subsequent functionalization and characterization by scanning electron microscopy (SEM), Fourier transform infrared spectroscopy (FTIR), determination of specific surface and pore size; (2) adsorption experiments to determine the removal capacity of the glyphosate herbicide; (3) investigation of the adsorption mechanism by isothermal and kinetic study.

### **SYNTHESIS**

SBA-3 mesoporous silica was prepared using cetyltrimethylammonium bromide and tetraethyl orthosilicate as the template and source of Si, respectively. An aqueous solution of HCl (37%) was added to control the pH of the system reaction. Thus, cetyltrimethylammonium bromide and HCl (37%) were dissolved in ultrapure water. TEOS was added dropwise to the acidic solution of cetyltrimethylammonium bromide with vigorous stirring at 30 °C. After 2 hours, the white precipitate (precursor SBA-3) was aged at room temperature for 12 hours. The sample was then filtered and dried for 12 hours at 100 °C. SBA-3 was then immersed at reflux in ethanol for 6 hours to extract the surfactant; after that, the precipitate was filtered and washed with ultrapure water. After drying, SBA-3 mesoporous silica was calcined at 550 °C in air for 6 hours.

The support, SBA-3 (1 g), was immersed in anhydrous toluene to which aminopropyltriethoxysilane was added. The obtained mixture was refluxed for 5 h at 120 °C, under stirring, after which it was left only under stirring until the next day. Subsequently, the mixture was centrifuged, washed three times with a minimum amount of ethanol, the alcohol being removed by centrifugation under the same conditions. The resulting white-yellow precipitate was dried in an oven at 80 °C, under vacuum.

#### **ADSOPRTION TESTING**

Two solutions of N-(phosphonomethyl)glycine in water were prepared, one with a concentration of 5.15 g/L (notation C1), the other with 0.515 mg/L glyphosate (notation C2), starting from a commercial product with an initial concentration of 360 mg/L. A product of Roundup Classic Pro type (Monsanto, Bucharest, Romania) containing potassium glyphosate salt-N-(phosphonomethyl) glycine was used. Reactions were monitored by determining total phosphorus concentration using HACH LANGE LCK 349-350 total phosphorus reagent kits (Hach Lange GmbH, Dusseldorf, Germany) and total organic carbon concentration using HACH LANGE LCK 380-381 TOC kits (Hach Lange GmbH, Dusseldorf, Germany); concentration readings were performed using the visible HACH DR 3900 spectrophotometer (HACH, Loveland, CO, U.S.).

## RESULTS AND DISCUSSION

The presence of oxygen, carbon and iron was confirmed by elemental analysis and EDS.

## Table. Elemental analysis and EDS

Sample	C(0/a)	H (%)	O(0/2)	Si (%)	N (%)
Sample	C ( /0)	11 ( /0)	0 (70)	51 (70)	11 (70)
SBA-3	0.40	0.64	50.25	48.71	-
amino-SBA-3	19.88	2.80	36.51	35.01	5.80

SEM image for SBA-3

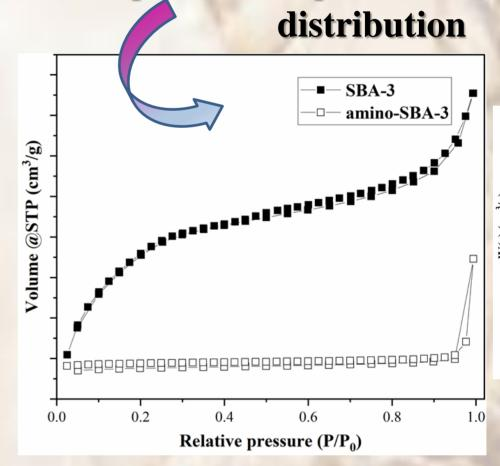
FTIR spectra

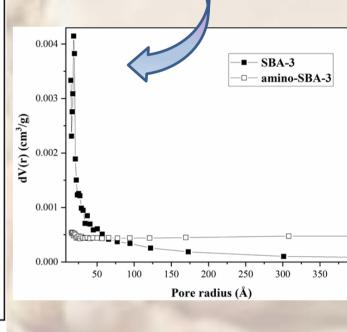
110
100
90
80
80
70
60
SBA-3
SBA-3

40
40
30
4000 3500 3000 2500 2000 1500 1000 500

Wavenumber (cm<sup>-1</sup>)

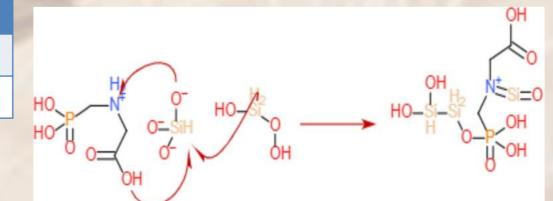
## Adsorption-desorption isotherm and pores



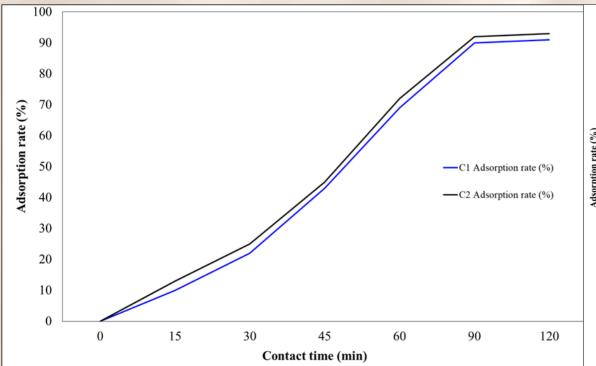




Sample	$S_{BET}$ $(m^2/g)$	d <sub>pBJH</sub> (nm)	$V_{mp}$ $(cm^3/g)$
SBA-3	600	3.8	0.127
amino-SBA-3	14	3.2	0.081



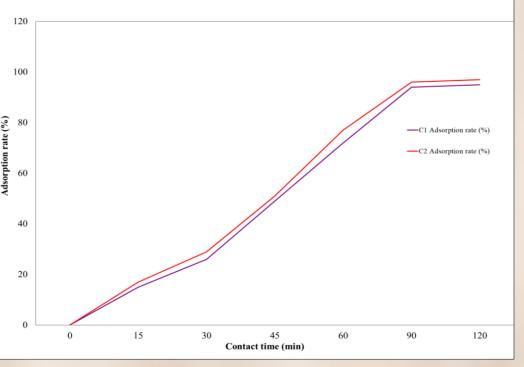
Potential mechanism for the interaction between amino-SBA-3 and glyphosate



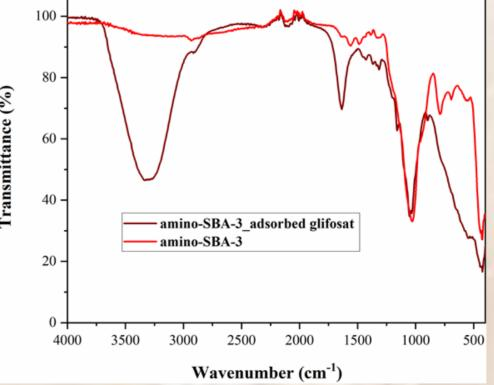
**SEM** image for

amino-SBA-3

Degree of organic phosphate elimination depending on the total phosphorus content



Degree of organic phosphate elimination depending on the total organic carbon content



Amino-SBA-3 FTIR spectrum after N-(phosphonomethyl)glycine adsorption

# ospnonometnyi)giycine adsorption

## **CONCLUSIONS**

Amino-functionalized silica nanoparticles were successfully synthesized by post-synthesis grafting of amino groups. The material was characterized by SEM-EDS, FTIR, adsorption-desorption of N<sub>2</sub>, the results showing the obtaining of a material with ordered structure and high adsorption capacity. This study showed that amino-SBA-3 mesoporos silica can be used as a suitable adsorbent for the removal of phosphates from water. The results showed that mesoporos silica was better suited for N-(phosphonomethyl)glycine adsorption following the Henry isotherm model and that the reaction was spontaneous and feasible. It can be concluded that amino-SBA-3 could be recommended as an adsorbent for the removal of organic phosphates from aqueous solutions. Next, the study will look at the use of other synthesized nanomaterials in reducing the concentration of phosphates in water, as well as testing them in the removal of inorganic phosphates.

## Acknowledgements

The work has been funded by the Romanian Ministry of Research, Innovation and Digitalization, NUCLEU Program, under Project PN 19 11 03 01 "Studies on the obtaining and improvement of the acido-basic properties of the nanoporous catalytic materials for application in wastes valorisation"