

The 8th International Electronic Conference on Medicinal Chemistry (ECMC 2022) 01–30 NOVEMBER 2022 | ONLINE

In the heart of cardio-oncology: the targets and biomarkers of anticancer drugs cardiotoxicity

Chaired by **DR. ALFREDO BERZAL-HERRANZ**; Co-Chaired by **PROF. DR. MARIA EMÍLIA SOUSA**





Vera M Costa^{1,2*}

Associate Laboratory i4HB - Institute for Health and Bioeconomy, Laboratory of Toxicology, Department of Biological Sciences, Faculty of Pharmacy, University of Porto, 4050-313 Porto, Portugal; UCIBIO - Applied Molecular Biosciences Unit, REQUIMTE, Laboratory of Toxicology, Department of Biological Sciences, Faculty of Pharmacy, University of Porto, 4050-313 Porto, Portugal.

* Corresponding author: veramcosta@ff.up.pt

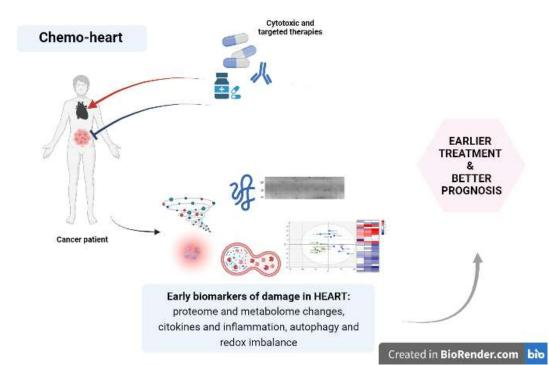


Institute for Health and Bioeconomy





In the heart of cardio-oncology: the targets and biomarkers of anticancer drugs cardiotoxicity



Graphical Abstract

ECMC 2022

Abstract:

The cardiotoxicity of anticancer drugs is the second leading cause of death in cancer patients. Among other adverse effects, left ventricular ejection fraction decrease or heart failure emerge after anticancer treatments comprising old or new targeted therapies. In the last few years, our group has been trying to unveil the cardiac adverse outcome pathways of classic chemotherapeutic agents, mainly focusing on two topoisomerase inhibitors, mitoxantrone and doxorubicin.

Mitoxantrone and doxorubicin both cause cumulative dose cardiotoxicity and were tested in *in vitro* and in pre-clinical models. Results obtained in mice and rats, following a clinical relevant dosing scheme, were mimicked *in vitro* and demonstrated that those drugs change cellular redox homeostasis and promote inflammation, although in different biomarkers. Moreover, autophagy and energetic pathways were affected, the first mainly after mitoxantrone treatments and the latter when doxorubicin was used. Thus, distinct cardiac fingerprints for these two drugs exist.

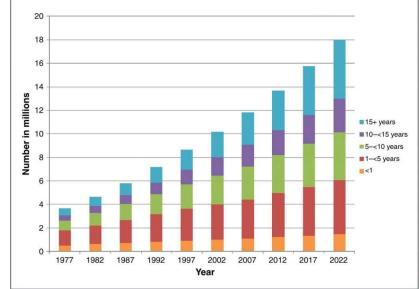
In conclusion, although their clinical cardiac effects are similar in humans, mitoxantrone and doxorubicin have different initiating cardiotoxic events. These were revealed taking into account the use of proper experimental models, clinical relevant concentrations and Omics methods. These data are of the essence to promote drug specific cardioprotective measures in the future, for patients treated with these drugs.

Keywords: Cardio-oncology; cardiotoxicity; doxorubicin; mitoxantrone.

ЕСМС 2022

Introduction

- Cancer is the second leading cause of death worldwide, following cardiovascular diseases.
- Still, and even though cancer incidence is increasing, the rate of survival among most cancers is steadily increasing too.



CANCER TREATMENT IS IN FACT A SUCCESS
 STORY.



Introduction

NEW VISION TOWARDS CANCER

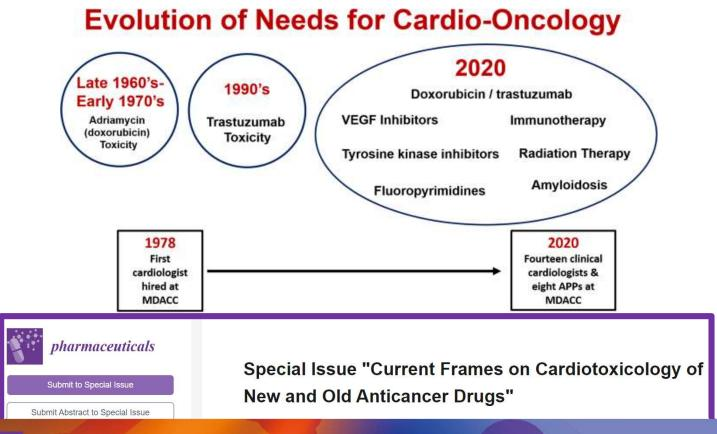


Short term and long term side effects of
canceralopecia,
alopecia,myelosupression,cardiotoxicity,
recurrentneurotoxicity,recurrentcancer,
hepatoxicity and so on...



Introduction

CARDIO-ONCOLOGY

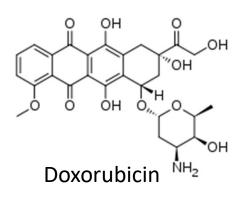


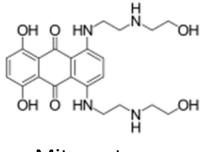


The 8th International Electronic Conference on Medicinal Chemistry 01–30 NOVEMBER 2022 | ONLINE

AIMS

 To unveil the cardiotoxic adverse outcome pathways (AOPs) and the early biomarkers of cardiotoxicity that enable treatment or triage of patients before end stage heart failure, using both *in vitro* and *in vivo* models regarding 2 topoisomerase II inhibitors used in cancer: mitoxantrone and doxorubicin





Mitoxantrone



• Mitoxantrone versus doxorubicin

Pubmed entries (7th September 2022)

((doxorubicin OR adriamycin) AND (heart OR cardiac): 9,013 results

mitoxantrone AND (heart or cardiac): 534 entries

Bothhavesimilarclinicalcardiotoxicityrelatedtototallifelong cumulative dose

BUT ARE THE MECHANISMS SIMILAR?



Oxidative stress and Redox homeostasis

MDPI



Article

^^ 20

6000

4000

2000

n

Catalase levels OD (arbitrary units⁾

Inflammation as a Possible Trigger for Mitoxantrone-Induced Cardiotoxicity: An In Vivo Study in Adult and Infant Mice

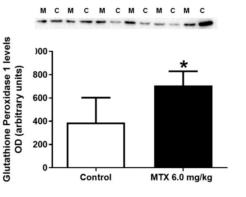
Ana Reis-Mendes 1,*0, José Luís Dores-Sousa 10, Ana Isabel Padrão 20, Margarida Duarte-Araújo 3,40, José Alberto Duarte 2,50, Vítor Seabra 5, Salomé Gonçalves-Monteiro 6,7, Fernando Remião 10, Félix Carvalho 10, Emília Sousa 8,90. Maria Lourdes Bastos 1 and Vera Marisa Costa 1,*0

Infants

С м С

MTX 6.0 mg/kg

С





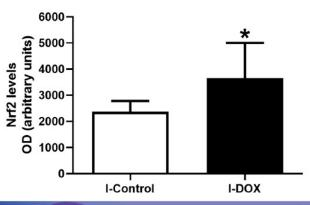
an Open Access Journal by MDP

Role of Inflammation and Redox Status on Doxorubicin-Induced Cardiotoxicity in Infant and Adult CD-1 Male Mice

Ana Reis-Mendes; Ana Isabel Padrão; José Alberto Duarte; Salomé Gonçalves-Monteiro; Margarida Duarte-Araúio: Fernando Remião: Félix Carvalho: Emília Sousa: Maria Lourdes Bastos; Vera Marisa Costa

Biomolecules 2021, Volume 11, Issue 11, 1725



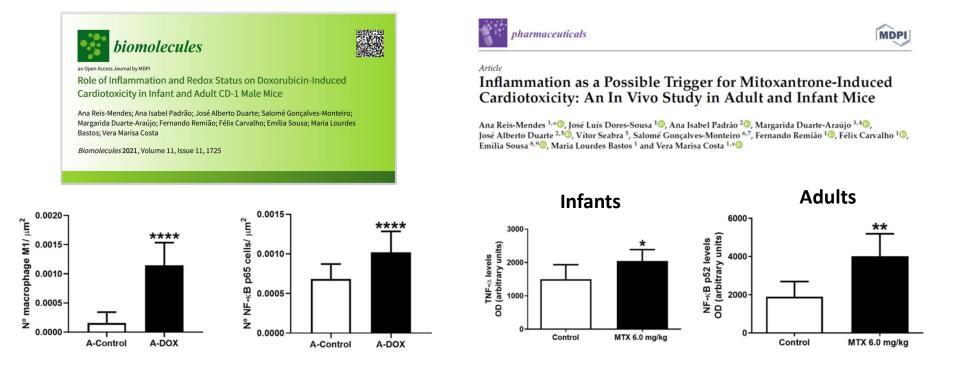




Control

The 8th International Electronic Conference on Medicinal Chemistry 01-30 NOVEMBER 2022 | ONLINE

Inflammation



ЕСМС 2022 The 8th International Electronic Conference on Medicinal Chemistry 01–30 NOVEMBER 2022 | ONLINE

Energetic pathways and mitochondrial homeostasis

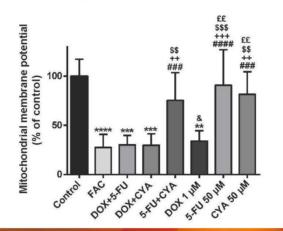
MDPI

H9c2 cells



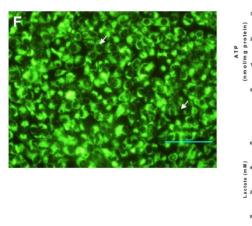
Article Doxorubicin Is Key for the Cardiotoxicity of FAC (5-Fluorouracil + Adriamycin + Cyclophosphamide) Combination in Differentiated H9c2 Cells

Maria Pereira-Oliveira, Ana Reis-Mendes, Félix Carvalho, Fernando Remião, Maria de Lourdes Bastos and Vera Marisa Costa *

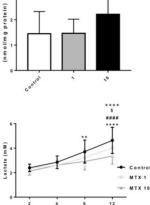


Archives of Toxicology https://doi.org/10.1007/s00204-020-02874-4 ORGAN TOXICITY AND MECHANISMS Mitoxantrone impairs proteasome activity and prompts early energetic and proteomic changes in HL-1 cardiomyocytes at clinically

Vera Marisa Costa¹, João Paulo Capela^{1,2}, Joana R. Sousa³, Rute P. Eleutério³ · Patrícia R. S. Rodrigues³ · José Luís Dores-Sousa^{1,4} · Rui A. Carvalho⁵ · Maria Lourdes Bastos¹ · José Alberto Duarte⁶ · Fernando Remião¹ · M. Gabriela Almeida^{3,7} · Kurt J. Varner⁸ · Félix Carvalho¹




relevant concentrations



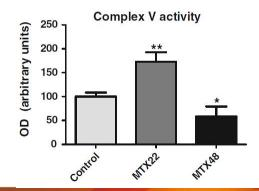


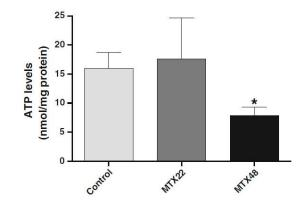
Energetic pathways and mitochondrial homeostasis



Rat with 7.5mg/kg cumulative dose MTX Sacrificed at 2 time-points





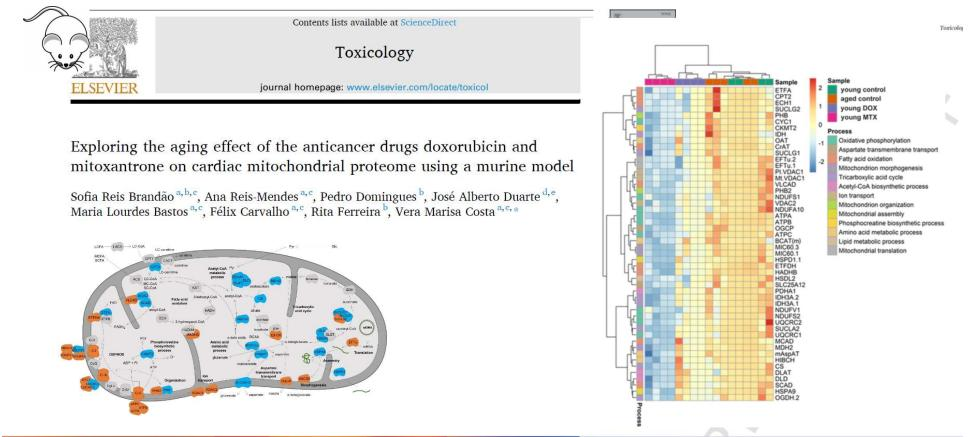


Rossato et al. 2013 Cardiovascular Toxicology

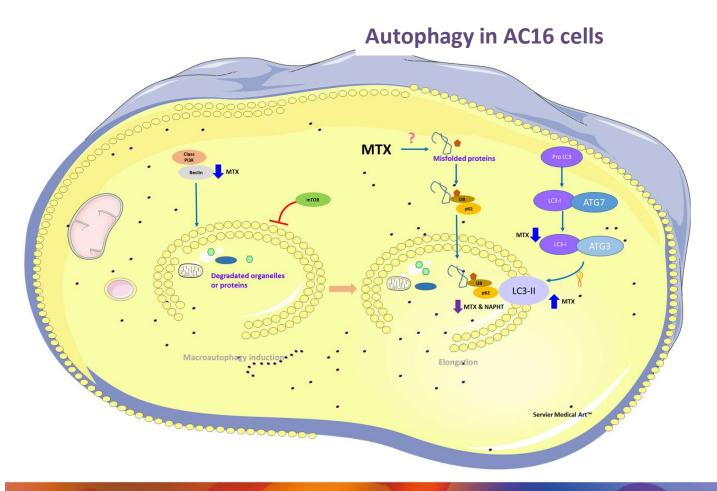
000



Energetic pathways and mitochondrial homeostasis

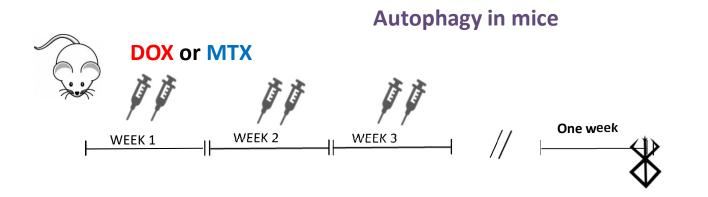


ECMC 2022 The 8th International Electronic Conference on Medicinal Chemistry 01–30 NOVEMBER 2022 | ONLINE



Reis-Mendes *et al*. Archives in Toxicology In press





	DOX	MTX
Beclin 1	=	=
ATG5	-	₽
LC3	₽	•

Brandão et al. in preparation



Protein turnover and modification

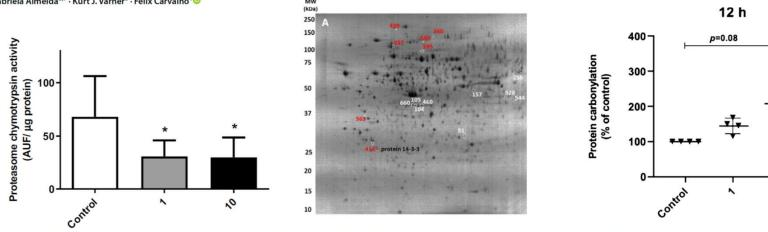
HL-1 cardiomyocytes

Archives of Toxicology https://doi.org/10.1007/s00204-020-02874-4

ORGAN TOXICITY AND MECHANISMS

Mitoxantrone impairs proteasome activity and prompts early energetic and proteomic changes in HL-1 cardiomyocytes at clinically relevant concentrations

Vera Marisa Costa¹⁽²⁾ · João Paulo Capela^{1,2}⁽²⁾ · Joana R. Sousa³⁽²⁾ · Rute P. Eleutério³ · Patrícia R. S. Rodrigues³ · José Luís Dores-Sousa^{1,4} · Rui A. Carvalho⁵ · Maria Lourdes Bastos¹ · José Alberto Duarte⁶ · Fernando Remião¹ · M. Gabriela Almeida^{3,7} · Kurt J. Varner⁸ · Félix Carvalho¹⁽²⁾ ww





The 8th International Electronic Conference on Medicinal Chemistry 01–30 NOVEMBER 2022 | ONLINE

000

Protein turnover and modification



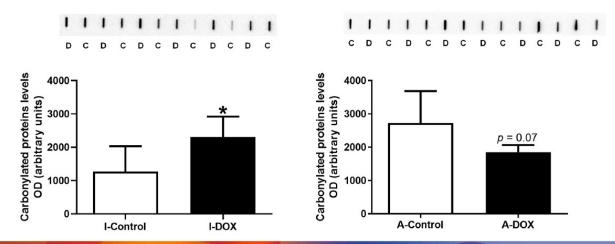
MDPI

000

Article

Role of Inflammation and Redox Status on Doxorubicin-Induced Cardiotoxicity in Infant and Adult CD-1 Male Mice

Ana Reis-Mendes ^{1,2,*}, Ana Isabel Padrão ³, José Alberto Duarte ^{3,4}, Salomé Gonçalves-Monteiro ⁵, Margarida Duarte-Araújo ⁶, Fernando Remião ^{1,2}, Félix Carvalho ^{1,2}, Emília Sousa ^{7,8}, Maria Lourdes Bastos ^{1,2} and Vera Marisa Costa ^{1,2,*}





Conclusions

Although both drugs have similar anti-cancer mechanisms and clinical signs of cardiotoxicity,

they have different underlying adverse outcome cardiac pathways:

- Redox homeostasis
- Energetic and mitochondrial homeostasis
- Inflammation
- Autophagy
- Protein turnover and modifications

Thus, biomarkers of cardiotoxicity should be addressed in a DRUG by DRUG context using in vitro and in vivo models to identify susceptible patients and discover new pharmacological treatments



Acknowledgments

FCT Fundação para a Ciência e a Tecnologia

MINISTÉRIO DA CIÊNCIA, TECNOLOGIA E ENSINO SUPERIOR







Institute for Health and Bioeconomy







Special Issue on Cardio-oncology



Journals / Pharmaceuticals / Special Issues / C	Current Frames on Cardiotoxicology of New and Old Anticancer Drugs	
pharmaceuticals		<
Submit to Special Issue	Special Issue "Current Frames on Cardiotoxicology of	!
	New and Old Anticancer Drugs"	
Submit Abstract to Special Issue		
Review for Pharmaceuticals	Print Special Issue Flyer	
Edit a Special Issue	Special Issue Editors	
	Special Issue Information	
Journal Menu	Keywords	
	Published Papers	
 Pharmaceuticals Home Aims & Scope 	A special issue of <i>Pharmaceuticals</i> (ISSN 1424-8247). This special issue belongs to the section "Pharmacology".	
 Editorial Board 	Deadline for manuscript submissions: 20 December 2022 Viewed by 62	

Reviewer Board