



1

2

3

4

5

6 7

8

9

10

11

Proceedings Decade-long dynamics of the ground vegetation in an ecotone between coniferous forest and clear-cut site⁺

Genikova N.V.^{1*} and Mamontov V.N.²

- ¹ Laboratory for Boreal Forest Dynamics and Productivity, Forest Research Institute, KarRC RAS, 185910, Petrozavodsk, Russia, <u>genikova@krc.karelia.ru</u>
 - Laboratory for Biological Resources and Ethnography, Institute of Biogeography and Genetic Resources, FECIAR Ural Branch RAS, 163000, Arkhangelsk, Russia, <u>mamont1965@list.ru</u>
 - * Correspondence: genikova@krc.karelia.ru
- Presented at the 3rd International Electronic Conference on Forests Exploring New Discoveries and New Directions in Forest on 15–31 October 2022.

Abstract: When the forest is clear-cut, there forms an ecotone complex (EC) made up of the forest,12transition from forest to clear-cut under tree stand canopy and beyond the canopy, and the clear-13cut per se. Our surveys were carried out in North Russian boreal forests (64.4° N, 41.8° E). We stud-14ied how the abundance of vascular plants in the forest – clear-cutting EC changed during the first15ten years after logging.16

The abundance of Vaccinium myrtillus and V. vitis-idaea declined immediately after tree stand re-17moval both in the open clear-cut and in the EC transitional zones. The projective cover of bilberry18declined gradually from the forest towards the clear-cut. The abundance of cowberry in the transi-19tional zones was growing throughout the period of observations. As the tree layer was regenerating20in the clear-cut, the abundance of the dwarf shrubs was also recovering.21

The average projective cover of Deschampsia flexuosa remained stable in the forest part of the EC and22it the transitional zones, not exceeding 2%. In the clear-cut, its abundance grew slightly already in23the second year after tree stand removal and reached a maximum in 5-year-old clear-cuts. By the24time of canopy closure 10 years after logging, its abundance declined notably.25

Epilobium angustifolium in the forest part was very rare, its contribution to the ground cover not26exceeding 1%. Its abundance in the forest edge impact area was also extremely low. Fireweed abundance in the clear-cut reached its maximum 3–5 years after logging and declined in 10-year-old27clear-cuts.28

Keywords: forest ecology, boreal forest, reforestation, dynamics, edge effect, bilberry, cowberry, 30 hair-grass, fireweed 31

32

33

1. Introduction

Boreal forests of European Russia today are a mosaic of plant communities in differ-34 ent stages of post-logging regeneration. Importantly, logging not only fundamentally 35 transforms the actual site from which trees have been removed, but also alters the adjacent 36 forest community. When the forest is clear-cut, there forms an ecotone complex (EC) made 37 up of the forest, transition from forest to clear-cut site under and outside of canopy cover, 38 and the clear-cut site per se. The changes taking place in the area transitional from forest 39 to clear-cut site are interesting from both the theoretical and the practical perspectives. 40 Transitional zones are where both large and small herbivorous animals concentrate [1,2]; 41 the stock of useful ground vegetation species may be higher there [3,4]. The aim of our 42 study was to investigate how the abundance of major ground vegetation dominants in 43 the forest to clear-cutting EC evolved over 10 years after tree stand removal. 44

Citation: Genikova N.V., Mamontov V.N. Decade-long dynamics of the ground vegetation in an ecotone between coniferous forest and clearcut site. *Environ. Sci. Proc.* **2022**, *4*, x. https://doi.org/10.3390/ xxxxx

Academic Editor:

Published:

Publisher's Note: MDPI stays neutral with regard to jurisdictional claims in published maps and institutional affiliations.



Copyright: © 2022 by the authors. Submitted for possible open access publication under the terms and conditions of the Creative Commons Attribution (CC BY) license (https://creativecommons.org/license s/by/4.0/).

2. Materials and Methods

The surveys were carried out in the Arkhangelsk Region, Russia (64.4° N, 41.8° E) in 46 2014–2017. The territory belongs to the boreal biome. Mean annual air temperature (aver-47 aged over the past 10 years) in the study area was +2.8°C, mean annual precipitation was 48 660 mm. The coldest month is January (-11.7° C), the warmest month is July ($+17.2^{\circ}$ C). 49 Snow-covered period lasts from early November through April, the duration of the grow-50 ing season is around 150 days - from mid-May through September [5]. The most common 51 forest type in the study area is bilberry spruce forest, and there also occur small areas of 52 Sphagnum-type pine forest and haircap-moss spruce forest. Much of the spruce forest 53 area has been cut over and secondary mixed forest areas dominated by aspen and birch 54 are all around. 55

Fieldwork was done in adjacent bilberry forest and wavy hair-grass dominated clear-56 cut (2 to 10 years old) communities constituting an EC (Figure 1). Based on our previous 57 studies [6,7] we assume the transitional zone to be 8 m wide on each side of the for-58 est/clear-cut site interface. The ground vegetation was studied in 50 m long transects run-59 ning from inside the forest into the clear-cut site (25 m into each community). The transects 60 were broken down into sampling subplots (50x50 sq cm each), in which the percentage 61 cover of species in the moss-lichen and the herb-dwarf-shrub layers as well as the average 62 height of bilberry and cowberry shoots were estimated. Ground vegetation descriptions 63 were produced in the same transects in the 2nd, 3rd, 4th, and 5th years after clear-cutting 64 in one of the sampling sites, and 5 and 10 years after clear-cutting in the other sampling 65 site. 66

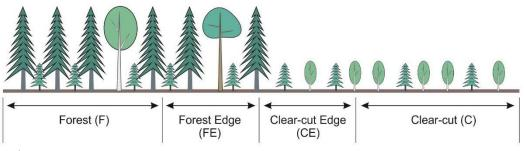


Figure 1. Arrangement of ecotone zones and their notations. See text for explanations

The effect of the clear-cutting age on the percentage cover of major ground vegetation69dominants (Vaccinium myrtillus L., V. vitis-idaea L.; Deschampsia flexuosa (L.) Trin., Epilobium70angustifolium L.) in different EC zones was studied by one-way ANOVA (Kruskal-Wallis71test).72

3. Results and discussion

Vaccinium myrtillus and V. vitis-idaea are the main subshrub species in north-boreal 74 spruce forests. Bilberry and cowberry are the ground vegetation dominants in the sur-75 veyed bilberry-type spruce stands, with their average percentage covers at 20–25% and 76 10–20%, respectively. In the first years after tree stand removal, bilberry abundance in the 77 clear-cut site declined and the average height of the subshrubs became lower than in the 78 original forest community (Table 1). As the logging operations were performed in winter, 79 mechanical damage could not be the decisive factor, but plots in the clear-cut site littered 80 with logging debris either lacked or showed a sharp decline in the contribution of sub-81 shrubs. Another cause of subshrub abundance reduction is competition with typical clear-82 cut site dominants – boreal grasses [8,9]. A reduction in bilberry percentage cover, current-83 year increment, and number of shoots in cutover boreal forest sites has been reported by 84 other researchers too [9-11]. As the overstory canopy formed in the clear-cut site, the per-85 centage cover and height of bilberry shoots increased, but even 10 years after clear-cutting 86

45

73

67

these parameters remained significantly lower than in the forest community adjoining the 87 clear-cut site (Table 1). 88

Ecotone		Years since clear-cutting				
complex	2	5	10	2	5	10
zone						
Bilberry percentage cover:				Cowberry percentage cover:		
Forest	17.9±1.1ª	23.2±1.4ª	21.9±1.5ª	14.7 ± 0.8^{a}	27.0±1.4ª	21.4±1.2 ^a
	(100%)	(100%)	(100%)	(100%)	(100%)	(100%)
Forest	12.5±1.2 ^b	17.1±1.6 ^b	16.6±1.7 ^b	16.8±1.1ª	31.7±2.0 ^{ab}	24.7±1.9 ^a
edge	(70%)	(74%)	(76%)	(114%)	(117%)	(116%)
Clear-cut	5.7±0.7°	8.3±1.0 ^c	14.1±1.4 ^b	14.5±1.2ª	34.2±2.6 ^b	14.3±1.3 ^b
edge	(32%)	(36%)	(65%)	(99%)	(127%)	(67%)
Clear-cut	2.5±0.3 ^d	5.2±0.6 ^c	6.5±0.8 ^c	8.5±0.8 ^b	26.6±1.6 ^a	12.7±1.1 ^b
	(14%)	(22%)	(30%)	(58%)	(99%)	(59%)
Bilberry shoot height:				Cowberry shoot height:		
Forest	_*	14.8±0.3ª	16.3±0.4ª	_*	12.4±0.3ª	15.7±0.3ª
		(100%)	(100%)		(100%)	(100%)
Forest	_	12.1±0.4 ^b	13.4±0.4 ^b	_	10.5±0.4 ^b	12.1±0.4 ^b
edge		(82%)	(82%)		(85%)	(77%)
Clear-cut	_	10.0±0.4°	11.6±0.5°	_	8.5±0.4 ^c	9.3±0.3°
edge		(68%)	(71%)		(68%)	(59%)
Clear-cut	_	8.7±0.3 ^d	11.3±0.4°	_	8.4±0.3 ^c	10.4±0.3°
		(59%)	(69%)		(68%)	(66%)

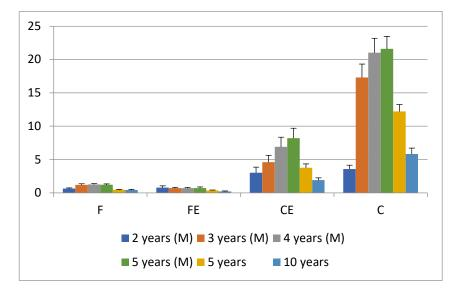
Table 1. Mean percentage covers and shoot heights of forest subshrubs in the ecotone com-89 plex 2, 5, and 10 years after clear-cutting. 90

Indicating mean and error of the mean; percentages in parenthesis are the levels relative to the forest zone. Letter indexes refer to significant differences (p < 0.05) in the parameter among EC zones (one-way Anova). * No data available.

Similar data were obtained for cowberry. However, as cowberry is ecologically a he-91 liophyte [12] and physiologically better adapted than bilberry to relatively high insolation, 92 its recovery was faster than in bilberry. The sharply negative reaction of bilberry and the 93 moderately positive reaction of cowberry to felling in coniferous forests is confirmed by 94 the work of other researchers [8; 9]. 95

Where the abundance and height of bilberry and cowberry in the clear-cut zone were 96 always notably lower than in the forest, the situation in transitional zones was not so un-97 equivocal. Thus, cowberry shoots in the FE zone were lower than in the F zone, which can 98 be interpreted as adaptive response to higher insolation considering that the subshrub at 99 the same time featured a high percentage cover (Table 1). The reduction in shoot height 100 from forest towards clear-cut site in bilberry was accompanied by a decline in the percent-101 age cover while the height reduction in cowberry happened simultaneously with an in-102 crease in the percentage cover. 103

The average percentage cover of wavy hair-grass, Deschampsia flexuosa, in all sam-104pling sites remained stable in the F zone of the EC, not exceeding 2%, while its frequency 105 of occurrence was quite high (30–70%). The abundance of D. flexuosa and other grasses in 106 the transitional zone was low. In the clear-cut site, hair-grass abundance grew slightly 107

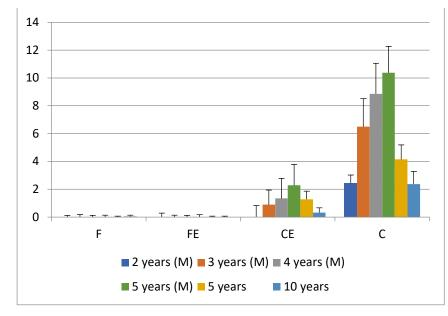


already in the second year after tree stand removal. The percentage cover of the species 108 reached a maximum in 5-year-old clear-cut sites (Figure 2). 109

Figure 2. Changes in the average percentage cover of Deschampsia flexuosa in ecotone complex zones 111 (F - forest, FE - forest edge, CE - clear-cut edge, C - clear-cut) during the study period (M - revisited 112 monitoring sites (2nd to 5th post-clear-cutting years)). Means values and standard errors are shown. 113

By the time of canopy closure 10 years after logging, its abundance declined notably. 114 This pattern of change in the populations of grasses, namely D. flexuosa, in the community 115 developing after spruce forest logging conforms to data found in the literature [13–15]. 116 And in general, an increase in the number and proportion of grasses after logging is a 117 characteristic feature of the regenerative succession of spruce forests [8; 16]. 118

Fireweed, Epilobium angustifolium, in the F zone was rather rare, with the percentage 119 cover not exceeding 1%. Its abundance and occurrence in the transitional zone (FE and 120 CE) were also very low (Figure 3). 121



122

110

Figure 3. Changes in the average percentage cover of Epilobium angustifolium in ecotone complex 123 zones (F - forest, FE - forest edge, CE - clear-cut edge, C - clear-cut) during the study period (M -124 revisited monitoring sites (2nd to 5th post-clear-cutting years)). Means values and standard errors 125 are shown.

The occurrence and percentage cover of fireweed were notably higher in the clearcut site than in other EC zones. This feature of this forest species to populate disturbed 128 areas has been noted in other studies of boreal forests [17; 18]. The abundance of this species peaked 3-5 years after clear-cutting, while its percentage cover in 10-year-old clearcut sites declined. This finding is in full agreement with published data on clear-cut sites 131 in the study area [13]. 132

4. Conclusions

Our studies have revealed patterns related to time since clear-cutting in the abun-134 dance dynamics of major ground vegetation dominants in bilberry-type spruce forest sites 135 across the ecotone between forest and clear-cut site. In the first post-logging years, the FE, 136 CE, and C zones showed a consecutive decline in bilberry abundance and a reduction in 137 the subshrub's average height compared to the forest. As the overstory was forming in 138 the cutover site, bilberry abundance started recovering but remained below the level in-139 side the forest even ten years after clear-cutting. Cowberry, on the other hand, featured a 140 higher abundance in the FE zone versus the F zone throughout the study period. The 141highest percentage covers compared to the F zone were found in CE and C in the 5th year 142 after clear-cutting. 143

The percentage covers of wavy hair-grass and fireweed under canopy cover (F and 144 FE) have remained very low (1–2%) throughout the period of observations. The percentage covers of these species in the transitional zone on the clear-cut side (CE) have increased but were still several times lower than in the clear-cut site (C). 147

Author Contributions: Conceptualization, N.V.G. and V.N.M.; methodology, N.V.G. and V.N.M.;149formal analysis, N.V.G.; investigation, N.V.G. and V.N.M.; writing—original draft preparation,150N.V.G. and V.N.M.; writing—review and editing, N.V.G. and V.N.M. All authors have read and151agreed to the published version of the manuscript.152

Funding: The authors acknowledge the financial support from the federal budget under state re-153search assignment to KarRC RAS (121061500082-2) and from N. Laverov Federal Center for Inte-154grated Arctic Research of the Ural Branch of the Russian Academy of Sciences (122011400382-8).155

Conflicts of Interest: The authors declare no conflict of interest.

References

1.	Andérn, H.; Angelstam, P. Moose browsing on Scots pine in relation to stand size and distance to forest edge // J. Appl.	158
	<i>Ecol.</i> , 1993 , <i>30</i> , 133–142. <u>https://doi.org/10.2307/2404277</u>	159

- Kollmann, J.; Buschor, M. Edges effects on seed predation by rodents in deciduous forests of northern Switzerland // *Plant* 160 *Ecol.*, 2002, 164, 249–261. <u>https://doi.org/10.1023/A:1021225728493</u>
 161
- Bergstedt, J.; Milber, P. The impact of logging intensity on field-layer vegetation in Swedish boreal forests // For. Ecol. 162 Manag., 2001, 154, 105–115. <u>https://doi.org/10.1016/S0378-1127(00)00642-3</u>
- Marozas, V.; Grigaitis, V.; Brazaitis, G. Edge effect on ground vegetation in clear-cut edges of pine-dominated forests // 164 *Scand. J. For. Res.*, 2005, 20(6), 43–48. <u>https://doi.org/10.1080/14004080510040986</u>
- Raspisanie pogody. Arhiv pogody v Holmogorah [Weather schedule. Kholmogory weather archive]. URL: <u>https://rp5.ru/</u> 166 (accessed on 16 Sep 2022).
- Genikova, N.V.; Mamontov, V.N.; Kryshen, A.M.; Kharitonov, V.A.; Moshnikov, S.A.; Toropova E.V. Natural Regeneration 168 of the Tree Stand in the Bilberry Spruce Forest—Clear-Cutting Ecotone Complex in the First Post-Logging Decade // Forests, 169 2021, 12(11), 1542. <u>https://doi.org/10.3390/f12111542</u> 170
- Genikova, N.V.; Kryshen, A.M.; Obabko, R.P.; Karpechko, A.Yu.; Pekkoev, A.N. Structural Features of a Post-Clear-Cutting
 Ecotone between 90-Year-Old Bilberry Spruce Forest and 35-Year-Old Herbs-Forbs Deciduous Stand // Forests, 2022, 13(9),
 1468. <u>https://doi.org/10.3390/f13091468</u>
- Kryshen, A.M. 2006. Rastitel'nye soobshchestva vyrubok Karelii [Plant communities of clear-cut areas in Karelia]. M.: 174 Nauka. 262 p. (In Russian).
- Bergstedt, J.; Hagner, M., & Milberg, P. Effects on vegetation composition of a modified forest harvesting and propagation 176 method compared with clear-cutting, scarification and planting // *Appl. Veg. Sci.*, 2008, 11(2), 159–168. 177 <u>https://doi.org/10.3170/2007-7-18343</u>

133

....

156 157

- Atlegrim, O.; Sjöberg, K. Response of bilberry (Vaccinium myrtillus) to clear-cutting and single-tree selection harvests in uneven-aged boreal Picea abies forests // For. Ecol. Manag., 1996, 86, 39–50. <u>https://doi.org/10.1016/S0378-1127(96)03794-2</u>
 180
- Johnson, S.; Strengbom, J.; Kouki, J. Low levels of tree retention do not mitigate the effects of clearcutting on ground vegetation dynamics // For. Ecol. Manag., 2014, 330, 67–74. <u>http://dx.doi.org/10.1016/j.foreco.2014.06.031</u>.
- 12. Plantarium. Plants and lichens of Russia and neighboring countries: open online galleries and plant identification guide.
 183

 2007-2022. URL: https://www.plantarium.ru/lang/en.html (accessed on 22 Sep 2022).
 184
- 13. Melekhov, I.S.; Korkonosova, L.I.; Chertovskoy, V.G. *Rukovodstvo po izucheniju tipov koncentrirovannyh vyrubok* [A guide to the study of types of concentrated clear-cuts]; Russia, Moscow, 1965; 180 p. (In Russian)
- Stalskaya, P.V. O vzaimootnoshenijah lugovika izvilistogo s ego sputnikami na lugovikovyh vyrubkah raznyh let [To a question of interaction hairgrass with its satellites in the hairgrass clearcutings of different age]. In: *Osnovy tipologii vyrubok i ee znachenie v lesnom hozyaistve*; ed. I.S. Melehov; Russia, Arkhangelsk, 1959; pp. 110–115. (In Russian)
- Ulanova, N.G.; Demidova, A.N. Population biology of *Calamagrostis canescens* (Web.) Roth in clearcuttings of spruce forests in south taiga // *Byulleten MOIP*, 2001. 106(5), 51–58. (In Russian).
- Pykälä, J. Immediate increase in plant species richness after clear-cutting of boreal herb-rich forests // Appl. Veg. Sci., 2004, 192 7(1), 29–34. <u>https://doi:10.1111/j.1654-109x.2004.tb00592.x</u>
- Harper, K. A., & Macdonald, S. E. Structure and composition of edges next to regenerating clear-cuts in mixed-wood boreal forest // J. Veg. Sci., 2002, 13(4), 535–546. <u>https://doi:10.1111/j.1654-1103.2002.tb02080.x</u>
- Marozas, V. Early succession of ground vegetation after clear-cuttings in spruce forests in a boreonemoral zone, Lithuania 196 // Acta Biol. Univ. Daugavp., 2005, 5(2), 127 - 136.
 197

185