Advanced driver fatigue detection by integration of OpenCV DNN module and Deep learning

Muzammil Parvez M
Department of ECE, koneru
Lakshmaiah Education Foundation,
Vaddeswaram, India-522502
parvez190687@gmail.com

G.Sudhagar Department of ECE, Bharath Institute of Higher Education and Research, Chennai, India.

sudhagar.ece@bharathuniv.ac.in

Srinivas Allankiline Department of ECE, koneru Lakshmaiah Education Foundation, Vaddeswaram, India-522502 aspvc02@gmail.com

Ernest Ravindran R S
Department of ECE, koneru
Lakshmaiah Education Foundation,
Vaddeswaram, India-52250.
Ravindran.ernest@kluniversity.in

Chella Santosh
Department of ECE, koneru
Lakshmaiah Education Foundation,
Vaddeswaram, India-522502.
Csantosh@kluniversity.in

Ali Baig Mohammed School of Electronics and Communication Engineering, Reva University, Bangaluru, Karnataka, India

alibaig.mohammed@reva.edu.in

Mohammed Abdul Muqeet
Deaprtment of Electrical Engineering
Department
Muffakham jah college of Engineering
and Technology Hyderabad, India
ab.muqeet2013@gmail.com

Abstract— Road safety is significantly impacted by drowsiness or weariness, which is a primary contributor to auto accidents. If drowsy drivers are informed in advance, many fatal incidents can be avoided. Over the past 20 to 30 years, the number of road accidents and injuries in India has been rising alarmingly. According to the experts, the main cause of this issue is that drivers who do not take frequent rests when travelling long distances run a great danger of becoming drowsy, which they frequently fail to identify early enough. There are several drowsiness detection techniques that track a driver's level of tiredness while they are operating a vehicle and alert them if they are not paying attention to the road. This study describes a noncontact way for determining a driver's tiredness utilising detecting techniques.

Keywords—OpenCV, DNN module, Face Detection, CNN.a

I. INTRODUCTION

An automotive safety system called driver drowsiness detection works to stop accidents when the driver is about to nod off. According to several studies, weariness may play a role in up to 50% of specific roads and about 20% of all traffic accidents. Numerous auto accidents are significantly influenced by driver drowsiness. According to recent figures, collisions caused by driver drowsiness result in an estimated 1,200 fatalities and 76,000 injuries per year [2]. A significant obstacle in the development of accidentavoidance systems is the detection or prevention of tiredness. A biological condition known as drowsiness or sleepiness occurs when the body is transitioning from an alert state to a sleeping state [4]. At this point, a motorist may become distracted and be unable to make decisions like avoiding crashes or using the brakes in a timely manner. There are clear indicators that a motorist may be drowsy, such as: Eye blinking/Inability to keep eyes open, wobbling the head forward and often yawning. Three categories can be used to categorise drowsiness detection are vehiclebased, behavioral-based and physiological based [3].

Vehicle-based measure: Several measurements include lane deviations, steering wheel movement, abrupt pressure on the accelerator pedal, etc [5]. These parameters are continuously tracked, and if they fluctuate or cross a predetermined threshold, it means the driver is drowsy. Behaviour-based measurement: The metrics used here are based on the driver's actions, such as yawning, closing of the eyes, blinking, head posture, etc. A physiologically based measurement is one that accesses the driver's conditions by attaching electrical devices to the skin. EEG, ECG, and EOG are examples of this.

Y. Sun, X. Wang, and X. Tang convolutional networks with three carefully chosen levels are used to suggest a new strategy for approximating the positions of face important points [1]. Two advantages exist: To discover every important spot, texture context data applied to the entire face is used initially. Second, the geometric relationships between key points are implicitly embedded in networks since they are adept at concurrently predicting all the critical points. The drawback is that while regionally sharing the weights of neurons on a single map enhances performance, global sharing the weights does not perform well on images like faces or in some unusual poses or emotions.

Milla et al. [6] create a system that isn't light-sensitive. For object detection, they employed the Haar algorithm, and for face classification, they used the OpenCV libraries' face classifier. Anthropometric parameters are used to determine the eye regions from the facial region. The amount of ocular closure is then determined by detecting the eyelid. The disadvantage is that this model performs poorly in dim lighting.

- M. Omidyeganeh, A. Javadtalab, and S. Shirmohammadi [7], the use of a camera to record face appearance. Face extraction from the image, eye detection, mouth detection, and alert creation are the four steps of the plan while asleep. Since a non-contact method is employed here, the system's shortcoming is that it is dependent on elements such as light, the camera, and other things.
- B. Warwick, N. Symons, X. Chen, and K. Xiong [8], demonstrated a wireless wearable sensor for drowsy driver detection systems. A drowsiness system is developed in two steps: the collection of physiological data using a biosensor and the identification of the essential components of drowsiness through analysis of the data. In the second stage, drowsy people are alerted via a mobile app and an algorithm that detects their tiredness. The heart and respiration rates of

a driver have been found to be reliable indicators of weariness.

This approach describes a noncontact method for determining a driver drowsiness by utilizing OpenCV DNN module for detecting face and convolution neural network model for classification of his state.

II. METHODOLOGY

The entire process of the drowsiness detection system is carried out in accordance with image processing, which is a technique for carrying out some actions on an image. The traditional Drowsiness Detection System is depicted in Figure 1.

There are five steps in this system flow, and they basically consist of Acquiring video, detection of the face, detection of eyes and mouth, state assessment and at last categorization into drowsy or non-drowsy. There are three fundamental steps in this approach. First, video is captured using the camera, then it is transformed into frames, then faces are identified, and last, deep learning is used to detect sleepiness. In comparison to contact-based methods, this technology is non-contact-based and will be inexpensive.

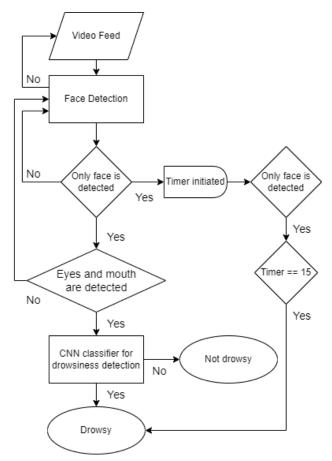


Fig. 1. Proposed approach.

a. Acquiring Video:

This uses the Kaggle Drowsiness dataset. This accessible dataset is meant to aid in research projects. The camera is used to capture the photographs. There are 4 classes in this dataset that are used to categorize the state of the

individual. The dataset contains images with a resolution of 640×480 pixels.

b. Detection of Face:

Due to its simplicity, the Viola Jones algorithm is frequently employed for face detection. Here, Haar characteristics are retrieved to identify facial, bodily, skeletal, and other markers [9]. As illustrated in figure 2, Edge, line, and four-sidedness are the three Haar-like properties. The Haar-like feature needs to provide you with a higher score because our faces have complicated forms with darker and brighter areas.

For that integral picture calculates the sum of pixel values in an image or rectangular section of an image, which helps us accomplish these laborious computations fast and effectively. Even after using the integral image approach, each image sub-window still has more than 180,000 rectangle features. Even though it is very efficient to compute each feature individually, doing it for the entire collection of features is expensive.

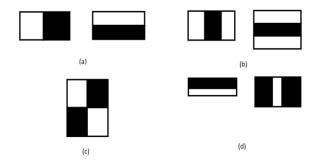


Fig. 2. Features of Haar (a) Edge (b) Line (c) Four rectangle (d) Face detection

To find the optimal features, AdaBoost method is employed [20]. In the end, the algorithm creates a simple standard to determine if a property is considered to be valuable.

Another choice is to use the "Dlib" library for face detection. Dlib is an open-source platform for machine learning applications. The 68 coordinates (x, y) that map the facial locations on a person's face are estimated using the Dlib. It is a facial detector with trained models for landmarks. The pre-trained model using the iBUG300-W dataset was used to locate these spots.

The Multi-task Cascaded Convolutional Network (MTCNN) model is an additional technique for face detection. This model [15] can retain real-time speed while outperforming several face-detection benchmarks. Three convolutional networks are present (P-Net, R-Net, and O-Net). High accuracy is possible when a deep neural network is used. Using three networks, each with many layers, allows for more precision because each network can adjust the results of the one that came before it. This model also locates both large and small faces using an image pyramid. NMS, R-Net, and O-Net all assist in the rejection of several inaccurate bounding boxes despite the potentially overwhelming amount of data generated.

The most recent version of OpenCV has a Deep Neural Network (DNN) module with an excellent pre-trained convolutional neural network for face detection (CNN). The new model performs better in face detection when compared to earlier models like Haar. It is a Caffe model based on the Single Shot-Multibox Detector and has ResNet-10 architecture at its heart (SSD).

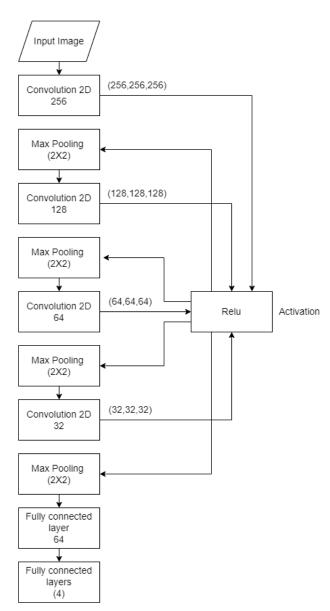


Fig. 3. Modified CNN Model

c. Drowsiness Detection

The system's classification procedure involves drowsiness detection. For classification, many machine-learning techniques have previously been created. You can choose one of two classification kinds. I Determine if the mouth or eyes are open or closed by analysing the eye and mouth region of interest. ii) Examine the full area of the face that is of interest. Here, using a modified Convolution Neural Network [10], a novel training approach is developed. CNNs are crucial resources for deep learning and are particularly well suited for studying picture data.

Convolutional networks are composed of input, output, and perhaps one or more hidden layers as shown in figure 3. As contrast to a regular neural network, a convolutional network's layers include neurons organised in three dimensions (width, height, and depth dimensions). On

account of this, the CNN can transform a three-dimensional input volume into an output volume. The hidden layers are composed of convolution layers, pooling layers, normalising layers, and completely.

III. RESULT

In addition to other research projects, this effort requires a variety of deep learning techniques. The first goal of this effort is face detection with occlusions. There were four implemented algorithms on figure 4.



Fig. 4. Test image [21]





Fig. 5. Face detection using Viola Jones [21]

Although the Viola Jones algorithm executes relatively quickly, it cannot recognise side faces and produces a greater number of false positives as shown in the figure 5.



Dlib can't distinguish between small faces. Dlib's facial detector had an issue because it cannot identify faces smaller than 80x80 pixels, and because the images were so small, the faces were even smaller, as illustrated in figure 6. Because the face size cannot be very small and up sampling the image may lengthen processing time, the image was scaled up by a factor of 2 for testing. However, this is a major issue when using Dlib.



Fig. 7. Face detection using MTCNN [21]

MTCNN slightly outperformed Dlib in terms of outcomes, although Dlib is unable to recognise very small faces. Additionally, MTCNN may produce the greatest results if the size of the images is sufficiently large and adequate illumination, minimal occlusion, and primarily front faces are guaranteed, as shown in figure 7.



Fig. 8. Face detection using DNN [21]

The Caffe model from OpenCV used by the DNN module is the best. It is also a helpful parameter in the sleepiness detection approach that has been developed, and as shown in figure 8, it functions well with occlusion, fast head movements, and the ability to recognise side faces.

TABLE I. FRAME RATE

Methods	Frame Rate
Haar	38
Dlib	32
MTCNN	34

DNN	46

The results are acquired using an AMD Ryzen 7 5800H processor and an Nvidia RTX 3050 GPU, and the images passed are all 640x360 pixels, with the exception of the DNN module, which is still receiving 300x300 pixels as usual.

Figure 9 illustrates how the suggested system performs better than the current drowsiness detection techniques.

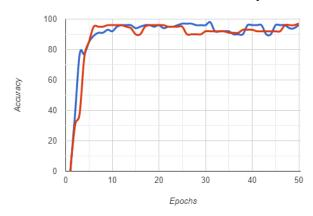


Fig. 9. Model performance after 50 epochs of training.

TABLE II. EXAMINING PERFORMANCE

Algorithm	Accuracy
Picot [16]	82.1%
Akrout [17]	90.2%
Dricare [18]	93.6%
Zhang [19]	85.9%
Proposed Algorithm	96.8%

IV. CONCLUSION

This approach will go through a method for determining a driver's level of intoxication in this section. For face detection, it was shown that the OpenCV DNN module outperformed Viola Jones, Dlib, and MTCNN. The categorization process employs a modified CNN. The accuracy rate of the system is 96.8%. By evaluating the validation accuracy while using the validation dataset for model training, the model was proven to be accurate. In the future, the detection can be improved by using an infrared camera for low-light situations. Counting frequent yawns over a certain amount of time might also help in identifying drowsiness. Utilize a multi-model machine-learning approach and include additional modalities, such as the audio channel, in addition to the video frames, to enhance performance.

V. REFERENCES

- Sun, Y., Chen, Y., Wang, X. and Tang, X., 2014. Deep learning face representation by joint identification-verification. Advances in neural information processing systems, 27.
- [2] Prashant Dhawde, Pankaj Nagare, Ketan Sadigale, Darshan Sawant, Prof. J. R. Mahajan, 2015, Drowsiness Detection System, INTERNATIONAL JOURNAL OF ENGINEERING RESEARCH & TECHNOLOGY (IJERT) ICONECT – 2015 (Volume 3 – Issue 06)
- [3] M. Ramzan, H. U. Khan, S. M. Awan, A. Ismail, M. Ilyas and A. Mahmood, "A Survey on State-of-the-Art Drowsiness Detection Techniques," in IEEE Access, vol. 7, pp. 61904-61919, 2019, doi: 10.1109/ACCESS.2019.2914373.

- [4] Lal, S.K. and Craig, A., 2001. A critical review of the psychophysiology of driver fatigue. Biological psychology, 55(3), pp.173-194.
- [5] Sahayadhas, A., Sundaraj, K. and Murugappan, M., 2012. Detecting driver drowsiness based on sensors: a review. Sensors, 12(12), pp.16937-16953.
- [6] Alshaqaqi, B., Baquhaizel, A.S., Ouis, M.E.A., Boumehed, M., Ouamri, A. and Keche, M., 2013, May. Driver drowsiness detection system. In 2013 8th International Workshop on Systems, Signal Processing and their Applications (WoSSPA) (pp. 151-155). IEEE.
- [7] Omidyeganeh, M., Javadtalab, A. and Shirmohammadi, S., 2011, September. Intelligent driver drowsiness detection through fusion of yawning and eye closure. In 2011 IEEE International Conference on Virtual Environments, Human-Computer Interfaces and Measurement Systems Proceedings (pp. 1-6). IEEE.
- [8] Warwick, B., Symons, N., Chen, X. and Xiong, K., 2015, October. Detecting driver drowsiness using wireless wearables. In 2015 IEEE 12th international conference on mobile ad hoc and sensor systems (pp. 585-588). IEEE.
- [9] Anusha AV "Advanced Algorithm For Facial Expression Recognition Using Facial Patches"- IJIIE-International Journal of Innovations & Implementations in Engineering (ISSN 2454-3489) 2016 January Edition Volume 1.
- [10] Malavika Suresh, et al "Real-Time Hand Gesture Recognition Using Deep Learning", International Journal of Innovations and Implementations in Engineering (ISSN 2454- 3489), 2019, vol 1.
- [11] M. Danelljan, G. Häger, F. S. Khan and M. Felsberg, "Discriminative Scale Space Tracking," in IEEE Transactions on Pattern Analysis and Machine Intelligence, vol. 39, no. 8, pp. 1561-1575,1Aug.2017, doi:10.1109/TPAMI.2016.2609928.
- [12] Saini, V. and Saini, R., 2014. Driver drowsiness detection system and techniques: a review. International Journal of Computer Science and Information Technologies, 5(3), pp.4245-4249.
- [13] Ramzan, M., Khan, H.U., Awan, S.M., Ismail, A., Ilyas, M. and Mahmood, A., 2019. A survey on state-of-the-art drowsiness detection techniques. IEEE Access, 7, pp.61904-61919.
- [14] Alshaqaqi, B., Baquhaizel, A.S., Ouis, M.E.A., Boumehed, M., Ouamri, A. and Keche, M., 2013, May. Driver drowsiness detection system. In 2013 8th International Workshop on Systems, Signal Processing and their Applications (WoSSPA) (pp. 151-155). IEEE.
- [15] Zhang, K., Zhang, Z., Li, Z. and Qiao, Y., 2016. Joint face detection and alignment using multitask cascaded convolutional networks. IEEE signal processing letters, 23(10), pp.1499-1503.
- [16] A. Picot, S. Charbonnier, A. Caplier, and N.-S. Vu, "Using retina modelling to characterize blinking: Comparison between EOG and video analysis," Mach. Vis. Appl., vol. 23, no. 6, pp. 1195–1208, Nov. 2012.
- [17] W. Deng and R. Wu, "Real-Time Driver-Drowsiness Detection System Using Facial Features," in IEEE Access, vol. 7, pp. 118727-118738,2019,doi:10.1109/ACCESS.2019.2936663.
- [18] B. Akrout and W. Mahdi, "Spatio-temporal features for the automatic control of driver drowsiness state and lack of concentration," Mach. Vis. Appl., vol. 26, no. 1, pp. 1–13, Jan. 2015
- [19] Y. Zhang and C. Hua, "Driver fatigue recognition based on facial expression analysis using local binary patterns," Optik, vol. 126, no. 23, pp. 4501–4505, Dec. 2015.
- [20] Schapire, R.E., 2013. Explaining adaboost. Empirical Inference: Festschrift in Honor of Vladimir N. Vapnik, pp.37-52.
- [21] Mossholder, T. (2019) Photo by Tim Mossholder on unsplash, Beautiful Free Images & Pictures. Available at: https://unsplash.com/photos/hOF1bWoet_Q (Accessed: February 15, 2023).