



Proceedings Paper Electromagnetic Microwave Absorption Performances of PVC/AC Composites ⁺

Igor P. Matushko ^{1,*}, Yuri V. Noskov ², Vladyslav A. Moiseienko ³, Volodymyr Yu. Malyshev ⁴ and Liudmyla M. Grishchenko ⁵

- ¹ Faculty of Physics, Taras Shevchenko National University of Kyiv, Kyiv, Ukraine
- ² Kukhar Institute of Bioorganic Chemistry and Petrochemistry NAS of Ukraine; yuriy.noskov@gmail.com
- ³ Independent Research & Development Laboratory "200k Electronics", Kyiv, Ukraine; vamrpd@gmail.com
- ⁴ Institute of High Technologies, Taras Shevchenko National University of Kyiv, Kyiv, Ukraine; vladimir.y.malyshev@gmail.com
- ⁵ Faculty of Radiophysics, Electronics and Computer Systems, Taras Shevchenko National University of Kyiv, Kyiv, Ukraine; liudmyla.grishchenko@gmail.com
- * Correspondence: mipigor@gmail.com
- + Presented at the 4th International Online Conference on Nanomaterials, 5–19 May 2023; Available online: https://iocn2023.sciforum.net.

Abstract: Films of composite materials PVC/AC were obtained by the method of thermal pressing of powders of polyvinyl chloride (PVC) and activated carbon (AC) in different mass ratios. TGA, TPDIR and TPDMS methods were used to determine the concentration and study the thermal stability of oxygen-containing functional groups of AC. The morphology of AC was studied by the SEM method. When studying the microwave properties of the obtained films of PVC/AC composite materials, it was found that with an increase in the percentage mass of AC, the reflection coefficient of electromagnetic waves from the sample increases, and it appears that this change occurs according to a linear law. It was established that high concentrations of the filler worsen the radio-masking properties of the investigated PVC/AC composite, while at the same time improving the absorption of electromagnetic waves by this material.

Keywords: activated carbon; composite materials; polyvinyl chloride; electromagnetic radiation

1. Introduction

It is known that carbon nanomaterials have unique properties, which are determined by their surface chemistry and developed porous structure [1–4]. They are widely used as fillers of composite materials [5], microporous adsorbents [6], catalyst carriers of organic synthesis processes [7], and are also excellent absorbers of electromagnetic radiation [8]. As part of composite materials, they can be used as materials for stealth technologies in the production of protective coatings for the military and for the development of protective coatings or means of individual protection against electromagnetic radiation [9]. At the same time, it is important to use such fillers to create composite materials that are capable of chemical modification, that is, materials on the surface of which functional groups of various nature can be introduced. The use of carbon materials (CM) as fillers is convenient because the original materials usually already have a certain number of oxygen-containing groups in the surface layer [10]. In addition, carbon materials, in particular activated carbon, are quite chemically active [11]. Different types of oxygen-containing groups are present on the carbon surface: carboxylic, lactone, anhydride and phenolic [10], which can interact with functional groups of polymer matrices when creating composite materials, which is important for creating new classes of substances with predetermined properties.

Citation: Matushko, I.P.; Noskov, Y.V.; Moiseienko, V.A.; Malyshev, V.Y.; Grishchenko, L.M. Electromagnetic Microwave Absorption Performances of PVC/AC Composites *Mater. Proc.* **2023**, *5*, x. https://doi.org/ 10.3390/xxxxx Published: 5 May 2023




Copyright: © 2023 by the authors. Submitted for possible open access publication under the terms and conditions of the Creative Commons Attribution (CC BY) license (https://creativecommons.org/license s/by/4.0/). The purpose of this work was to study the influence of chemical modification of AC and its concentration as a filler in the composition of PVC on the interaction of the corresponding PVC/AC composites with electromagnetic radiation in the Ka-band.

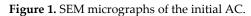
2. Materials and Methods

The studies of the AC samples were carried out by thermogravimetric analysis (TGA) using a custom-built thermogravimetric analyzer and thermoprogrammed desorption with IR registration of desorption products (TPD IR). The thermal stability was investigated in an argon atmosphere, at a flow rate of 50 mL min⁻¹, using a heating rate of 10 °C min⁻¹ in the temperature range of 30–800 °C. The surface morphology was observed by scanning electron microscopy (SEM) using a Tescan Mira 3 LMU instrument with an acceleration voltage of 10 kV. To study the microwave properties, the microwave reflection (*S*¹¹) and microwave losses (*S*²¹) were measured with a network analyzer (NA) consisting of generator and indicator blocks in the frequency range of Ka-band (26–38 GHz). The dynamic measuring range was 40 dB.

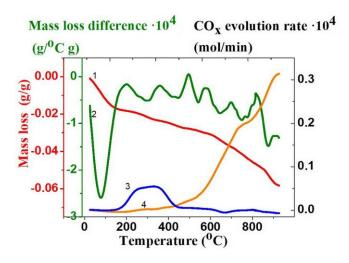
3. Results and Discussion

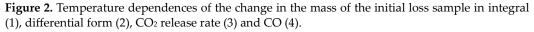
Activated carbon made from apricot pits, the technology of which was developed at the Institute of Sorption and Problems of Endoecology of the National Academy of Sciences of Ukraine, with particle sizes of 0.5–1 mm, was used as the starting material. It has a large specific surface and a developed porous structure (Figure 1). The main parameters of the initial samples of AC: sorption volume of pores by water Vs = 0.41 cm³/g, specific surface area S_{sp} = 1350 m²/g.





Using TGA, TPDIR and TPDMS methods, it was established that there are oxygencontaining groups in a small amount on the surface of the original carbon, the desorption of which occurs in different temperature ranges, depending on their thermal stability in the form of CO and CO₂ [12]. For the initial AC, a small loss of mass is observed in all temperature intervals, which indicates the presence of a small amount of surface oxygencontaining groups (Figure 2). For the sample of the initial AC, there are several maxima of CO₂ release in the temperature range of 250–780 °C, the maxima of CO release correspond to 740 and 900 °C (curve 4). The total release of CO₂ does not exceed $1.2 \cdot 10^{-4}$ mol/g, and CO– $1 \cdot 10^{-3}$ mol/g (curve 3).





A series of samples of PVC/AC composite materials were obtained in the form of films by the method of thermal pressing of polyvinyl chloride (PVC) powders and activated carbon in different mass ratios (1, 20 and 30 wt. % of AC). First, carbon was ground in a mortar. Next, 0.2 g of PVC powder was mixed with the required amount of carbon. This mixture was ground by hand in an agate mortar to a relatively homogeneous state. Then it was poured into a mold on a polyamide substrate and 70 mg of dibutyl phthalate (plasticizer for PVC) was dripped. Then it was pressed at 175 °C and a pressure of 10 MPa with a 1-min holding time. All studied samples of pure and modified PVC had a thickness of 0.25 mm. Photos of the obtained composites are shown in Figure 3.




Figure 3. Photos of the obtained PVC/AC composite materials (composite PVC/AC containing (**a**) 1, (**b**) 20 and (**c**) 30 wt. % of AC, respectively).

Figure 4 shows the results of an experimental study of ultra-high-frequency properties of pure PVC and PVC/AC composites. The research was carried out using a VNA in the ultra-high-frequency Ka frequency range from 26 to 38 GHz [13]. The coefficient of the S-matrix scattering S₁₁ was measured as the reflection coefficient of electromagnetic waves from the surface of the sample under study [14]. From the results shown in Figure 4a, we can see that for pure PVC, the reflection coefficient is -15 ± 1 dB. After adding filler in the amount of 1 wt. %, a change in the reflection coefficient of the material by no more than 10% was obtained.

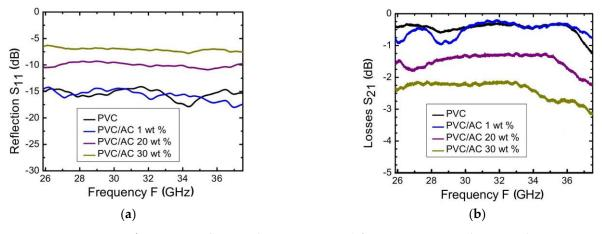


Figure 4. (a) Reflection of EM waves S11 and (b) Losses S21 against frequency for PVC/AC composites.

When adding filler in the amount of 20 wt. % deterioration of the radio-masking properties of the material was obtained by 3 times, and after the introduction of all 30 wt. %–masking properties decreased by 10 times compared to the original PVC sample. At the same time, we note that in the entire frequency range, the value of the reflection coefficient remained constant, inhomogeneities and "windows of transparency" were not observed. If we continue the analysis of the curves from Figure 4a in the middle of the frequency range, namely at the frequency of 31 GHz, we will obtain a linear dependence of the reflection coefficient S¹¹ on the amount of the introduced filler in mass percent, from which it becomes clear that upon reaching the threshold of 55 mass percent, the obtained material will probably start to behave like a metal mirror for electromagnetic waves.

Figure 4b shows the experimental results of dependences of the amount of absorption of electromagnetic energy of samples modified by means of AC and pure PVC in the ultrahigh-frequency Ka band. The coefficient of the S-matrix scattering S_{21} was measured as the coefficient of absorption of electromagnetic waves by the material under study [15]. An absorption value of -0.5 dB was obtained for pure PVC, and the introduction of a modifier in the amount of 1 mass % led to a change in the absorption coefficient of less than 10%, and then only in the lower part of the Ka band. When adding AC in the amount of 20 and 30% by mass, the values of the absorption coefficient -1.5 dB and -2.2 dB were obtained, respectively.

As with the reflection coefficient, there is a linear change in the amount of absorption of electromagnetic energy by the samples with an increase in the mass percentage of the filler. It is also worth noting the similarities in the properties of PVC after a frequency of 34 GHz, as we can see from Figure 4b, the slope of the curves of the order of 0.5 dB/GHz appears on the frequency dependences, which indicates a qualitatively different behavior of the material in the next ultra-high-frequency range of waves V-band, which is remarkable incentive for further research. As already noted above, high concentrations of the modifier worsen the radio-masking properties of the studied PVC/AC material and at the same time improve the material's absorption of electromagnetic waves. That is, in the form in which we now see modified PVC, it is ineffective for Stealth technology, but effective as a protective cover for biological objects.

3. Conclusions

A series of samples of PVC/AC composite materials in the form of films were obtained by the method of thermal pressing of polyvinyl chloride (PVC) powders and activated carbon in different mass ratios (1, 20 and 30 wt. % of AC). It was found that in the ultra-high-frequency Ka frequency range from 26 to 38 GHz, the coefficient of the S-matrix scattering S₁₁ for pure PVC is -15 ± 1 dB, and this value increases with increasing of AC content in the sample. The difference in reflection coefficients between pure PVC and the sample with the highest content (30 wt. % of AC) is 8 ± 0.5 dB. A linear increasing

in the absorption coefficient S_{21} of electromagnetic energy by the samples with increasing AC content was established. The difference in absorption coefficients between pure PVC and the sample with the highest content (30 wt. % of AC) is 1.7 ± 0.5 dB. Since the introduction of high concentrations of AC worsen the radio-masking properties of the studied PVC/AC material and at the same time improve the absorption of electromagnetic waves by the material, the obtained materials can be useful for protection against the negative impact of biologically harmful electromagnetic radiation on the human body.

Author Contributions: Conceptualization, L.M.G. and I.P.M.; methodology, Y.V.N. and I.P.M.; formal analysis, V.A.M. and V.Y.M.; investigation, V.A.M. and V.Y.M.; writing—original draft preparation, L.M.G. and I.P.M.; writing—review and editing, L.M.G. and I.P.M.; visualization, Y.V.N. and I.P.M. All authors have read and agreed to the published version of the manuscript.

Funding: Grant of the Ministry of Education and Science of Ukraine for perspective development of a scientific direction "Mathematical sciences and natural sciences" at the Taras Shevchenko National University of Kyiv.

Institutional Review Board Statement: Not applicable.

Informed Consent Statement: Not applicable.

Data Availability Statement: Not applicable.

Conflicts of Interest: The authors declare no conflict of interest.

References

- 1. Park, S.-J. Carbon Fibers; Springer: Dordrecht, The Netherlands, 2015.
- 2. Chen, J. Activated Carbon Fiber and Textiles; Woodhead Publishing: Duxford, UK, 2016.
- Chiang, Y.C.; Juang, R.S. Surface modifications of carbonaceous materials for carbon dioxide adsorption: A review. J. Taiwan Inst. Chem. Eng. 2017, 71, 214–234. https://doi.org/10.1016/j.jtice.2016.12.014.
- 4. Pevida, C.; Plaza, M.G.; Arias, B.; Fermoso, J.; Rubiera, F.; Pis, J.J. Surface modification of activated carbons for CO₂ capture. *Appl. Surf. Sci.* 2008, 254, 7165–7172. https://doi.org/10.1016/j.apsusc.2008.05.239.
- Alshammari, B.A.; Wilkinson, A.N.; AlOtaibi, B.M.; Alotibi, M.F. Influence of Carbon Micro- and Nano-Fillers on the Viscoelastic Properties of Polyethylene Terephthalate. *Polymers* 2022, 14, 2440. https://doi.org/10.3390/polym14122440.
- 6. Bansal, R.C.; Goyal, M. Activated Carbon Adsorption; Taylor & Francis: Boca Raton, CA, USA, 2005.
- Gopiraman, M.; Soo Kim, I. Carbon Nanocomposites: Preparation and Its Application in Catalytic Organic Transformations. In Nanocomposites–Recent Evolutions, 1st ed.; Sivasankaran, S., Ed.; IntechOpen: London, UK, 2019; pp. 17–43. https://doi.org/10.5772/intechopen.81109.
- Elmahaishi, M.F.; Azis, R.S.; Ismail, I.; Muhammad, F.D. A review on electromagnetic microwave absorption properties: their materials and performance. J. Mat. Res. Tech. 2022, 20, 2188–2220. https://doi.org/10.1016/j.jmrt.2022.07.140.
- 9. Yang, W.; Jiang, B.; Che, S.; Yan, L.; Li, Z.; Li, Y. Research progress on carbon-based materials for electromagnetic wave absorption and the related mechanisms. *New Carbon Mater.* **2021**, *36*, 1016–1030. https://doi.org/10.1016/S1872-5805(21)60095-1.
- Kim, K.; Zhu, P.; Li, N.; Ma, X.; Chen, Y. Characterization of oxygen containing functional groups on carbon materials with oxygen K-edge X-ray absorption near edge structure spectroscopy. *Carbon* 2011, 49, 1745–1751. https://doi.org/10.1016/j.carbon.2010.12.060.
- Martin-Martinez, M.; Álvarez-Torrellas, S.; García, J.; Silva, A.M.T.; Faria, J.L.; Gomes, H.T. Exploring the activity of chemicalactivated carbons synthesized from peach stones as metal-free catalysts for wet peroxide oxidation. *Catal. Today* 2018, 313, 20– 25. https://doi.org/10.1016/j.cattod.2018.01.003.
- 12. Diyuk, V.E.; Grishchenko, L.N.; Yatsimirskii, V.K. Kinetics of the dehydration of 2-propanol on modified activated carbon containing acid sites. *Theor. Exp. Chem.* **2008**, *44*, 331–337. https://doi.org/10.1007/s11237-008-9046-5.
- Grishchenko, L.M.; Moiseienko, V.A.; Goriachko, A.M.; Vakaliuk, A.V.; Matusko, I.P.; Mischanchuk, O.V.; Tsapyuk, G.G.; Boldyrieva, O.Y.; Lisnyak, V.V. Preparation and electromagnetic microwave absorption performances of sulfurated and oxidized polyacrylonitrile carbon fibers. *Mol. Cryst. Liq. Cryst.* 2023, 751, 1–9. https://doi.org/10.1080/15421406.2022.2073045.
- 14. Grishchenko, L.M.; Moiseienko, V.A.; Goriachko, A.M.; Boldyrieva, O.Y.; Mischanchuk, O.V.; Lisnyak, V.V.; Bezugla, T.M.; Vakaliuk, A.V.; Diyuk, V.E. Electromagnetic Interference Shielding of Carbon Fibers Oxidatively Brominated in the Liquid-Phase. In Proceedings of 41st IEEE International Conference on Electronics and Nanotechnology, ELNANO 2022, Kyiv, Ukraine, 10 - 14October 2022; Yakimenko, Y.I., Ed.; IEEE: Piscataway, USA. NL. 2022 https://doi.org/10.1109/ELNANO54667.2022.9927041.
- Grishchenko, L.M.; Moiseienko, V.A.; Goriachko, A.M.; Malyshev, V.Y.; Mischanchuk, O.V.; Lisnyak, V.V.; Matushko, I.P.; Tsapyuk, G.G.; Trachevskiy, V.V.; Diyuk, V.E. Electromagnetic Microwave Absorption Performances of Plasma Brominated Carbon Fibers. In Proceedings of 41st IEEE International Conference on Electronics and Nanotechnology, ELNANO 2022, Kyiv,

Ukraine, 10–14 October 2022; Yakimenko, Y.I., Ed.; IEEE: Piscataway, NJ, USA, 2022. https://doi.org/10.1109/ELNANO54667.2022.9927037.

Disclaimer/Publisher's Note: The statements, opinions and data contained in all publications are solely those of the individual author(s) and contributor(s) and not of MDPI and/or the editor(s). MDPI and/or the editor(s) disclaim responsibility for any injury to people or property resulting from any ideas, methods, instructions or products referred to in the content.