An Electrochemical Sensor Based on Chitosan Molecularly Imprinted Polymers for the Selective Detection of Diphenylamine

Simona Sawan¹, Perla Nassif¹, Nicole Jaffrezic-Renault ^{2*}, Rita Maalouf ^{1*}



1 Department of Sciences, Faculty of Natural and Applied Sciences, Notre Dame University - Louaize, Zouk Mosbeh, Lebanon 2 Institut des Sciences Analytiques, Université de Lyon, 5, rue de la Doua, 69100 Villeurbanne, France.

* Corresponding authors: rita.maalouf@ndu.edu.lb , nicole.jaffrezic@univ-lyon1.fr



Lvon 1

Introduction

Diphenylamine (DPA) is a colorless derivative of aniline containing an amine with two phenyl groups. It has been employed as a rubber antioxidant, precursor in the synthesis of azo dyes, a solid fuel rocket propellent and an agrochemical product having strong antioxidant properties to treat superficial scalds in fruits such as apples and pears. Due to its limited ability to dissolve in water, it remains present in the fruit even after processing. As a result, DPA and its derivatives have the potential to be found in processed products as well as environmental water samples. Oral ingestion of DPA in certain levels has been known to cause several ailments including cancer. The European Union (EU) has placed DPA on its priority pollutant list, no longer authorizing its use. The maximum acceptable concentration range DPA is 5 to 10 mg.kg⁻¹ as suggested by the EU (91/414/EEC) committee.

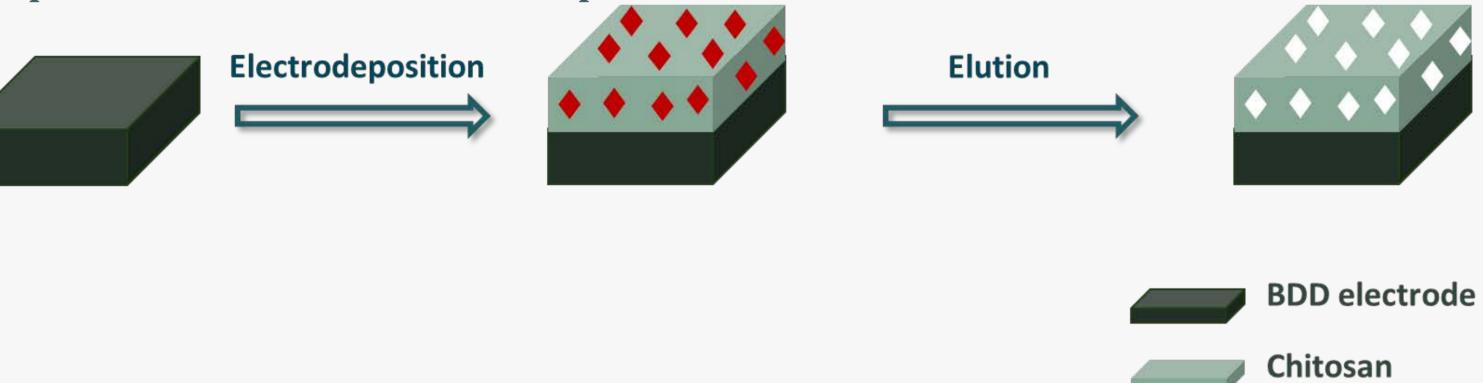
Objectives

- Synthesize molecularly imprinted polymers (MIPs) using chitosan for the detection of DPA
- Optimize synthesis conditions
- Characterize the synthesized MIP

Methodology

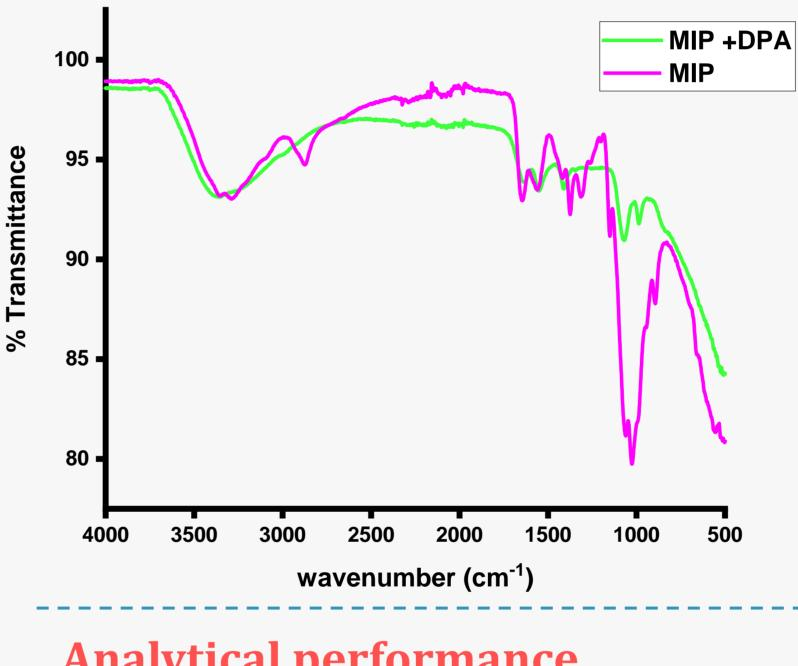
Assembly of the electrochemical sensor

- Electrodeposition was performed by mixing DPA and chitosan, using chronoamperometry at a potential of -1.1 V and a pH of 5.4.
- Elution was done using methanol/acetic acid (9:1) for 30 minutes under constant stirring.
- Non-imprinted polymers (NIP) were synthesized following the same procedure without the template.



• Assess the analytical performance of the sensor

Results **Characterization**



FTIR spectra of the synthesized MIP before and after the addition of DPA. The disappearance of the 2 over 3000 cm⁻¹ peaks and formation of 1 broad peak prove the formation of hydrogen bonds between chitosan and DPA.

Analytical performance

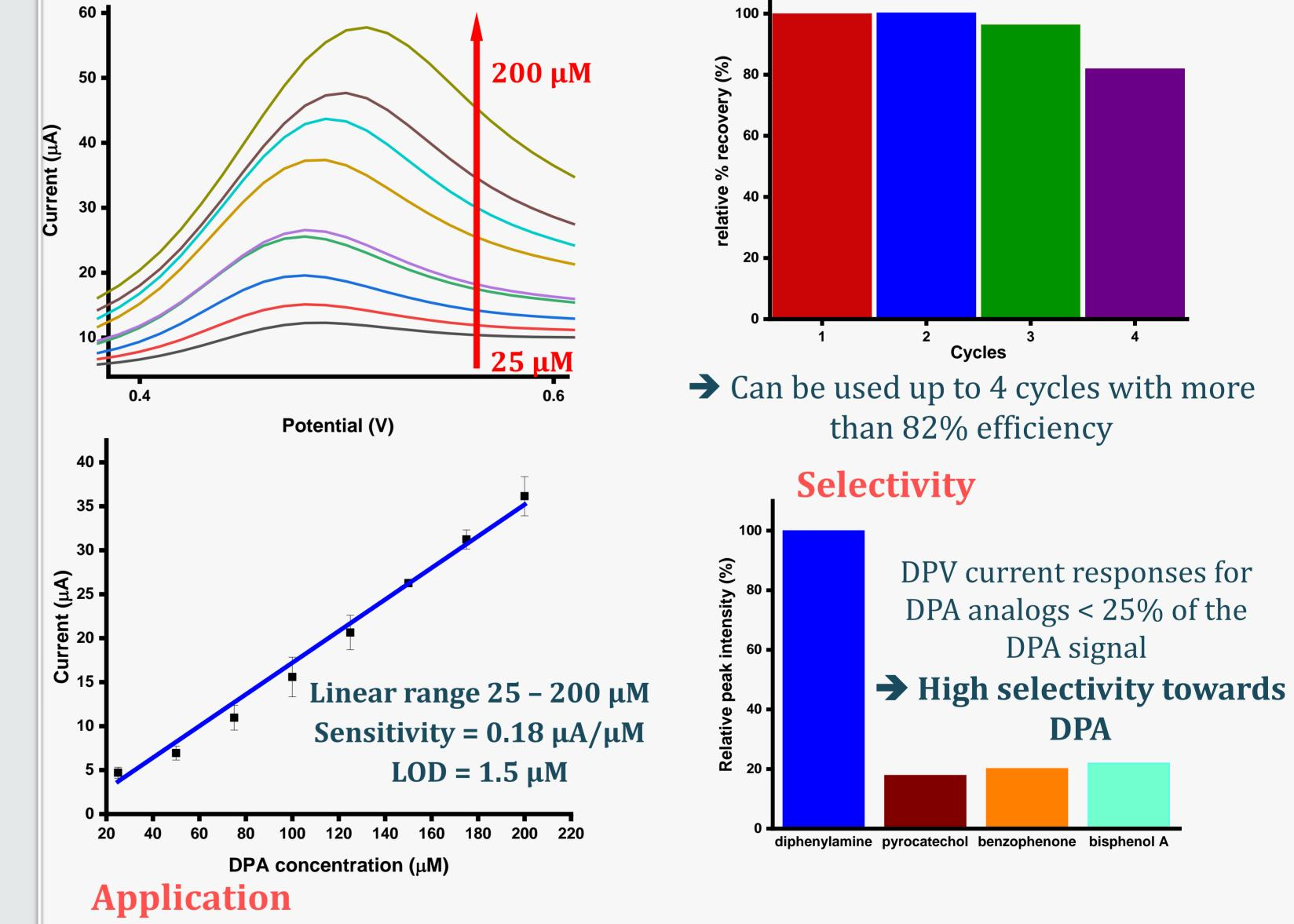
Stability

Electrochemical conditions

Diphenylamine

All electrochemical measurements were performed using a PalmSens4 in PBS buffer medium of pH 7.4. A conventional three electrode system was utilized.

| Working electrode: boron doped diamond (BDD) Counter electrode: Platinum Reference electrode: Ag/AgCl | Differential Pulse Voltammetry E pulse 0.2 V t pulse 0.02 s Scan rate 0.1 v/s | |
|---|--|--------------|
| | (True of the second sec | Current (uA) |



Time (s)

Chronoamperometry of electrodeposition of MIP on BDD electrode in PBS pH 7.4 at a potential of -1.1 V

Potential (V) Voltametric responses of MIP and NIP modified electrodes in 25 μM DPA in PBS pH 7.4

Optimization

| Variable | рН | [DPA] _{added} (µM) | Optimum value |
|--------------------------|-----|-----------------------------|----------------------|
| Deposition time | 7.4 | 50 | 15 min |
| Incubation time | 7.4 | 25 | 5 min |
| [DPA] _{initial} | 7.4 | 25 | 20 mM |

Applicability of the sensor was assessed using a spiked water sample. Results showed recoveries between 90 and 120%

Conclusions

- MIP was successfully electrodeposited on the BDD electrode
- Electrodeposition time, incubation time and DPA concentration were optimized
- The sensor showed a broad linear range and a good sensitivity and selectivity towards DPA with high stability

References

- Liu, Lingyu, et al. "An electrochemical sensor for diphenylamine detection based on reduced graphene oxide/Fe3O4-molecularly imprinted polymer with 1, 4-Butanediyl-3, 3'-bis-lvinylimidazolium dihexafluorophosphate ionic liquid as cross-linker." Polymers 10.12 (2018): 1329.
- 2. Granado, Vera LV, et al. "Thin-film electrochemical sensor for diphenylamine detection using molecularly imprinted polymers." Analytica Chimica Acta 809 (2014): 141-147.