

Physicochemical and sensory properties of high-fiber yogurt by regenerated pomelo albedo fiber

Kartika Sari Dewi¹, Nareekan Chaiwong¹, Sudarut Nadon¹, Auengploy Chailangka¹ and Yuthana Phimolsiripol^{1,2*}

1. Faculty of Agro-Industry, Chiang Mai University, Chiang Mai 50100, Thailand

2. Center of Excellence in Agro Bio-Circular-Green Industry, Chiang Mai University, Chiang Mai 50100, Thailand

*Correspondence: yuthana.p@cmu.ac.th

RATIONALE

This research aimed to develop high-fiber yogurt using dietary fiber from the regenerated pomelo albedo fiber (RPF).



Contains many nutrients, such as natural

RESULTS

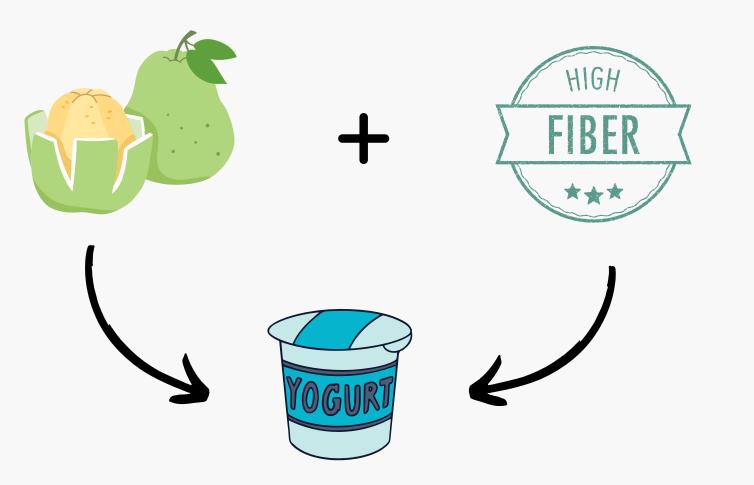
	Table 1. Effects of P	F per water and p	phosphoric acid	concentration (on WAI, WSI, %yie	eld and viscosity.
	PF per water (g/mL)	Phosphoric acid	WAI	WSI (%)	yield (%)	Viscosity (cP)
•	01:06	20	1.96 ± 0.01 ^e	6.50 ± 0.01^{b}	60.31 ± 0.49°	26.75 ± 0.07^{g}
	01:06	40	1.69 ± 0.01^{d}	2.94 ± 0.04^{a}	93.42 ± 0.77^{ef}	19.50 ± 0.07 d
:	01:06	60	1.42 ± 0.04^{bc}	9.52 ± 0.02°	89.72 ± 0.01^{d}	18.85 ± 0.07 ^c
	01:08	20	1.33 ± 0.04^{bc}	$6.80 \pm 0.04^{\circ}$	58.79 ± 0.18^{b}	21.60 ± 0.42^{f}
	01:08	40	2.31 ± 0.01^{f}	8.47 ± 0.01^{d}	92.22 ± 0.33 ^{ef}	14.20 ± 0.14^{a}
	01:08	60	1.09 ± 0.01^{b}	$6.74 \pm 0.06^{\circ}$	99.86 ± 0.25 ^g	16.75 ± 0.07 ^b
:	01:10	20	0.78 ± 0.07^{a}	11.25 ± 0.14 ^f	55.26 ± 1.06^{a}	14.85 ± 0.07 ^a
	01:10	40	1.52 ± 0.02^{d}	23.40 ± 0.06 ^g	88.12 ± 0.73^{d}	19.65 ± 0.07 ^d
:	01:10	60	1.40 ± 0.01^{bc}	<u>5.62 ± 0.06 ^b</u>	98.56 ± 0.28 ^g	19.90 ± 0.14 ^{de}



minerals, vitamins, pigments, polysaccharides, pectin, and fiber.

Mitigate hypertension, hyperlipidemia, hyperglycemia; lower blood lipids level and blood glucose.

High water holding capacity and could be used beneficially as a texture modifier.





Note: Values of mean \pm standard deviation, vertically different letters indicate significant differences (p \leq 0.05)

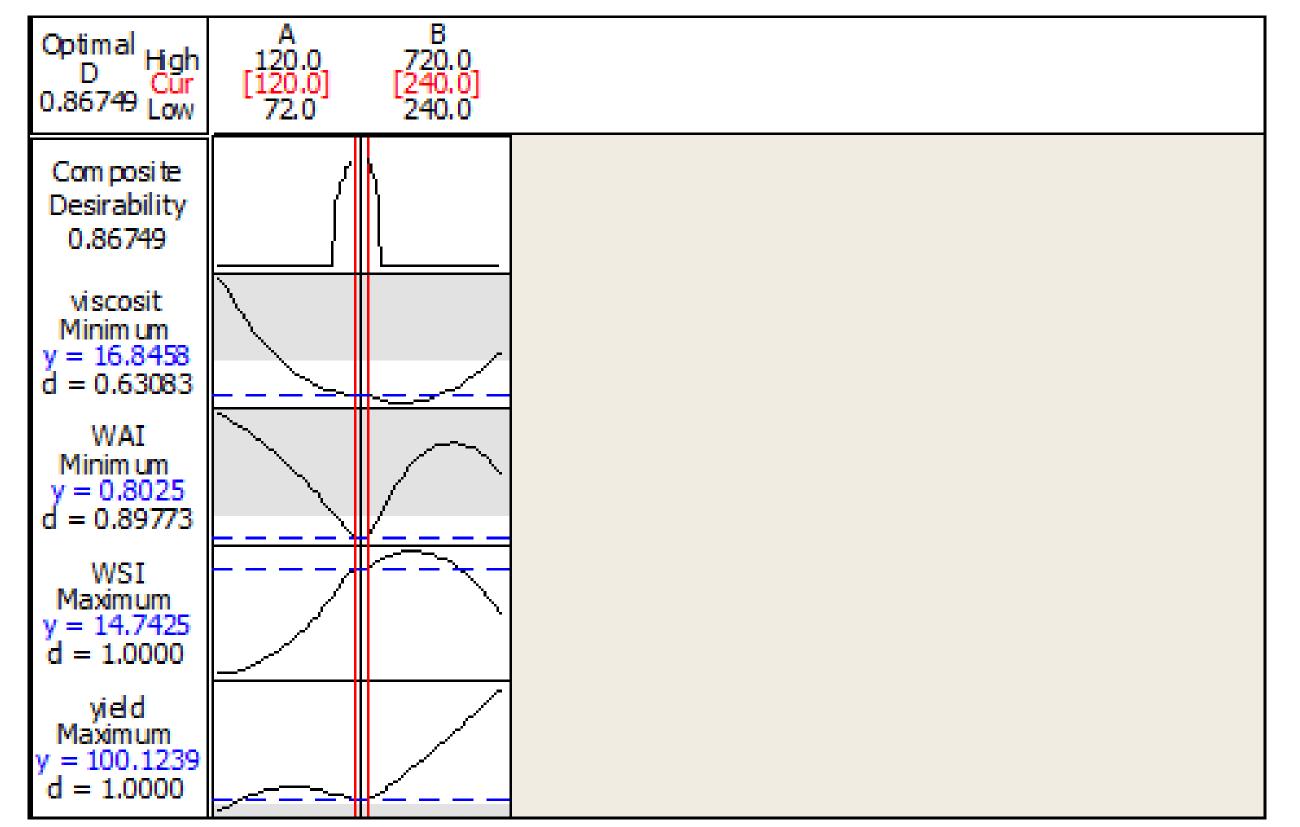
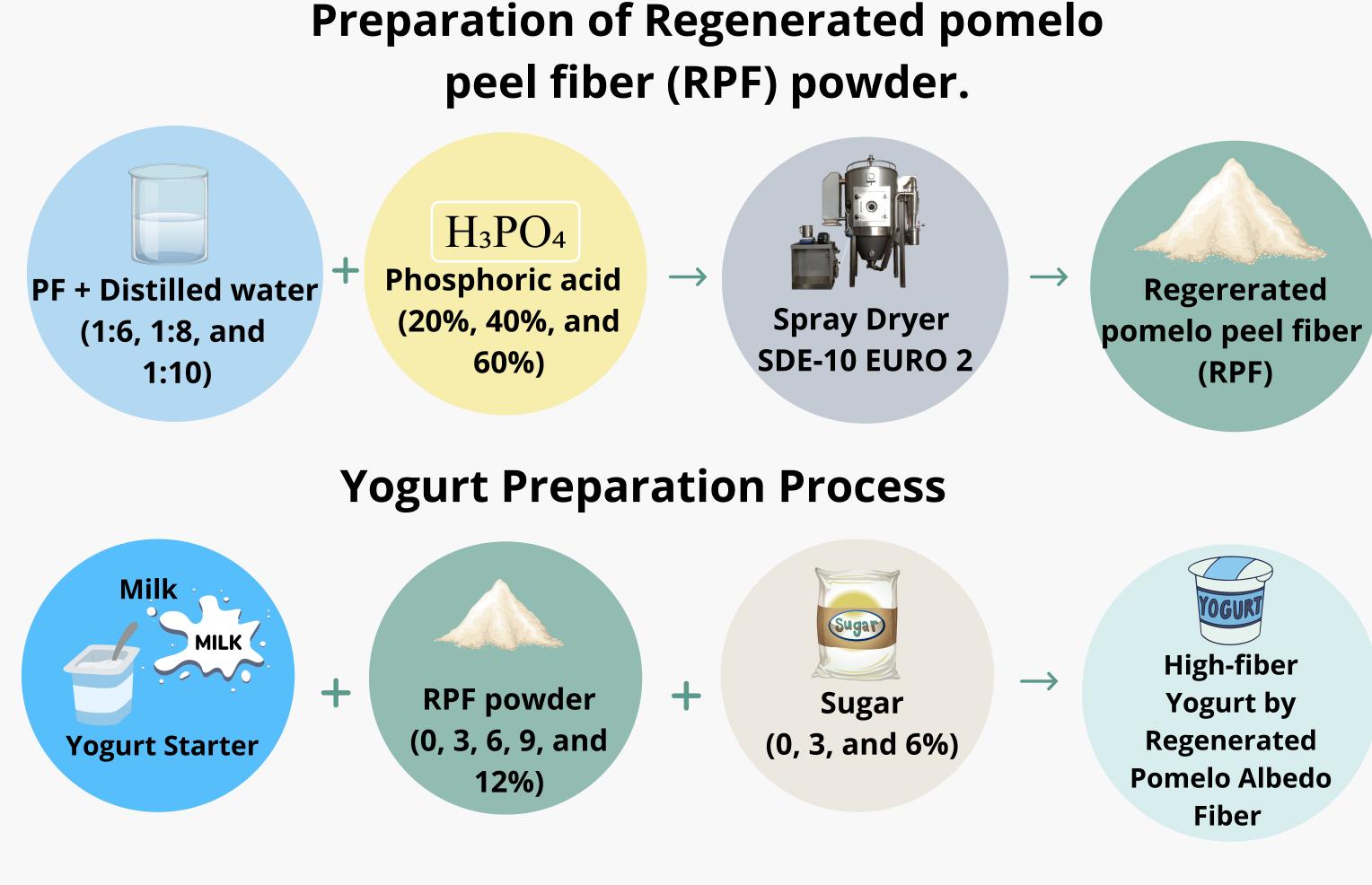


Figure 1. Optimization plot.



Product analysis:

+

Regarding the treatment, 1:10 ratio of PF per water, along with 0,78 WAI, 11.25 WSI, 55.26% yield and 14.85 cP gave the best result.

-	_	_	-	
Parameters				
Colour	Sour	Viscosity	Overall Liking	
6.2 ± 1.1 ^b	6.3 ± 0.9 ^a	6.3 ± 1.2 ^a	6.0 ± 1.3 ^a	
6.1 ± 1.4 ^b	5.9 ± 1.3 ^b	5.8 ± 1.4 ^c	5.7 ± 1.1 ^b	
6.4 ± 0.8^{a}	5.8 ± 0.9 ^c	5.9 ± 1.0 ^b	5.9 ± 0.9 ^{ab}	
6.5 ± 0.9^{a}	5.7 ± 1.0 ^{cd}	5.9 ± 1.1 ^{bc}	5.9 ± 1.1 bc	
6.3 ± 1.0^{ab}	4.7 ± 0.8 ^d	5.4 \pm 1.0 ^d	5.4 ± 0.9 b	
	6.2 ± 1.1^{b} 6.1 ± 1.4^{b} 6.4 ± 0.8^{a} 6.5 ± 0.9^{a}	ColourSour 6.2 ± 1.1^{b} 6.3 ± 0.9^{a} 6.1 ± 1.4^{b} 5.9 ± 1.3^{b} 6.4 ± 0.8^{a} 5.8 ± 0.9^{c} 6.5 ± 0.9^{a} 5.7 ± 1.0^{cd}	ColourSourViscosity 6.2 ± 1.1^{b} 6.3 ± 0.9^{a} 6.3 ± 1.2^{a} 6.1 ± 1.4^{b} 5.9 ± 1.3^{b} 5.8 ± 1.4^{c} 6.4 ± 0.8^{a} 5.8 ± 0.9^{c} 5.9 ± 1.0^{b} 6.5 ± 0.9^{a} 5.7 ± 1.0^{cd} 5.9 ± 1.1^{bc}	

Table 2. Consumer acceptance score for yogurt containing different RPF content with 3% sugar.

Note: Values of mean ± standard deviation, vertically different letters indicate significant differences (p≤0.05)

Table 3. The consumer acceptance score of developed yogurt.

Parameters	Score
White color of the product	6.9 ± 0.8
Aroma	7.0 ± 0.8
Sour taste	7.0 ± 1.0
Viscosity	6.8 ± 0.8
Overall liking	7.1 ± 0.8

Note: Values of mean ± standard deviation

Chemical and physical quality

The effect of RPF on yogurt

The consumers tend to give a higher score to the yogurt with 6% RPF and 3% sugar.

REFERENCES

Zhao, Y., Hou, Q., Zhuang, X., Wang, Y., Zhou, G., & Zhang, W. (2018). Effect of regenerated cellulose fiber on the physicochemical properties and sensory characteristics of fat-reduced emulsified sausage. LWT, 97, 157–163.

CONCLUSION

- The optimal ratio for making RPF is 1:10 of PF with distilled water along with 20% concentrated of phosphoric acid.
- The suitable quantity of RPF in yogurt products was 6% and a sugar content 3% accepted by the panelist.
- The developed yogurt contained more than 5 g of dietary fiber per 1 serving, which can be claimed as a high-fiber product as recommended by the FDA.