

01-30 November 2023 | Online

# Antibiofilm activity of Juglans regia L. extracts against waterborne isolates of *Pseudomonas aeruginosa*

Chaired by **Dr. Alfredo Berzal-Herranz** and **Prof. Dr. Maria Emília Sousa** 





#### Rashid Nawaz<sup>1</sup>, Fatima Ahsan<sup>1</sup>, <sup>\*</sup>Rabia Tanvir<sup>1</sup> and Muhammad Muddassir Ali<sup>2</sup>

<sup>1</sup>Institute of Microbiology (IOM), University of Veterinary and Animal Sciences (UVAS), Lahore 54000, Punjab, Pakistan <sup>2</sup>Institute of Biochemistry and Biotechnology (IBBT), University of Veterinary and Animal Sciences (UVAS), Lahore 54000, Pakistan

\* Corresponding author: rabia.tanvir@uvas.edu.pk; rabiatanvir@outlook.com



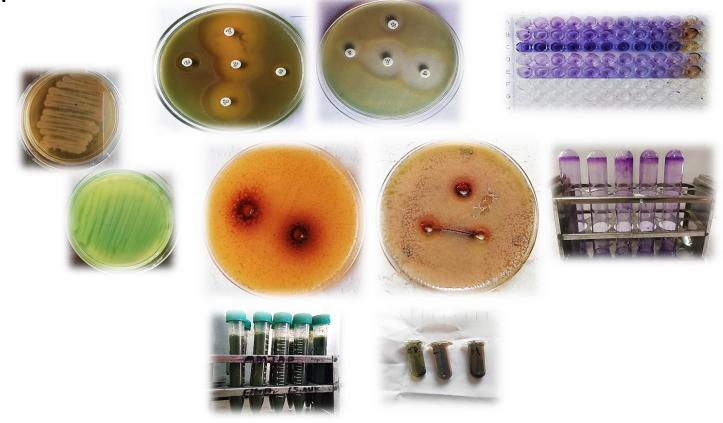


01-30 November 2023 | Online



# Antibiofilm activity of *Juglans regia* L. extracts against waterborne isolates of *Pseudomonas aeruginosa*

#### **Graphical Abstract**





01-30 November 2023 | Online



#### Abstract:

*Pseudomonas aeruginosa is* an opportunistic and nosocomial pathogen associated with respiratory tract infections. Due to the irrational use of antibiotics, *P. aeruginosa* has developed antibiotic resistance, resulting in increased morbidity and mortality rates. Medicinal plants of reported antibacterial activity can be alternatively used to treat its infections and do not result in resistance. The purpose of our study was to check for the antibiofilm potential of *Juglans regia* L. (*Persian walnut*) extracts against waterborne *P. aeruginosa*. The aqueous and methanol extracts were checked for antibacterial activity by agar well diffusion method. The biofilm formation assay carried out for the plant extracts gave MIC values of 3 and 5  $\mu$ g/ml for *P. aeruginosa* strains. The thin layer chromatography (TLC), revealed the active components in the form of two bands. Our study indicated that the native plants of Pakistan have bioactivity against biofilm-forming pathogens.

Keywords: Biofilm forming pathogens; Juglans regia; Persian walnut





# Introduction

- Plants are the traditional source for bioactive compounds
- About 80% of individuals from developed countries use traditional medicines made from such plants [1]
- Medicinal plants are the best source to obtain natural medicines as well as finding new ones [1]

[1] Priya Joy and Dr. D. Patric Raja Anti-Bacterial Activity Studies of *Jasminum grandiflorum* and *Jasminum sambac* Ethnobotanical Leaflets 12: 481-483. 2008.



01-30 November 2023 | Online

# Introduction (Cont.)

### Juglans regia

- Juglandaceae
- Common names: Persian walnut, English walnut, Madeira walnut

#### Uses

- Ethno veterinary plant
- Diarrhea, arthritis, asthma, skin disorders
- Endocrine diseases such as diabetes mellitus, anorexia

### **Bioactivity**

- Antibacterial
- Antifungal
- Anti-inflammatory [2]



Photo courtesy: Mr. Rashid Nawaz





01-30 November 2023 | Online



## **Results and discussion**

#### • Sub-culturing of water-borne P. aeruginosa

The strains of *P. aeruginosa* were isolated from water samples by membrane filtration method and were cultured on Cetrimide agar. The cultures were characterized through microscopy (Gram staining) and biochemical testing

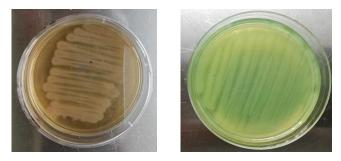


Photo courtesy: Mr. Rashid Nawaz



01-30 November 2023 | Online



## **Results and discussion (Cont.)**

#### • Antibiotic susceptibility profiling

The suceptibility and resistance patterns of waterborne *P. aeroginosa* isolates (N= 16) were determined against commonly prescribed antibiotics (CLSI standard 2020)



Photo courtesy: Mr. Rashid Nawaz





01-30 November 2023 | Online

## **Results and discussion (Cont.)**

CAZ=Ceftazidime, AZM= Aztreonam, MPM= Meropenem, GEN= Gentamycin

P. aeruginosa Isolates	Zone of inhibition in (mm)					
	CAZ	AZM	MPM	GEN		
PA - 01	13	14	16	6		
PA - 02	13	14	18	6		
PA - 03	12	13	17	9		
PA - 04	13	14	14	7		
PA - 05	13	15	18	9		
PA - 06	14	14	15	6		
PA - 07	28	26	40	16		
PA - 08	29	30	42	17		
PA - 09	30	30	44	15		
PA - 10	26	27	42	14		
PA - 11	13	14	12	6		
PA - 12	30	27	41	16		
PA - 13	26	31	43	15		
PA - 14	12	14	14	7		
PA - 15	30	28	40	14		
PA - 16	26	26	43	18		





## **Results and discussion (Cont.)**

• In vitro antimicrobial activity of J. regia extracts against MDR resistant waterborne isolates of P. aeruginosa

Extracts of J. regia showed bioactivity against MDR P. aeruginosa isolates (N=5)



Photo courtesy: Mr. Rashid Nawaz





01-30 November 2023 | Online

Sample		Isolates	Zone of inhibition (mm)		Sample		Isolates	Zone of inhibition (mm)	
J. regia Aqueous (cold)	PA-04	08	09±1.00	J. regia	Aqueous	PA-04	11	12±1.00	
		10 09			(hot)		12	-	
		PA-06	09	10±1.00			PA-06	10	10±1.00
		11					09		
	PA-08	10	11±1.00			PA-08	11	12±1.00	
		12	-				13	-	
	PA-11	13	12±1.00			PA-11	12	11±1.00	
		12					11	-	
		14					10	1	
	PA-14	09	09±1.00			PA-14	13	12±1.00	
		08					12	-	





01-30 November 2023 | Online

Sample		Isolates	Zone of inhibition (mm)	
J. tegia.	Methanol	PA-04	13	13 ±1.00
			12	-
		PA-06	12	11 ±1.00
			11	_
		PA-08	13	12 ±1.00
			12	-
		PA-11	10	10 ±1.00
			09	-
		PA-14	11	11 ±1.00
			12	_
			10	





01-30 November 2023 | Online

- Biofilm formation (Tube assay)
- Using the qualitative analysis with TSB + 2% glucose solution and staining with 0.1% (w/v) crystal violet
- Five biofilm forming waterborne *P. aeruginosa* strains were observed



Photo courtesy: Mr. Rashid Nawaz





01-30 November 2023 | Online

- Antibiofilm formation assay
- Biofilm formation was recorded through ELISA plate reader at 630nm absorbance
- Highest dilution of MDR isolates of *P. aeruginosa* resulted in biofilm formation
- Moderate formation of biofilm observed in the presence of *J. regia* extracts




Photo courtesy: Mr. Rashid Nawaz





01-30 November 2023 | Online

# **Results and discussion (Cont.)**

 Minimum inhibitory concentration (MIC) of *J. regia* extracts against biofilm forming *P. aeruginosa* strains

The MIC of J. regia extracts was determined by broth microdilution method

Serial no.	Plant	Plant Extract		MIC Value	Mean ±SE
		Aqueous	PA - 01	3.90	3.12± 0.47
		(cold)	PA - 02	3.906	
			PA - 03	1.953	
			PA - 04	3.906	
			PA - 05	1.953	
		Aqueous (hot)	PA - 01	7.182	5.21± 0.80
1	J. <u>regia</u>		PA - 02	3.906	
			PA - 03	7.182	
			PA - 04	3.906	
			PA - 05	3.906	
		Methanol	PA - 01	3.906	5.87± 0.80
			PA - 02	7.182	
			PA - 03	7.182	
			PA - 04	3.906	
			PA - 05	7.182	

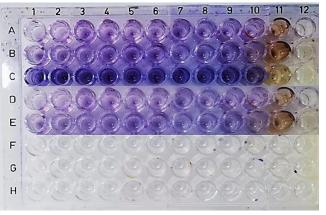


Photo courtesy: Mr. Rashid Nawaz



01-30 November 2023 | Online



# Conclusions

## J. regia leaves extracts

• Previously reported antibacterial and antibiofilm potential against clinical isolates of *P. aeruginosa* 

## Our study

- J. regia extracts possess activity against waterborne isolates of P. aeruginosa
- Showed antibiofilm activity

#### **Future exploration**

 Screening for quorum sensing genes in these isolates and also for resistance genes against prescribed antibiotics



01-30 November 2023 | Online



## Acknowledgments

Our sincere thanks to Prof. Dr. Aftab Ahmed Anjum, Director IOM, UVAS Lahore, for his support by making available the facilities in the institute