

## The 9th International Electronic Conference on Medicinal Chemistry (ECMC 2023) 01–30 November 2023 | Online

## Evaluation of markers of oxidative and nitrosative stress in the blood of patients with neuroendocrine tumors

Chaired by **Dr. Alfredo Berzal-Herranz** and **Prof. Dr. Maria Emília Sousa** 





#### Barbara Zyśk <sup>1,\*,†</sup>, Jagoda Skrzeszewska <sup>1,\*,†</sup>, Marlena Budek <sup>2</sup>, Karolina Szewczyk-Golec <sup>2</sup>

<sup>1</sup> Students Research Club of Medical Biology, Department of Medical Biology and Biochemistry, Faculty of Medicine, Ludwik Rydygier Collegium Medicum in Bydgoszcz, Nicolaus Copernicus University in Toruń, 24 Karłowicza St, 85-092 Bydgoszcz, Poland.

<sup>2</sup> Department of Medical Biology and Biochemistry, Faculty of Medicine, Ludwik Rydygier Collegium Medicum in Bydgoszcz, Nicolaus Copernicus University in Toruń, 24 Karłowicza St, 85-092 Bydgoszcz, Poland.

<sup>†</sup> These authors are equal contributors to this work and designated as co-first authors <sup>\*</sup> Correspondence: 296966@o365.stud.umk.pl (B.Z.), 305014@o365.stud.umk.pl (J.S.)





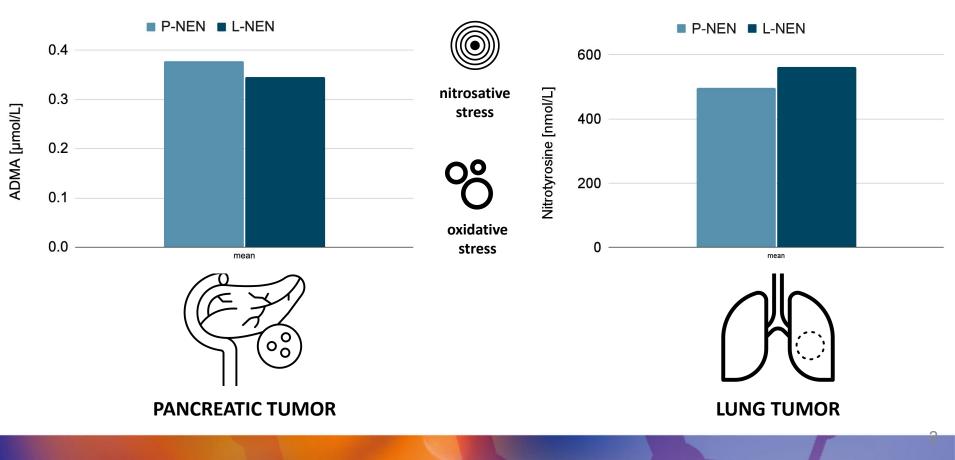
Faculty of Medicine Collegium Medicum in Bydgoszcz 1



01-30 November 2023 | Online



# Evaluation of markers of oxidative and nitrosative stress in the blood of patients with neuroendocrine tumors



#### **Graphical Abstract**



01-30 November 2023 | Online



#### Abstract:

Neuroendocrine neoplasms (NENs) are tumors arising from cells of the endocrine and nervous systems, found in various organs. Both nitrotyrosine and asymmetric dimethylarginine (ADMA) have significant effects on carcinogenesis, inducing oxidative and nitrosative stress and changes in proteins, lipids, and DNA. This study aimed to assess nitrotyrosine and ADMA levels in NEN patients based on tumor location, potentially improving diagnostic and therapeutic approaches.

Participants were divided into two subgroups, each with 10 patients. The first subgroup had pancreatic NENs (P-NENs), and the second had lung NENs (L-NENs). Venous blood samples were collected and processed to obtain blood serum. Nitrotyrosine and ADMA levels were measured using enzyme-linked immunosorbent assay (ELISA) tests. Results are presented as mean values with ± standard error of the mean (SEM). A *p*-value less than 0.05 was considered statistically significant.

In the P-NEN group, nitrotyrosine averaged 495.888  $\pm$  105.538 nmol/L, while the L-NEN group had levels of 561.587  $\pm$  158.929 nmol/L. The ADMA concentration was 0.378  $\pm$  0.027 µmol/L in the P-NEN patients and 0.346  $\pm$  0.013 µmol/L in the L-NEN group. Statistical analysis revealed no significant differences between the two groups for both analytes. Based on current findings, tumor location does not significantly impact nitrotyrosine and ADMA levels in NEN patients. Further research with larger, diverse samples may offer valuable insights into their relationship, potentially enhancing NEN diagnostic and therapeutic approaches.

Keywords: biomarkers, neuroendocrine neoplasms, nitrosative stress, oxidative stress





01-30 November 2023 | Online

## Introduction

Neuroendocrine neoplasms (NENs) are tumors originating from cells of both the endocrine and nervous systems and can develop in a variety of organs throughout the body. NENs account for about 0.5% of all cancers. Both nitrotyrosine and asymmetric dimethylarginine (ADMA) have significant effects on carcinogenesis. Studies show that reactive intermediates may undergo numerous chemical modifications, forming a number of chemical derivatives that induce oxidative and nitrosative stress and changes in proteins, lipids, and DNA.



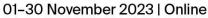
01-30 November 2023 | Online



## **Introduction - materials and methods**

This study involved 20 patients with NENs. The participants were divided into two subgroups, with 10 patients in each group. The first subgroup comprised patients with pancreatic NENs (P-NENs), while the second subgroup included patients with lung NENs (L-NENs). Venous blood samples were collected and processed in the laboratory to obtain blood serum. Nitrotyrosine and ADMA levels were measured using ready-to-use enzyme-linked immunosorbent assay (ELISA) tests. The results are presented as mean values with  $\pm$  standard error of the mean (SEM). A *p*-value of less than 0.05 was considered statistically significant.







## Introduction - characteristics of the study participants

Anthropometric characteristic of the patients with pancreas and lung cancer divided according to the localization of the tumor. Each value is mean ± SEM.

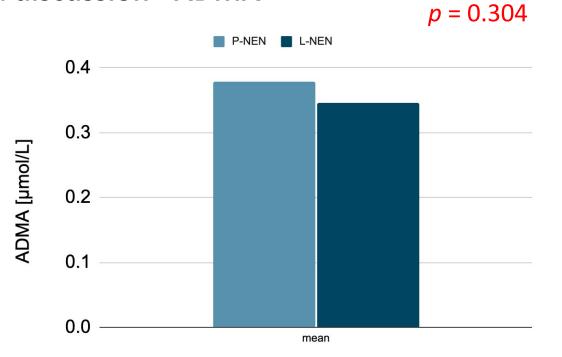
|                          | P-NEN        | L-NEN        | <i>p</i> -value |
|--------------------------|--------------|--------------|-----------------|
| n                        | 10           | 10           |                 |
| Sex (f/m)                | 6/4          | 5/5          | 0.673320        |
| Age [yrs]                | 63.5 ± 3.76  | 56.5 ± 2.86  | 0.966692        |
| Body mass [kg]           | 84.50 ± 1.22 | 80.50 ± 3.67 | 0.351104        |
| Height [cm]              | 171.4 ± 2.01 | 173.0 ± 2.71 | 0.503448        |
| BMI [kg/m <sup>2</sup> ] | 28.05 ± 0.73 | 26.35 ± 1.45 | 0.765857        |



01-30 November 2023 | Online



#### **Results and discussion - ADMA**



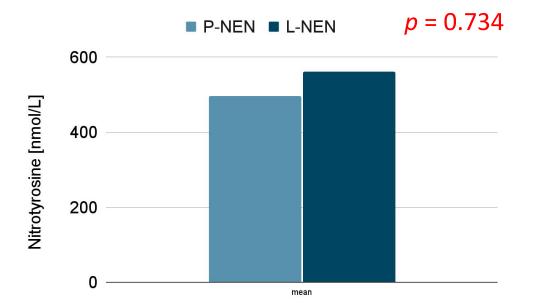
| ADMA [µmol/L] | P-NEN | L-NEN | <i>p</i> -value |
|---------------|-------|-------|-----------------|
| Mean          | 0.378 | 0.346 | 0.304           |
| SEM           | 0.027 | 0.013 |                 |



01-30 November 2023 | Online




## **Results and discussion - nitrotyrosine**



| Nitrotyrosine [nmol/L] | P-NEN   | L-NEN   | <i>p</i> -value |
|------------------------|---------|---------|-----------------|
| Mean                   | 495.888 | 561.587 | 0.734           |
| SEM                    | 105.538 | 158.929 |                 |







#### Conclusions

Based on the current findings, it can be concluded that the location of the tumor does not significantly influence the levels of nitrotyrosine and ADMA in patients with NENs. Despite the lack of significant differences observed in this study, further research with larger sample sizes and more diverse patient populations may provide valuable insights into the relationship between nitrotyrosine, ADMA, and NENs. These additional studies could potentially contribute to the development of improved diagnostic and therapeutic approaches for patients with suspected NENs.



01-30 November 2023 | Online



## Acknowledgments

This research was funded by the Ludwik Rydygier Collegium Medicum in Bydgoszcz, Nicolaus Copernicus University, Poland, grant number AKRS.480.3.9.2022.



Collegium Medicum in Bydgoszcz



01-30 November 2023 | Online



## References

- Bandookwala, M.; Sengupta, P. 3-Nitrotyrosine: A Versatile Oxidative Stress Biomarker for Major Neurodegenerative Diseases. Int. J. Neurosci. 2020, 130, 1047–1062, doi:10.1080/00207454.2020.1713776.
- Sydow, K.; Münzel, T. ADMA and Oxidative Stress. Atheroscler. Suppl. 2003, 4, 41–51, doi:10.1016/S1567-5688(03)00033-3.
- Nakazawa, H.; Fukuyama, N.; Takizawa, S.; Tsuji, C.; Yoshitake, M.; Ishida, H. Nitrotyrosine Formation and Its Role in Various Pathological Conditions. Free Radic. Res. 2000, 33, 771–784, doi:10.1080/10715760000301291.
- Inzani, F.; Petrone, G.; Rindi, G. The New World Health Organization Classification for Pancreatic Neuroendocrine Neoplasia. Endocrinol. Metab. Clin. North Am. 2018, 47, 463–470, doi:10.1016/j.ecl.2018.04.008.
- Lamberts, S.W.J.; Hofland, L.J.; Nobels, F.R.E. Neuroendocrine Tumor Markers. Front. Neuroendocrinol. 2001, 22, 309–339, doi:10.1006/frne.2001.0218.