Protein Nanospheres as Carriers for Active Substances

Magdalena Bańkosz¹, Katarzyna Sala¹, Wojciech Bańkosz², Magdalena Kędzierska³, Bożena Tyliszczak¹

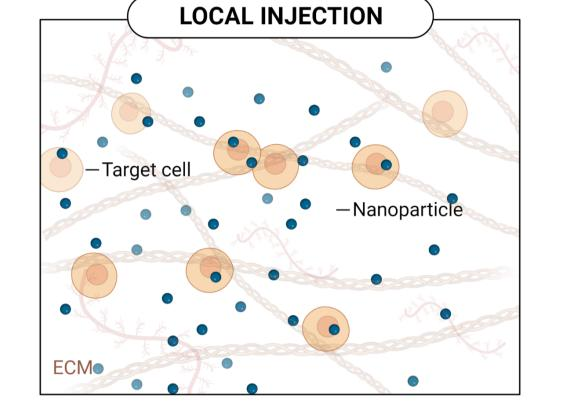
¹Cracow University of Technology, Faculty of Materials Engineering and Physics, Department of Materials Engineering ²Cracow University of Technology, Faculty of Electrical and Computer Engineering, Department of Automation and Computer Science ³Department of Chemotherapy, Medical University of Lodz, Copernicus Memorial Hospital of Lodz, 90-549 Lodz, Poland

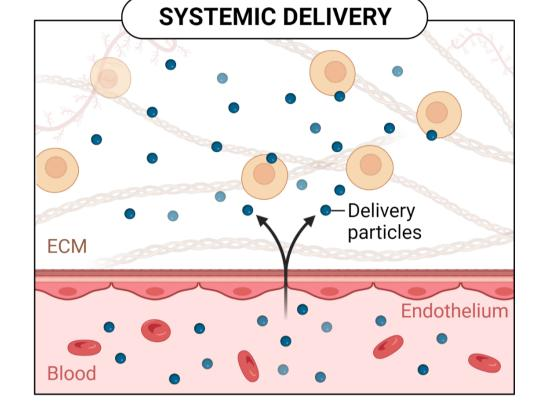
INTRODUCTION RESULTS Protein nanospheres have attracted considerable attention in Nanoparticle the field of drug delivery and therapeutics due to their solution Nanoparticle solution

remarkable potential as carriers of active agents. These nanoscale structures, composed mainly of biocompatible proteins, offer a versatile platform for encapsulating and delivering a wide range of therapeutic agents, including drugs, peptides and nucleic acids. The goal of the prject was to explore the role of protein nanospheres as drug carriers, covering their fabrication methods, properties and diverse applications. One of the key advantages of protein nanospheres is their ability to protect and stabilize encapsulated substances, increasing their bioavailability and pharmacokinetic profiles. Various methods of engineering protein nanospheres, such as self-organization and chemical modification, allow precise control over their size, shape and drug release kinetics. Moreover, the study addresses to the challenges of delivering drugs based on protein nanospheres, including stability concerns and scaling issues. Nevertheless, their tremendous potential to advance personalized medicine and improve therapeutic outcomes makes protein nanospheres an attractive area of research in drug delivery.


MATERIALS AND METHODS

The study covers both its structure, composition and manufacturing method. Chemically, the carriers consist of natural ingredients, are characterized only bv biocompatibility and excellent ability to bind to drug substances. The form of the carriers allows for controlled delivery of precise doses of drugs. The combination of protein carriers with hydrogel material provides a multifunctional action reducing the need for simultaneous application of multiple preparations. The designed method is economical, requiring little energy and raw materials. In turn, the obtained product is an innovative natural carrier, which can find wide application in therapies for dermatological diseases.











SUMMARY

The developed invention has a wide application in the treatment of dermatological diseases with particular emphasis on skin cancer. The use of protein carriers allows controlled delivery of the active substance to the tumor site. The effect is to increase the therapeutic effect of cytostatic drugs without increasing their dosage or frequency of administration. The developed carriers can find application in any type of anticancer therapy and other skin diseases. Due to the form of an easy-to-apply patch, they will also be ideal for applications with higher mobility that are challenging (e.g., on the elbow bends).

This research was carried out within the SMART-MAT Functional Materials Science Club of the Faculty of Materials Engineering and Physics of Cracow University of Technology as part of the 3rd edition of the program "Student" research clubs create innovation" through the project titled "Transdermal systems in targeted therapy of skin cancer" financed by the Ministry of Science and Higher Education (grant no: SKN 157/568410/2023)



Cracow University of Technology Faculty of Materials **Engineering and Physics**





MEDICA



Studenckie Koła Naukowe Tworzą









