

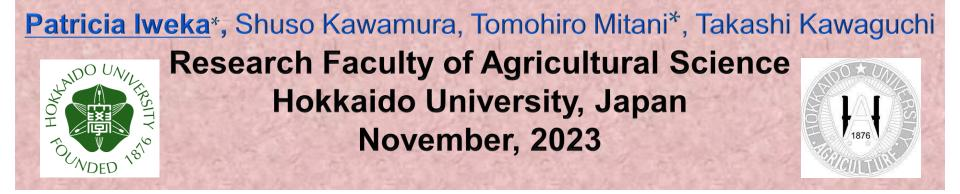
The 10th International Electronic Conference on Sensors and Applications

MDPI

sensors

15–30 November 2023 | Online

Cow Milk Quality Determination Using Near-infrared Spectroscopic Sensing System for Smart Dairy Farming









Herd management

Extensive dairy farmers manage their livestock in groups

Individual cow management

Monitoring the information of each cow is necessary for the production of high-quality milk

Dairy farmers have very strong need for a system to measure milk quality of individual cow during milking




Develop..

Novel near-infrared spectroscopic sensing system for milk quality determination during milking



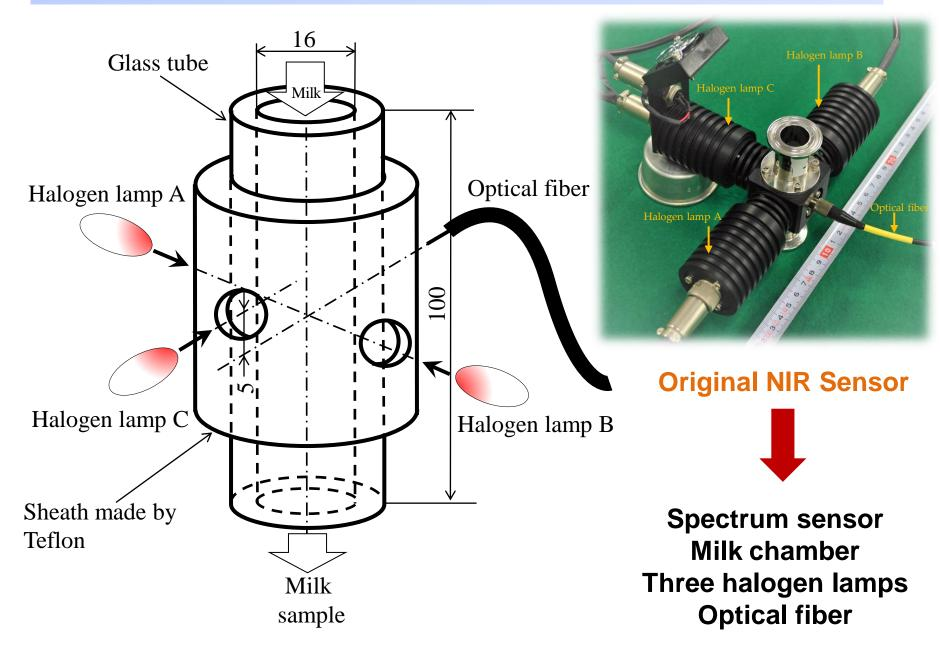


Test Equipment



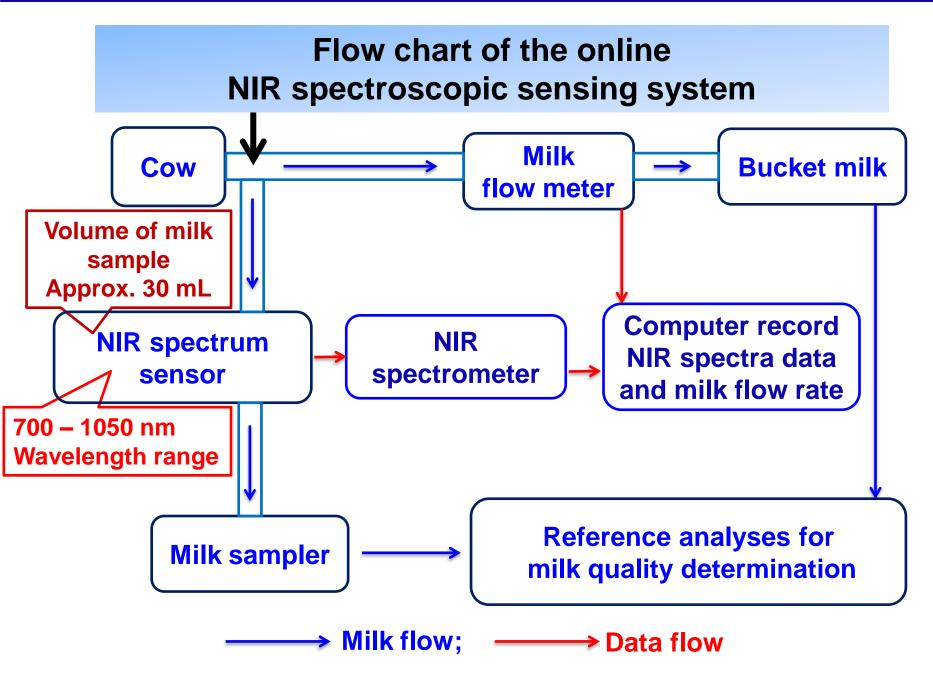
Online real-time near-infrared spectroscopic sensing system

Schematic diagram of the optical system



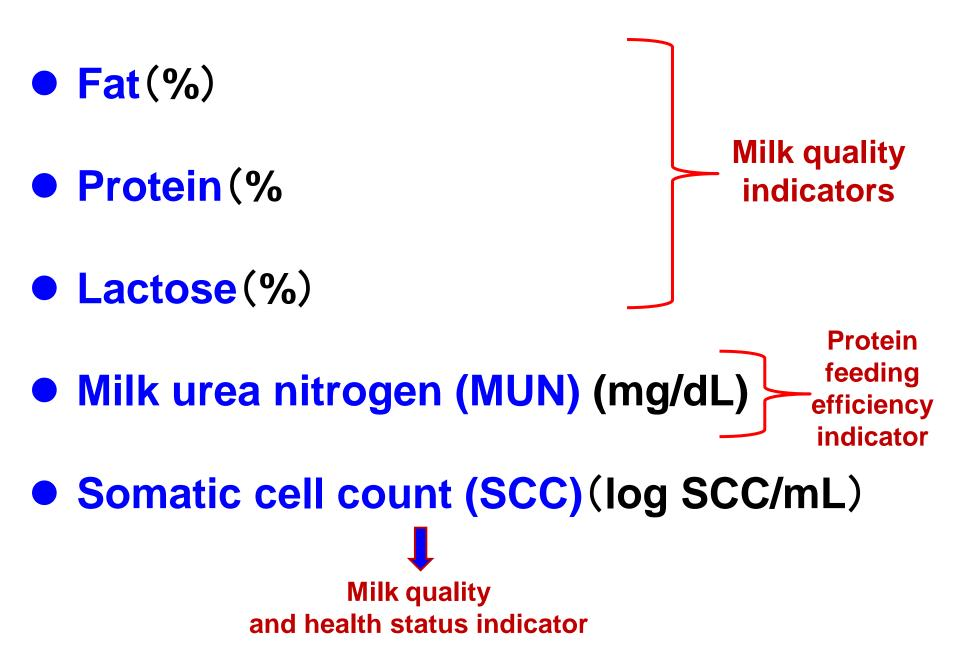


Methodology











Reference analyses

 Milkoscan instrument was used to measure milk fat, protein, lactose, and SNF
Fossomatic instrument was used to measure the somatic cell count (SCC) of the raw milk of 2 Holstein cows

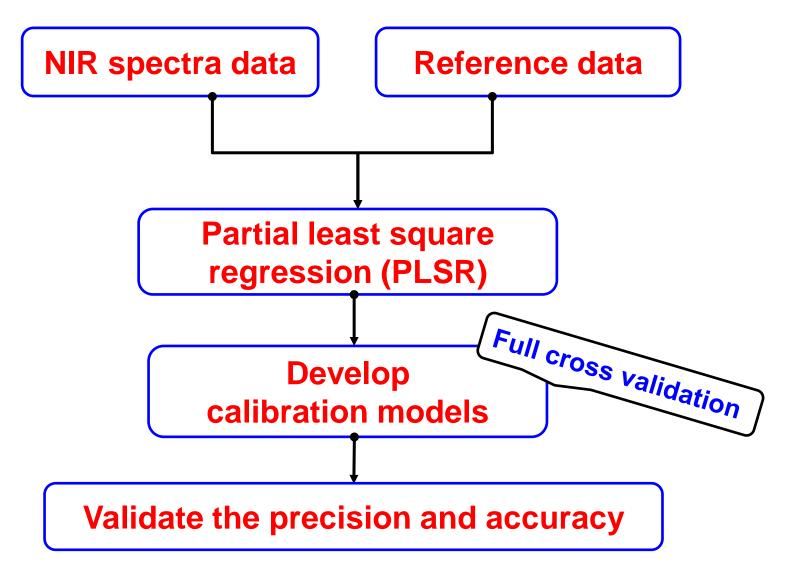


Reference analysis was carried out by Hokkaido Dairy Milk Recording and Testing Association



Chemometric analyses

All samples data set was used to develop calibration models

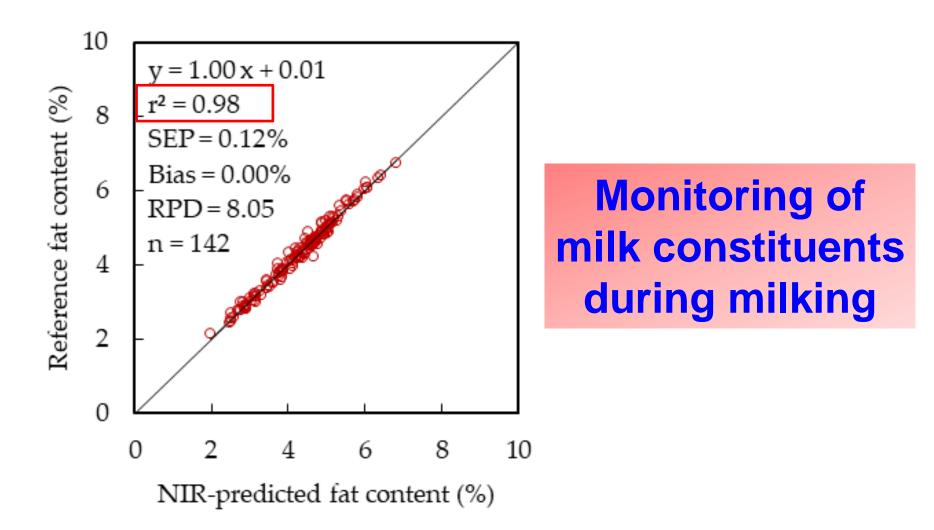




Validation statistics of NIRS sensing system for the determination of cow milk quality

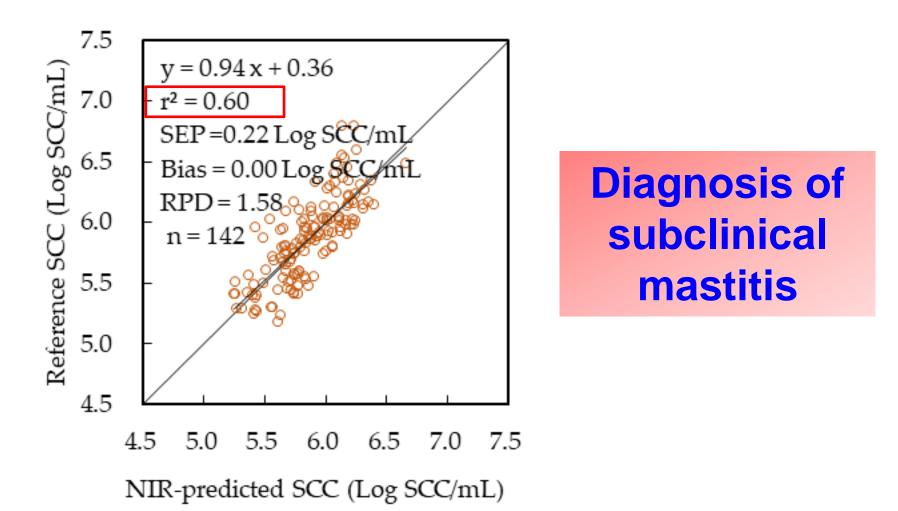
Milk quality indicators	n	Range	R ²	SEP	Bias	RPD
fat (%)	142	2.1-6.8	0.98	0.12	0.00	8.05
Protein (%)	142	3.3-3.8	0.92	0.03	0.00	3.58
Lactose (%)	142	3.9-4.7	0.70	0.09	0.00	1.83
MUN (mg/dL)	142	8.9-13.8	0.45	0.60	0.10	1.35
SCC (log SCC/mL)	142	5.2-6.8	0.60	0.22	0.00	1.58

High and sufficient levels of precision and accuracy



The accuracy of the NIR spectroscopic sensing system used in this study was very high

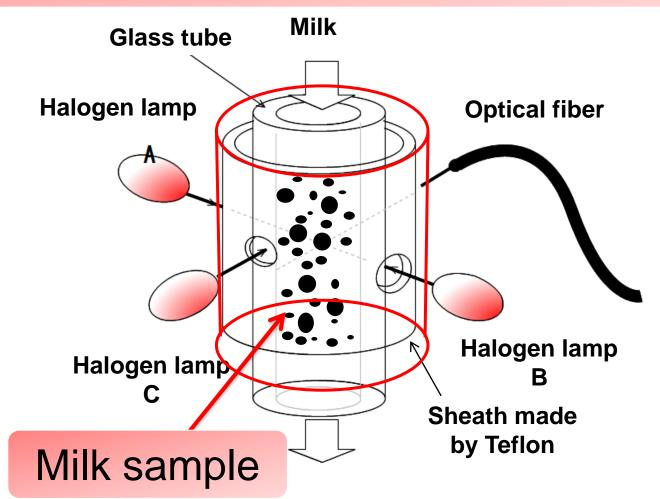
Results and Discussion



The precision and accuracy for predicting somatic cell count (SCC) was sufficient

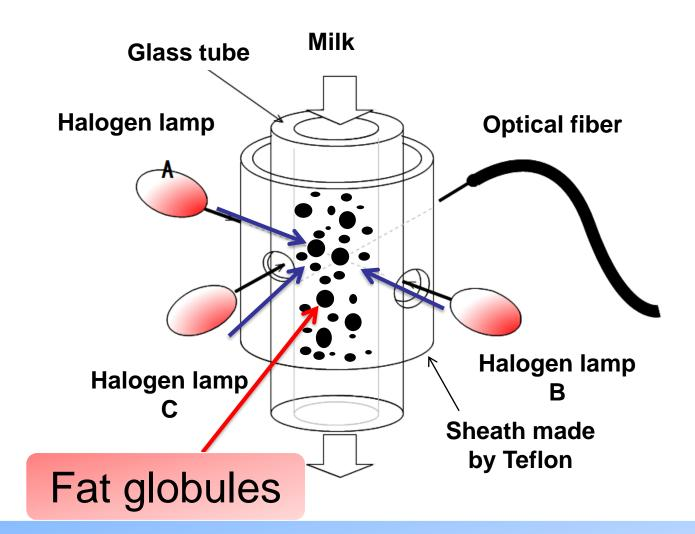


Cylindrical structure of NIR spectrum sensor



Reduce the effect of air bubbles and fluctuation in milk flow

NIR spectrum sensor



NIR sensor accurately captured NIR light most especially by fat content



Discussion

The precision and accuracy for determining milk fat, protein, lactose, MUN, and SCC was sufficiently high

Reasons

NIR spectroscopic sensing system:

- Cylindrical structure of the NIR sensing system
- Three halogen lamps were used
- Exposure time (200 msec)
- Increased repetition times (10 times)







NIR sensing system developed could be used for on-line real-time measurement of

fat, protein, lactose, MUN, and SCC during milking with sufficient precision and accuracy









• Meet the requirement of dairy farmers and veterinarians



Rapid feedback control for upgrading dairy farm (individual cow) management

- Relieve dairy farmers of poor cow milk production and economic losses
 - Application of NIR sensing system



Further studies..

Practical application of NIR sensing system to determine the milk quality of individual cow during milking







Dr. Patricia Iweka, Hokkaido University



Hokkaido University Dairy Barn, Japan





Professor Shuso Kawamura, Hokkaido University



Professor Tomohiro Mitani, Hokkaido University



National Agriculture and Food Research Organization

