



Proceeding Paper Regioselective Synthesis of Spiro-Oxindoles by Ruthenium Catalyzed Metathesis Reaction ⁺

Pradip Debnath

Department of Chemistry, Maharaja Bir Bikram College, Agartala, Tripura 799004, India; pradipchem78@gmail.com; Tel.: +91-381-2526607; Fax: +91-381-2516728

+ Presented at the 27th International Electronic Conference on Synthetic Organic Chemistry (ECSOC-27), 15– 30 November 2023; Available online: https://ecsoc-27.sciforum.net/.

Abstract: Spiro-oxindoles are important heterocyclic motifs found in various alkaloids and many of which exhibited pharmacological properties. Due to the remarkable biological activity of spiro-oxindoles, significant effort has been paid towards the synthesis of substituted spirooxindoles. In this paper, the preliminary results towards the synthesis of 3,3'-spiro pentacyclo-oxindole derivatives by the ring-closing metathesis of 3,3-diallyl oxindoles has been reported. The ring-closing metathesis reaction proceeded smoothly with Grubb's catalyst-I (2 mol%) in toluene at room temperature. The desired products, 3,3'-spiro pentacyclo-oxindoles were obtained in good to excellent yields under standard reaction conditions.

Keywords: oxindole; 3,3'-diallyl indoles; spirocyclo-oxindoles; ring-closing metathesis; grubb's catalyst

Introduction

Indoles and its annulated derivatives are very important heterocyclic compounds found a variety natural products [1] and several of which exhibited remarkable biological activities including antimalarial, anti-inflammatory, antiasthmatic, antibacterial, antihypertensive, anti-cancer and tyrosine kinase inhibiting agents [2]. Spirocycloxindoles also have wide applications in medicinal chemistry and pharmacological fields.^[3] Several functionalized spirocycloalkyloxindoles has been used as an active intermediate for the preparation of complex molecules of biological interest [4]. This core moiety is the basic skeleton of various natural alkaloids including coerulescine, horsfiline, welwitindolinone A, spirotryprostatin A, elacomine, alstonisine, surugatoxin, etc [5]. Due to the remarkable biological activity of spiro-oxindoles, significant effort has been paid towards the synthesis of substituted spirooxindole derivatives [4,6]. However, application of ring closing metathesis [7] for the synthesis of spirocyclo-oxindole derivatives has not been reported.

During the last decades, the ring-closing metathesis (RCM) reactions have been widely used as a synthetic tool for the construction of a great variety of carbo- and heterocyclic systems [8]. The RCM has been considered as a highly effective and practical method in organic synthesis. In our previous works [9], we have reported the synthesis of some annulated heterocycles by RCM using ruthenium carbene catalyst-I and **II** (Figure 1) [10]. In this paper, we reported the preliminary results of the ring closing metathesis reaction involving indole moiety. The ring-closing metathesis reaction of 3,3-diallyl oxindoles leading to 3,3'-spiro pentacyclo-oxindole derivatives with 2 mol% of Grubb's catalyst-I in toluene solvent. The required starting materials 3,3-diallyl oxindoles were prepared by the simple alkylation of oxindoles with allyl bromide in the presence of NaH at room temperature.

Citation: Debnath, P. Regioselective Synthesis of Spiro-Oxindoles by Ruthenium Catalyzed Metathesis Reaction. **2023**, *14*, x. https://doi.org/10.3390/xxxxx

Academic Editor(s):

Published: 15 November 2023



Copyright: © 2023 by the authors. Submitted for possible open access publication under the terms and conditions of the Creative Commons Attribution (CC BY) license (https://creativecommons.org/license s/by/4.0/).

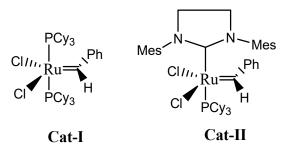
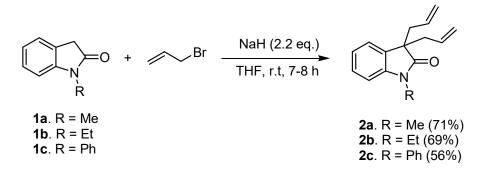


Figure 1. Structures of Grubb's catalysts)

Figure 1.

Result and Discussion

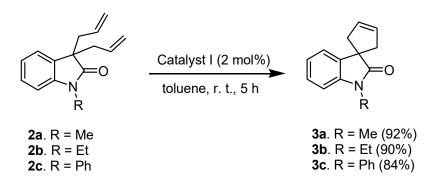
We have chosen 3,3-diallyl oxindoles (2) as starting materials for the preparation of 3,3'-spiro pentacyclo-oxindoles. The simple alkylation of oxindoles with allyl bromide in the presence of NaH at room temperature to give the requisite starting materials 3,3'-diallyl oxindoles (Scheme 1).



Scheme 1. Preparation of 3,3-diallyl N-subsitituted 2-oxindoles.

Scheme 1.

To examine the feasibility of the metathesis approach, we attempted the ring closing metathesis (RCM) reaction of diene **2a** with 2 mol% of catalyst-I. The RCM on diene **2a** with 2 mol% of catalyst-I in CH₂Cl₂ at room temperature under nitrogen atmosphere led to 3,3'-spiro pentacyclo-oxindole (**3a**) in poor yield (37%). The use of 5-mol% of catalyst did not improve the yield of the product to any appreciable extent. However, the yield of the product was found to be raised to 92% by conducting the reaction in toluene at room temperature (Scheme 2). Heating of the reaction at 60 °C led to considerable decomposition of the starting materials. The ring-closing metathesis reactions with compounds **2b** and **2c** were also proceeded smoothly with 2 mol% of Grubb's catalyst-I in toluene solvent at room temperature. All the reactions were completed in 5h and provided high yield of spiro oxindole derivatives.



Scheme 2. Ring-closing metathesis of diallyl indoles.

Scheme 2.

Conclusions

In conclusion, we have carried out the ring closing metathesis of 3,3-diallyl oxindoles with Grubb's first generation catalyst for the synthesis of 3,3/-spirocyclic oxindoles. The reaction occurred smoothly at room temperature in short reaction of time.

Experimental

Melting points of the newly synthesized compounds were determined in open capillaries and are uncorrected. ¹H NMR (400 MHz) spectra were recorded on a Bruker DPX-400 spectrometer in CDCl₃ solvent with TMS as internal standard. Silica gel [(60–120 mesh), Spectrochem, India] was used for chromatographic separation. Pre-coated Aluminum plate [Merck(India)] is used for thin layer chromatography

Procedure for the preparation of compound 2a:

A mixture of *N*-methyl 2-oxyindole **1** (0.500 gm, 3.40 mmol), allyl bromide (2.5 eq., 8.5 mmol), NaH was stirred in dry THF (20 mL) for 7 h at room temperature. The reaction mixture was quenched with water and resulted mixture was extracted with CH₂Cl₂ ($3 \times 10 \text{ mL}$). The combined CH₂Cl₂ extract was washed with water and dried (MgSO₄). The residual mass after removal of CH₂Cl₂ was subjected to column chromatography over silica gel (60–120 mesh) using petroleum ether:ethyl acetate (9:1) as eluent to give compounds **2a**.

Compound 2a.

Yield: 71 %; colourless solid; ¹H NMR (CDCl₃, 400 MHz): δ_H = 2.51-2.62 (m, 4H), 3.74 (s, 3H), 4.83 (d, *J* = 10.1 Hz, 2H), 4.99 (d, *J* = 17.0 Hz, 2H)), 5.30-5.41 (m, 2H), 6.79 (d, *J* = 7.7 Hz, 1H), 7.17 (t, *J* = 7.1 Hz, 1H), 7.16-7.26 (m, 2H) ppm; MS: *m*/*z* for C₁₅H₁₇NO: 227 [M⁺].

Compound 2b.

Yield: 69 %; colourless solid; ¹H NMR (CDCl₃, 400 MHz): δ_H = 1.19 (t, *J* = 7.2 Hz, 3H), 2.49-260 (m, 4H), 3.71 (q, *J* = 7.2 Hz, 2H), 4.86 (d, *J* = 10.2 Hz, 2H), 4.97 (d, *J* = 16.9 Hz, 2H)), 5.32-5.42 (m, 2H), 6.81 (d, *J* = 7.76 Hz, 1H), 7.03 (t, *J* = 7.5 Hz, 1H), 7.19 (d, *J* = 7.3 Hz, 1H), 7.22-7.24 (m, 1H) ppm; MS: *m*/*z* for C₁₆H₁₉NO: 241 [M⁺].

Compound 2c.

Yield: 56 %; colourless solid; ¹H NMR (CDCl₃, 400 MHz): δ_H = 2.49-2.60 (m, 4H), 4.81 (d, *J* = 10.1 Hz, 2H), 4.98 (d, *J* = 17.0 Hz, 2H)), 5.29-5.40 (m, 2H), 6.70 (d, *J* = 7.2 Hz, 1H), 7.13-7.18 (m, 3H), 7.77-7.33 (m, 3H), 7.41-7.43 (m, 1H) ppm; MS: *m*/*z* for C₂₀H₁₉NO: 289 [M⁺].

Typical Procedure for the Enyne RCM:

The Grubb's catalyst-I (2 mol%) was added to a magnetically stirred solution of **2a** (114 mg, 0.5 mmol) in dry toluene (2 mL) under N₂ atmosphere. The reaction mixture was stirred at room temperature for 5 h. After completion of reaction time, the solvent was removed under reduced pressure and the residue was subjected to column chromatography over silica gel using petroleum ether-ethyl acetated (4:1) as eluent to give **3a** in 92 % yield. Similar treatment of compound **2b** and **2c** provided **3b** and **3c** in 90 % and 84 % yields, respectively.

Compound 3a: Yield: 92 %; solid; ¹H NMR (CDCl₃, 400 MHz): δ_H = 2.58 (d, *J* = 14.4 Hz, 2H), 2.98 (d, *J* = 14.9 Hz, 2H), 3.22 (s, 3H), 5.83 (s, 2H), 6.81 (d, *J* = 8.0 Hz, 1H), 7.01 (t, *J* = 7.44 Hz, 1H), 7.22-7.25 (m, 2H) ppm; MS: *m*/*z* for C₁₃H₁₃NO: 199.0987 [M⁺].

Compound 3b: Yield: 90 %; solid; ¹H NMR (CDCl₃, 400 MHz): δ_H = 1.27 (t, *J* = 7.3 Hz, 3H), 2.57 (d, *J* = 14.6 Hz, 2H), 2.98 (d, *J* = 14.8 Hz, 2H)), 3.76 (q, *J* = 7.2 Hz, 2H), 5.82 (s, 2H), 6.83 (d, *J* = 7.7 Hz, 1H), 6.99 (t, *J* = 7.3 Hz, 1H), 7.21-7.25 (m, 2H) ppm; MS: *m*/*z* for C₁₄H₁₅NO: 213.1172 [M⁺].

Compound 3c: Yield: 84 %; solid; ¹H NMR (CDCl₃, 400 MHz): δ_H = 2.58 (d, *J* = 14.7 Hz, 2H), 2.99 (d, *J* = 14.7 Hz, 2H)), 5.83 (s, 2H), 6.82 (d, *J* = 7.7 Hz, 1H), 7.01 (t, *J* = 7.3 Hz, 2H), 7.21-7.25 (m, 4H), 7.28-7.31 (m, 2H) ppm; MS: *m/z* for C₁₈H₁₅NO: 261.1160 [M⁺].

Acknowledgement: The author is thankful to Maharaja Bir Bikram College, Agartala for providing infrastructural facilities and Tripura University for spectroscopic facilities.

References

- 1. (a) Houlihan, W.J.; Remers, W.A.; Brown, R.K. Indoles: Part I; Wiley: New York, NY, **1992**. (b) Kang, T.-H.; Matsumoto, K.; Murakami, Y.; Takayama, H.; Kitajima, M.; Aimi, N.; Watanabe, H. *Eur. J. Pharmacol.* **2002**, 444, 39.
- (a) Sharma, V.; Kumar, P.; Pathak, D. J. Hetrocyclic. Chem. 2010, 47, 491–502. (b) Mathada, B.S.; Yernale, N.G.; Basha, J.N. ChemistrySelect 2023, 9, e202204181
- (a) Williams, R.M.;Cox, R.J. Acc. Chem. Res. 2003, 36, 127–139. (b) Ashimori, A.; Overman, L.E. J. Org. Chem. 1992, 57, 4571. (b) Corkey, B.K.; Toste, F.D. J. Am. Chem. Soc. 2007, 129, 2764. (c) Jiang, T.; Kuhen, K.L.; Wolff, K.; Yin, H.; Bieza, K.; Caldwell, J.; Bursulaya, B.; Wu, T.Y.-H.; He, Y. Bioorg. Med. Chem. Lett. 2006, 16, 2105–2108 (d) Feldman, K.S.; Karatjas, A. G. Org. Lett. 2006, 8, 4137. (d) Artman, G.D., III; Grubbs, A.W.; Williams, R.M. J. Am. Chem. Soc. 2007, 129, 6336. (e) Greshock, T.J.; Grubbs, A.W.; Tsukamoto, S.; Williams, R.M. Angew. Chem. Int. Ed. 2007, 46, 2262.
- 4. Pettersson, M., Knueppel, D. and Martin, S. F. Org. Lett. 2007, 9, 4623-4626.
- (a) Shanthi, G.; Subbulakshmi, G.; Perumal, P.T. *Tetrahedron* 2007, *63*, 2057-2063; (b) J.; Hecht, S. M. *Chem. Commun.* 2004, 1190; (c) Edmondson, S.; Danishefsky, S. J.; Sepp-lorenzinol, L.; Rosen, N. J. Am. Chem. Soc. 1999, *121*, 2147. (d). Usui, T.; Kondoh, M.; Cui, C.-B.; Mayumi, T.; Osada, H. *Biochem. J.* 1998, *333*, 543. (e) Ding, K.; Wang, G.; Deschamps, J. R.; Parrish, D. A.; Wanga, S. *Tetrahedron Lett.* 2005, *46*, 5949–5951.
- (a) Sarah, R.; Yong, S.R.; Ung, A.T.; Pyne, S.G.; Skelton, B.W.; White, A.H. *Tetrahedron*, 2007, 63, 1191-1199. (b) Morales-Rios, M.S.; Gonzalez-Juarez, D.E.; Rivera-Becerril, E.; Suarez-Castillo, O.R.; Joseph-Nathana, P. *Tetrahedron*, 2007, 63, 7702–7707.
- (a) Bennasar, M.-L.; Zulaica, E.; Tummers, S. *Tetrahedron Lett.* 2004, 45, 6283–6285. (b) Chacun-Lefe`vre, L.; Vale´rie Beneteau, V.; Joseph, B.; Merour, J.-Y. *Tetrahedron*, 2002, 58, 10181–10188. (c) Bennasar, M.L.; Zulaica, E.; Sole, D.; Alonso, S. *Tetrahedron* 2007, 63, 861–866.
- Grubbs, R.H.; Chang, S. *Tetrahedron* 1998, 54, 4413–4450. (b) Randall, M.L.; Snapper, M.L. J. Mol. Catal. A-Chem. 1998, 133, 29–40. (c) Trnka, T.M.; Grubbs, R.H. Acc. Chem. Res. 2001, 34, 18–29. 8. (d) Evans, P.; Grigg, R.; York, M. *Tetrahedron Lett.* 2000, 41, 3967–3970. (e) Lee, C.W.; Grubbs, R.H. J. Org. Chem. 2001, 66, 7155–7158.(f) Arjona, O.; Csa'ky", A.G.; Medel, R.; Plumet, J. J. Org. Chem. 2002, 67, 1380–1383. (g) Nicolaou, K.C.; Bulger, P.G.; Sarlah, D. Angew. Chem. Int. Ed. 2005, 44, 4490–4527.

- 9. (a) Majumdar, K.C.; Debnath, P.; Taher, A. Lett. Org. Chem. 2008, 5, 169-173. (b) Majumdar, K. C.; Debnath, P.; Samanta, S. Lett. Org. Chem. 2007, 4, 309-313.
- 10. (a) Nakamura, I.; Yamamoto, Y. *Chem. Rev.* **2004**, *104*, 2127–2198; (b) Deiters, A.; Martin, S. F. *Chem. Rev.* **2004**, *104*, 2199–2238.

Disclaimer/Publisher's Note: The statements, opinions and data contained in all publications are solely those of the individual author(s) and contributor(s) and not of MDPI and/or the editor(s). MDPI and/or the editor(s) disclaim responsibility for any injury to people or property resulting from any ideas, methods, instructions or products referred to in the content.