



Proceeding Paper Carbon Allotrope-Based Textile Biosensors: A Patent Landscape Analysis ⁺

Massimo Barbieri 1,* and Giuseppe Andreoni 2,3

- ¹ Politecnico di Milano, Technology Transfer Office (TTO), Piazza Leonardo da Vinci 32, 20133 Milano, Italy; massimo.barbieri@polimi.it
- ² Politecnico di Milano, Dipartimento di Design; giuseppe.andreoni@polimi.it
- ³ Bioengineering Laboratory, Scientific Institute IRCCS "E.Medea", 23842 Bosisio Parini, Italy
 - * Correspondence: massimo.barbieri@polimi.it (M.B.); Tel.: +39-0223999233
 - + Presented at the 10th International Electronic Conference on Sensors and Applications (ECSA-10), 15–30 November 2023; Available online: https://ecsa-10.sciforum.net/.

Abstract: This report aims to provide a patent landscape analysis on carbon allotrope-based textile electrodes and biosensors to measure biosignals and detect several parameters. Espacenet, a freeof-charge patent database provided by the EPO (European Patent Office) and containing data on more than 140 million patent publications from over 100 countries, was used as the reference database. The patent search was carried out by combining keywords and classification symbols. Both classification schemes (IPC-International Patent Classification and CPC-Cooperative Patent Classification) were used. As a result of this study, a total of 227 patent documents were found between 2002 and 2023. The first patent application claiming a fabric electrode arrangement with carbon black as conductive material was filed in 2002 (and published in 2004) by Philips. 2021 was the year with the highest number of published patent applications, with 36 documents. The United States was ranked first with 126 patent documents. Carbon nanotubes and graphene are the most patented carbon allotrope materials, while body temperature, motion and heart rate measurements are the main disclosed applications. We also analyzed the Orbit database obtaining 288 patent documents (vs. 227) with only 238 still active records (148 granted and 90 pending applications): the first application by Philips on an electrode arrangement is confirmed, and the patents distribution shows a peak in the period 2016–2020 (146 records available), while today it seems to be stable or even decreasing ("only" 52 records in the half period January 2021-June 2023). This outcome suggests that this material and related technology has reached its maximum exploitation or have not demonstrated a disruptive output.

Keywords: textile sensors; textile electrodes; patent landscape; IPR; innovation

1. Introduction

Patent survey and related content are deemed to be of great value for identifying R&D trends and improvements: thus, a patent landscape analysis (PLA) is a very useful tool able to provide an overview about a specific technology field and its exploitation status. PLA is a retrospective study because (almost) all patent applications are published eighteen months (or at least three months) after filing. However, since novel inventions are protected for a considerable time before related products/devices enter the market, patents can be seen as an early indicator of upcoming technologies and related systems and/or services [1].

In recent years, wearable systems, and smart textiles for monitoring several biomedical parameters are the most evolving and diffusing technology. In this filed, together with conductive fibers and fabric, another very promising material is carbon, in the form of fibers, nanotubes or graphene layers. Its exploration and study are still under

Citation: Barbieri, M.; Andreoni, G. Carbon Allotrope-Based Textile Biosensors: A Patent Landscape Analysis. *Eng. Proc.* **2023**, *56*, x. https://doi.org/10.3390/xxxxx

Academic Editor(s):

Published: 15 November 2023



Copyright: © 2023 by the authors. Submitted for possible open access publication under the terms and conditions of the Creative Commons Attribution (CC BY) license (https://creativecommons.org/license s/by/4.0/). development and no integrated surveys about this material and its application in biomedical sensing was found. This study aims to provide a PLA in the field of carbon allotrope-based textile sensors/electrodes useful for monitoring physiological signals, such as heart rate (HR), SpO₂, body temperature and other bioelectrical or mechanical parameters.

2. Resources and Methods

Espacenet and Orbit databases were used to retrieve patent information. Espacenet (https://worldwide.espacenet.com) is a free-of-charge patent database provided by the European Patent Office (EPO) and contains data on more than 140 million patent documents from over 90 countries. Orbit Intelligence (https://www.orbit.com) is a platform managed by Questel and it offers access to patent information through three patent databases (FamPat, FullPat and FullText). The coverage of the above-mentioned tools is quite similar, in terms of the number of documents, available full text, and updates. The patent search was carried out through a combination of specific keywords and classification symbols. Both the International Patent Classification (IPC) [2] and the Cooperative Patent Classification (CPC) [3] were used.

These systems share the same hierarchical structure, but the CPC is characterized by more subdivisions (250,000 vs. 80,000). While the IPC is adopted by more than 120 Patent Offices around the world to classify patent applications, only 30 Offices are participating in the CPC [4]. CPC is limited to a narrow circle of countries [5]. Therefore, both systems have to be used for obtaining a comprehensive search [6,7]. This statement can be explained using the main group A61B 5/00 (Measuring for diagnostic purposes), which is the reference classification symbol for biosensors.

This query was used on Espacenet (accessed on 7 August 2023) to obtain patents classified with IPC symbols only: ipc = "A61B5/00" NOT (cpc = "A" OR cpc = "B" OR cpc = "C" OR cpc = "D" OR cpc = "E" OR cpc = "F" OR cpc = "G" OR cpc = "H").

48,428 patent documents do not have any CPC code (see Figure 1).

Therefore, the exclusion of the IPC would lead to a limited patent search.

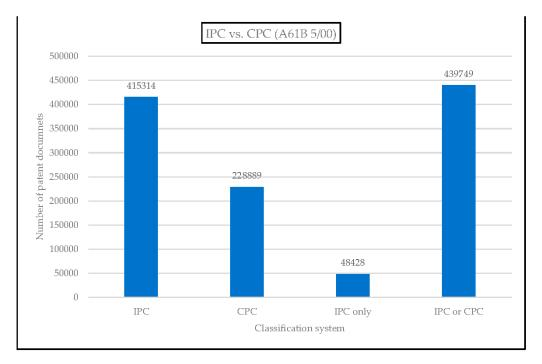


Figure 1. Comparison of patent classification systems (IPC vs CPC).

The classification and indexing codes (and the corresponding definitions) used for carrying out the patent searches are listed in Table 1.

Classification code	Classification system	Definition
		Measuring for diagnostic
A61B 5	IPC/CPC	purposes
D03D 1/0088	CPC	Fabrics having an electronic
D05D 1/0088		function
A41D 1/002	CPC	Garments with embedded
A41D 1/002		cable or connector
G06F 1/163	CPC	Wearable computers
H01L 23/5387	CPC	Flexible insulating substrates
H05K 1/038	CPC	Printed circuits-textiles
		Garments with incorporated
A41D 13/1281	CPC	means for medical
		monitoring
A61B 2562	CPC (orthogonal indexing)	Details of sensors
A63B 2230	CPC (orthogonal indexing)	Measuring physiological
		parameters of the user
H05K 2201	CPC	Printed circuits
D06M	IPC/CPC	Treatment of fibers, yarns,
		fabrics
C01B 32/00	IPC/CPC	Carbon compounds
C01B 2204/00	CPC	Structure or properties of
		graphene
B82Y	IPC/CPC	Specific uses or application
		of nanostructures
00074 0 10 10		Uses of inorganic substances
C08K 3/042	CPC	as compounding ingredients-
		Graphene or derivatives
COOK 2/0/1	CDC	Uses of inorganic substances
C08K 3/041	CPC	as compounding ingredients-
C01D 22/1E0		Carbon nanotubes
C01B 32/158	IPC/CPC	Carbon nanotubes
C01B 32/182	IPC/CPC	Graphene
C01B 32/198IPC/CPCC01P 2004/13CPC (orthogonal indexing)	IFC/CFC	Graphene oxide
	Particle morphology-	
	× 0 0,	Nanotubes

Table 1. List of classification symbols (IOC/CPC) used in patent searches.

Classification codes are used to classify inventive or additional information, while indexing codes are helpful to categorize additional information only and to specify aspects not covered by the classification scheme. Moreover, codes are assigned according to the structure, or the function/application of the subject matter claimed in a patent.

Codes referred to function/application are the following: A61B5, D03D 1/0088, A41D 13/1281, A63B 2230, D06M, B82Y, C08K 3/042, C08K 3/041.

The classification and indexing codes listed in Table 1 were retrieved using a simple query [ftxt=("textile" prox/distance<3 "electrode?") OR ftxt=("textile " prox/distance<3 "sensor?")] on Espacenet and analyzing the results through the function "Filters".

A patent search can be carried out on one or more patent databases. Usually, the collected results are different, and this depends on the specific coverage and search engine of the database.

4 of 11

The following query on Espacenet (accessed on 8 August 2023) (ctxt=("textile" prox/distance<3 "electrode?") OR ctxt=("textile " prox/distance<3 "sensor?")) AND ftxt=("carbon " prox/ordered "nanotube?") yielded 110 results. The same search query on Orbit (see Figure 2) produced 154 results.

Therefore, a patent landscape analysis should be conducted on more than one database to obtain a more complete retrieval of documents.

(C)QUESTEL Base : FAMPAT SEARCH STRATEGY ------SS Results 3 154 1 AND 2 2 242213 (CARBON 1D NANOTUBE?)/TI/AB/CLMS/DESC/ODES/ICLM 1 1501 ((TEXTILE 3D SENSOR?)/TI/AB/CLMS/ICLM OR (TEXTILE 3D ELECTRODE?)/TI/AB/CLMS/ICLM)

Figure 2. Simple search queries on Orbit platform (FamPat database).

3. Results

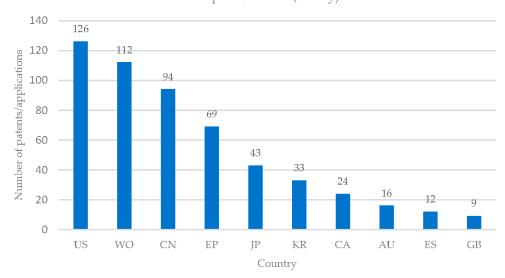
Data were acquired by Espacenet and Orbit Intelligence platform (FamPat database). The latter is provided with a comprehensive suite for searching and analyzing patent documents [8].

3.1. Espacanet Results

The following search query was carried out on Espacenet (accessed on 16 July 2023) using keywords and classification symbols (listed in Table 1) in the Title/Abstract/Claims and Full-text fields for data mining of carbon-allotrope based textile sensors and electrodes:

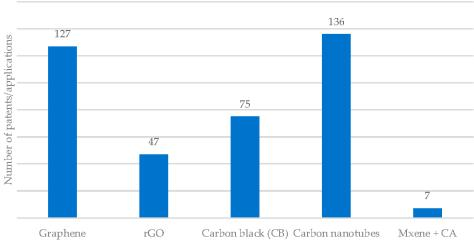
cl any "A61B5" AND ctxt=("textile" prox/distance<3 "sensor?") OR (cl any "A61B5" AND ctxt=("textile" prox/distance<3 "electrode?")) OR (cpc any "D03D1/0088" AND (ftxt=("textile" prox/distance<3 "electrode?") OR ftxt=("textile" prox/distance<3 "sensor?"))) OR (cpc any "A41D1/002" AND (ftxt=("textile" prox/distance<3 "electrode?") OR ftxt=("textile" prox/distance<3 "sensor?"))) OR (cpc any "G06F1/163" AND (ftxt=("textile" prox/distance<3 "electrode?") OR ftxt=("textile" prox/distance<3 "sensor?"))) OR (cpc any "H01L23/5387" AND (ftxt=("textile" prox/distance<3 "electrode?") OR ftxt=("textile" prox/distance<3 "sensor?"))) OR (cpc any "H05K1/038" AND (ftxt=("textile" prox/distance<3 "electrode?") OR ftxt=("textile" prox/distance<3 "sensor?"))) OR (cpc any "A41D13/1281" AND (ftxt=("textile" prox/distance<3 "electrode?") OR ftxt=("textile" prox/distance<3 "sensor?"))) OR (cpc any "A61B2562" AND (ftxt=("textile" prox/distance<3 "electrode?") OR ftxt=("textile" prox/distance<3 "sensor?"))) OR (cpc any "A63B2230" AND (ftxt=("textile" prox/distance<3 "electrode?") OR ftxt=("textile" prox/distance<3 "sensor?"))) OR (cpc any "H05K2201" AND (ftxt=("textile" prox/distance<3 "electrode?") OR ftxt=("textile" prox/distance<3 "sensor?"))) OR (cl any "D06M" AND (ftxt=("textile" prox/distance<3 "electrode?") OR ftxt=("textile" prox/distance<3 "sensor?"))) AND (ftxt all "graphene" OR ftxt all "carbon nanotube?" OR ftxt all "carbon black" OR ftxt all "CNTs" OR ftxt all "SWCNTs" OR ftxt all "MWCNTs" OR ftxt all "graphene oxide" OR ftxt all "reduced graphene oxide" OR ftxt all "graphene nanosheet?" OR ftxt all "carbon allotrope?" OR cl =/low "C01B32/00" OR cpc =/low "C01B2204/00" OR cl =/low "B82Y"). [Query 1]

As a result of this study, a total of 227 patent documents were found between 2002 and 2023. The first patent application claiming a fabric electrode arrangement with carbon black as conductive material was filed in 2002 (and published in 2004) by Philips. 2021 was the year with the highest number of published patent applications, with 36 documents. The maximum number of patent applications filed was 2019, with 32 documents. The United States was ranked first with 126 patent documents, followed by China and Europe (see Figure 3). Carbon nanotubes and graphene are the most patented carbon allotrope materials (Figure 4), while body temperature, motion and heart rate measurements are the main disclosed applications (Figure 5).



Patents per countries (family)

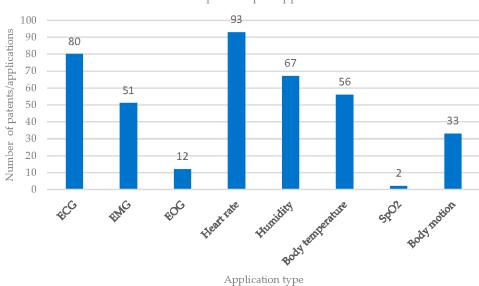
Figure 3. Top ten countries per number of published patent documents.



Type of carbon allotrope

Figure 4. Number of patent documents per type of carbon allotrope claimed.

Carbon nanotubes are the main (claimed and described) electrically conductive materials, followed by graphene, carbon black, reduced graphene oxide and MXenes (a group of two-dimensional transition metal carbides, nitrides or carbonitrides with a composition of $M_{n+1}X_nT_x$, where M is a transition metal (Ti, V, Nb, etc.), X is nitrogen or carbon, and T is surface functional groups (-OH, -F, -O-, -Cl) [9].

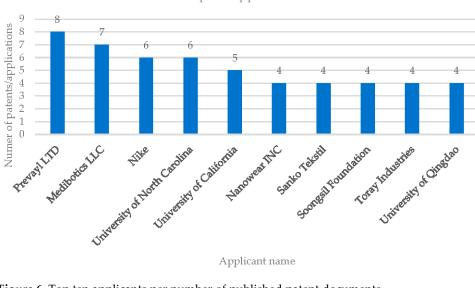


Number of patents per application

Figure 5. Number of patent documents per type of application.

The top ten applicants are reported in Figure 6.

Both companies and universities are listed as leading applicants per number of published patent applications. Prevayl is ranked as the first owner, which has recorded eight patent documents. In second place, the company Medibotics has filed seven patent applications. The third place is shared between Nike and the University of North Carolina.



Top ten applicants

Figure 6. Top ten applicants per number of published patent documents.

3.2. Orbit Results

The patent strategy used on FamPat database is reported in Table 2. The patent search gave a total of 288 results, of which 238 are active patents (148 granted and 90 pending patent families). Four patent families were litigated and nine were subjected to an opposition procedure at the EPO.

Query No.	Results	Query
1	435	(((TEXTILE 3D SENSOR?)/TI/AB/CLMS/ICLM OR (TEXTILE 3D ELECTRODE?)/TI/AB/CLMS/ICLM) AND (A61B- 005+)/IPC/CPC)
2	122	(((TEXTILE 3D SENSOR?)/TI/AB/CLMS/DESC/ODES/ICLM OR (TEXTILE 3D
	-	ELECTRODE?)/TI/AB/CLMS/DESC/ODES/ICLM) AND (D03D- 001/0088)/CPC) (((TEXTILE 3D SENSOR?)/TI/AB/CLMS/DESC/ODES/ICLM OR
3	139	((TEXTILE 3D ELECTRODE?)/TI/AB/CLMS/DESC/ODES/ICLM) AND (A41D- 001/002)/CPC)
4 49	49	(((TEXTILE 3D SENSOR?)/TI/AB/CLMS/DESC/ODES/ICLM OR (TEXTILE 3D ELECTRODE?)/TI/AB/CLMS/DESC/ODES/ICLM) AND (G06F-
		001/163)/CPC) (((TEXTILE 3D SENSOR?)/TI/AB/CLMS/DESC/ODES/ICLM OR
5	3	(TEXTILE 3D ELECTRODE?)/TI/AB/CLMS/DESC/ODES/ICLM) AND (H01L- 023/5387)/CPC)
6	70	(((TEXTILE 3D SENSOR?)/TI/AB/CLMS/DESC/ODES/ICLM OR (TEXTILE 3D ELECTRODE?)/TI/AB/CLMS/DESC/ODES/ICLM) AND (H05K- 001/038)/CPC)
7	86	(((TEXTILE 3D SENSOR?)/TI/AB/CLMS/DESC/ODES/ICLM OR (TEXTILE 3D ELECTRODE?)/TI/AB/CLMS/DESC/ODES/ICLM) AND (A41D- 012/1201)/(CPC)
8	444	013/1281)/CPC) (((TEXTILE 3D SENSOR?)/TI/AB/CLMS/DESC/ODES/ICLM OF (TEXTILE 3D ELECTRODE?)/TI/AB/CLMS/DESC/ODES/ICLM) AND (A61B-
9	18	2562+)/CPC) (((TEXTILE 3D SENSOR?)/TI/AB/CLMS/DESC/ODES/ICLM OF (TEXTILE 3D ELECTRODE?)/TI/AB/CLMS/DESC/ODES/ICLM) AND (A63B-
10	69	2230+)/CPC) (((TEXTILE 3D SENSOR?)/TI/AB/CLMS/DESC/ODES/ICLM OF (TEXTILE 3D ELECTRODE?)/TI/AB/CLMS/DESC/ODES/ICLM) AND (H05K-
11	233	2201+)/CPC) (((TEXTILE 3D SENSOR?)/TI/AB/CLMS/DESC/ODES/ICLM OF (TEXTILE 3D ELECTRODE?)/TI/AB/CLMS/DESC/ODES/ICLM) AND
12	1167	(D06M+)/IPC/CPC) 1 OR 2 OR 3 OR 4 OR 5 OR 6 OR 7 OR 8 OR 9 OR 10 OR 11 (((GRAPHENE)/TI/AB/CLMS/DESC/ODES/ICLM OR
13	1378171	(CARBON 1D NANOTUBE?)/TI/AB/CLMS/DESC/ODES/ICLM OR (CARBON 1D BLACK)/TI/AB/CLMS/DESC/ODES/ICLM OR (CNTS)/TI/AB/CLMS/DESC/ODES/ICLM OR (SWCNTS)/TI/AB/CLMS/DESC/ODES/ICLM OR

Table 2. List of search queries used on FamPat (Orbit Intelligence) [Query 2].

		(MWCNTS)/TI/AB/CLMS/DESC/ODES/ICLM OR
		(GRAPHENE 1D OXIDE)/TI/AB/CLMS/DESC/ODES/ICLM OR
		(REDUCED 1D GRAPHENE 1D
		OXIDE)/TI/AB/CLMS/DESC/ODES/ICLM OR (GRAPHENE 1D
		NANOSHEET?)/TI/AB/CLMS/DESC/ODES/ICLM OR
		(CARBON 1D
		ALLOTROPE?)/TI/AB/CLMS/DESC/ODES/ICLM) OR ((C01B-
		032+)/IPC/CPC OR (C01B-2204/00)/CPC OR (B83Y+)/IPC/CPC
		OR (C08K-003+)/IPC/CPC OR (C01P-2004+)/CPC))
14	288	12 AND 13
15	238	14 AND STATE/ACT=ALIVE

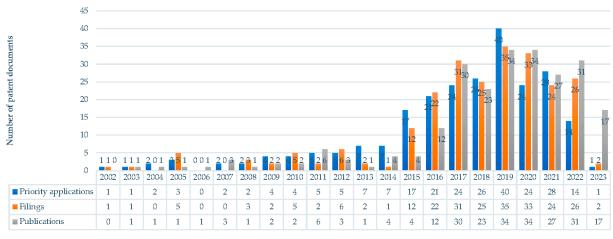
The evolution of patent filings by the 1st application year, 1st publication year and 1st priority year are shown in Figure 7.

Patents are assembled in families. A patent family is a group of patent publications on a single invention, filed by the same applicant or joint applicants in one or more countries. [10]

The first application by Philips on an electrode arrangement is confirmed, and the patents distribution shows a peak in the period 2016–2020 (146 records available), while today it seems to be stable or even decreasing ("only" 52 records in the half period January 2021–June 2023).

The year 2019 has seen the maximum patent activity in priority applications filed and published patent applications.

This growing trend has been confirmed in a scientific literature search published in a recent review [11] on carbon-based textile sensors.



Priority, filing and publication trend

Priority applications Filings Publications

Figure 7. Trend of patent priorities, filings, and publications between 2002 and 2023.

The patent protection, publication and priority trend by country are reported in Figure 8. Patent families by protection country means the number of alive patents protected in the various national Offices.

The PCT (Patent Cooperation Treaty) procedure is the preferred solution for filing priority applications, followed by the US and China.

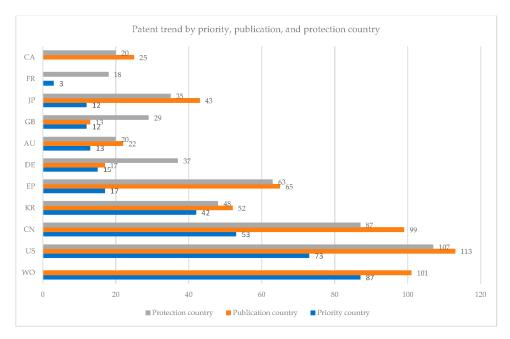
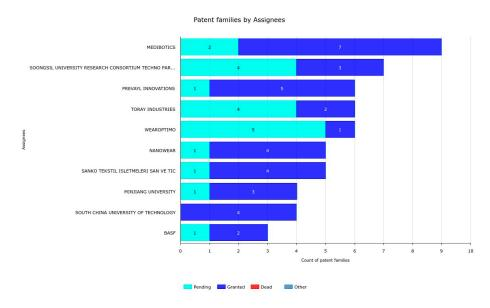


Figure 8. Patent filings trend by protection/publication/priority country.

The top ten applicants list is reported in Figure 9.

Medibotics ranks first with nine patent documents (7 granted and 2 pending applications), followed by a Korean foundation and Prevayl Innovations ltd, a British company.



© Questel 2023

Figure 9. Top ten applicants per number of patents.

The top ten cited patents are listed in Table 3.

Geographical Scope of	Forward Citations	Applicant
Protection		
14	8	PatienTech
9	7	Philips
4	6	L.I.F.E.

6

4

4

4

3

3

3

Table 3. List of top ten cited patents.

Filing Year of

the Earliest

Priority

2008

2002

2015

2004

2013

2012

2010

2004

2013

2008

Patent Number

EP2404148

EP1578482

EP3116395

US11300551

EP2866596

EP3202317

WO2011103808

EP1814713

US10321873

US8191433

Considering the geographical scope of protection, the number of forward citations and the expiration dates, the most valuable patents are EP2404148 ("Elastically stretchable fabric force sensor arrays and methods of making"), EP3116395 ("Physiological monitoring garments") and EP2866596 ("Electronic textile assembly").

1 (US)

22

7

2

7

1

2

4. Conclusions

Patent documents are a valuable source of technical information, which is often not available elsewhere since many companies disclose their research and development results only in patents.

Patent landscape analysis can be used to guide R&D work, to find out the most recent inventions and to study the development of a particular technology.

Results obtained with Espacenet and Orbit are slightly different, and this is due to the different search engines of these databases.

The patenting trend since 2002 shows an increase in filings number starting from 2015 until 2019, with a decline in 2020 and an upswing in 2021.

Global patenting is led by US and China, while the more promising applications are dedicated to electronic textiles applied to biomedical parameters monitoring (with particular relevance to bioelectric signals like ECG and EMG) and mechanical measurements (force monitoring through stretchable fabrics).

Supplementary Materials: The following supporting information can be downloaded at: www.mdpi.com/xxx/s1, Spreadsheet S1: Espacenet search results.xls; Spreadsheet S2: Orbit search results.xls, Spreadsheet S3: List of top patent cited.xls, Spreadsheet S4: List of litigated patents.xls, Spreadsheet S5: List of opposed patents.xls.

Author Contributions: Conceptualization, methodology, data curation, writing-original draft preparation. M.B.; supervision, writing-review and editing, G.A. All authors have read and agreed to the published version of the manuscript.

Funding: This research received no external funding.

Rondevoo Technologies

Smart Solutions Technologies

Nippon T&T

Hong Kong Institute of Textile and Apparel

University of Texas

Medibotics

Hong Kong Polytechnic University

Institutional Review Board Statement: Not applicable.

Informed Consent Statement: Not applicable.

Data Availability Statement: Data are available.

Conflicts of Interest: The authors declare no conflict of interest. The authors have no relevant affiliations or financial involvement with any organization or entity with a financial interest in or financial conflict with the subject matter or materials discussed in this article.

References

- 1. Van Rijn, T.; Timmis, J.K. Patent landscape analysis–Contributing to the identification of technology trends and informing research and innovation funding policy. *Microb. Biotechnol.* **2023**, *16*, 683–696. https://doi.org/10.1111/1751-7915.14201
- 2. WIPO IPC Publication. Available online: https://ipcpub.wipo.int (accessed on 7 August 2023).
- 3. Cooperative Patent Classification. Available online: https://www.cooperativepatentclassification.org/home (accessed on 7 August 2023).
- 4. EPO-USPTO Presentation-CPC Status Update. Available online: https://www.cooperativepatentclassification.org/sites/default/files/attachments/970c93f0-c03f-4cde-a88aa72bac6b7c2c/CPC+Annual+meeting+with+industry+users+29+March+2021.pdf (accessed on 7 August 2023).
- 5. Blokhina, Y.V.; Ilin, A.S. Use of Patent Classification in Searching for Biomedical Information. *Russ. J. Bioorg. Chem.* **2021**, *47*, 1225–1230. https://doi.org/10.1134/S1068162021060066
- 6. Degroote, B.; Held, P. Analysis of the patent documentation coverage of the CPC in comparison with the IPC with a focus on Asian documentation. *World Pat. Inf.* **2018**, *54*, S78–S84. https://doi.org/10.1016/j.wpi.2017.10.001
- 7. Barbieri, M. Patent Prior Art Searches: Basic Principles and Strategies. *Preprints* 2022, 2022050054. https://doi.org/10.20944/preprints202205.0054.v1
- 8. Machuca-Martinez, F.; Camargo Amado, R.; Gutierrez, O. Coronaviruses: A patent dataset report for research and development (R&D) analysis. *Data Brief* **2020**, *30*, 105551. https://doi.org/10.1016/j.dib.2020.105551
- 9. Shen, X.; Zheng, Q.; Kim, J.K. Rational design of two-dimensional nanofillers for polymer nanocomposites toward multifunctional applications. *Prog. Mater. Sci.* 2021, *115*, 100708 https://doi.org/10.1016/j.pmatsci.2020.100708
- 10. Simmons, E.S. Black sheep in the patent family. World Pat. Inf. 2009, 31, 11–18 https://doi.org/10.1016/j.wpi.2008.08.005
- 11. Shao, W.; Cui, T.; Li, D.; Jian, J.; Li, Z.; Ji, S.; Cheng, A.; Li, X.; Liu, K.; Liu, H.; et al. Carbon-Based Textile Sensors for Physiological-Signal Monitoring. *Materials* **2023**, *16*, 3932. https://doi.org/10.3390/ma16113932

Disclaimer/Publisher's Note: The statements, opinions and data contained in all publications are solely those of the individual author(s) and contributor(s) and not of MDPI and/or the editor(s). MDPI and/or the editor(s) disclaim responsibility for any injury to people or property resulting from any ideas, methods, instructions, or products referred to in the content.