# The 3rd International Electronic Conference on Diversity



15-17 October 2024 | Online

# VARIABILITY IN FLORAL DISPLAY SIZE AMONG PHILIPPINE HOYA (ASCLEPIADOIDEAE, APOCYNACEAE) ACCESSIONS

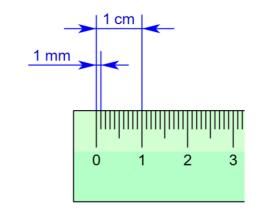
Joald Calpo

Operation Brotherhood Montessori Center, San Juan City 1504, Metro Manila, Philippines

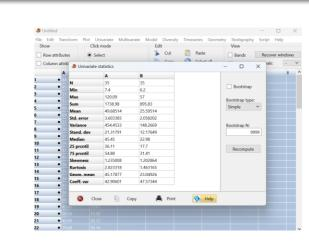
# INTRODUCTION

With 198 species recognized, the Philippines is a hotspot for Hoya diversity, making significant additions to the more than 500 accepted species worldwide (Pelser, 2024; Royal Botanic Gardens Kew, 2024). Exploring this diversity is essential to understanding how floral display size correlates with individual floral characteristics and influences pollination and reproductive success in the wild. The variations in floral morphology not only provide insights into ecological interactions but also offer valuable information for horticultural breeding, helping identify species with the potential to serve as strong parent plants based on genetic diversity reflected in their morphological traits. Furthermore, in the absence of comprehensive molecular data, revisiting these morphological characters may reveal the need for reclassification, particularly by lumping species with minimal differences, which can refine taxonomy and support conservation strategies. This study aims to explore the floral display size variations across 30 Hoya accessions from the Philippines, contributing to both taxonomy and horticultural breeding efforts.

# **METHOD**



#### **Morphometrics** Measurement of the length and the width of the inflorescence (floral display) using a metric ruler.

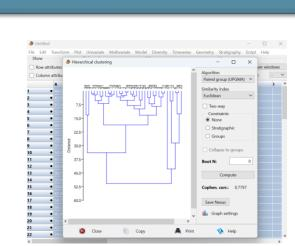


**Statistical Analysis** One-Way Analysis of Variance (ANOVA) using PAleontological STatistics software version 4.03

Significant differences were found in the quantitative parameters (p < 0.05). The distance coefficients ranged from

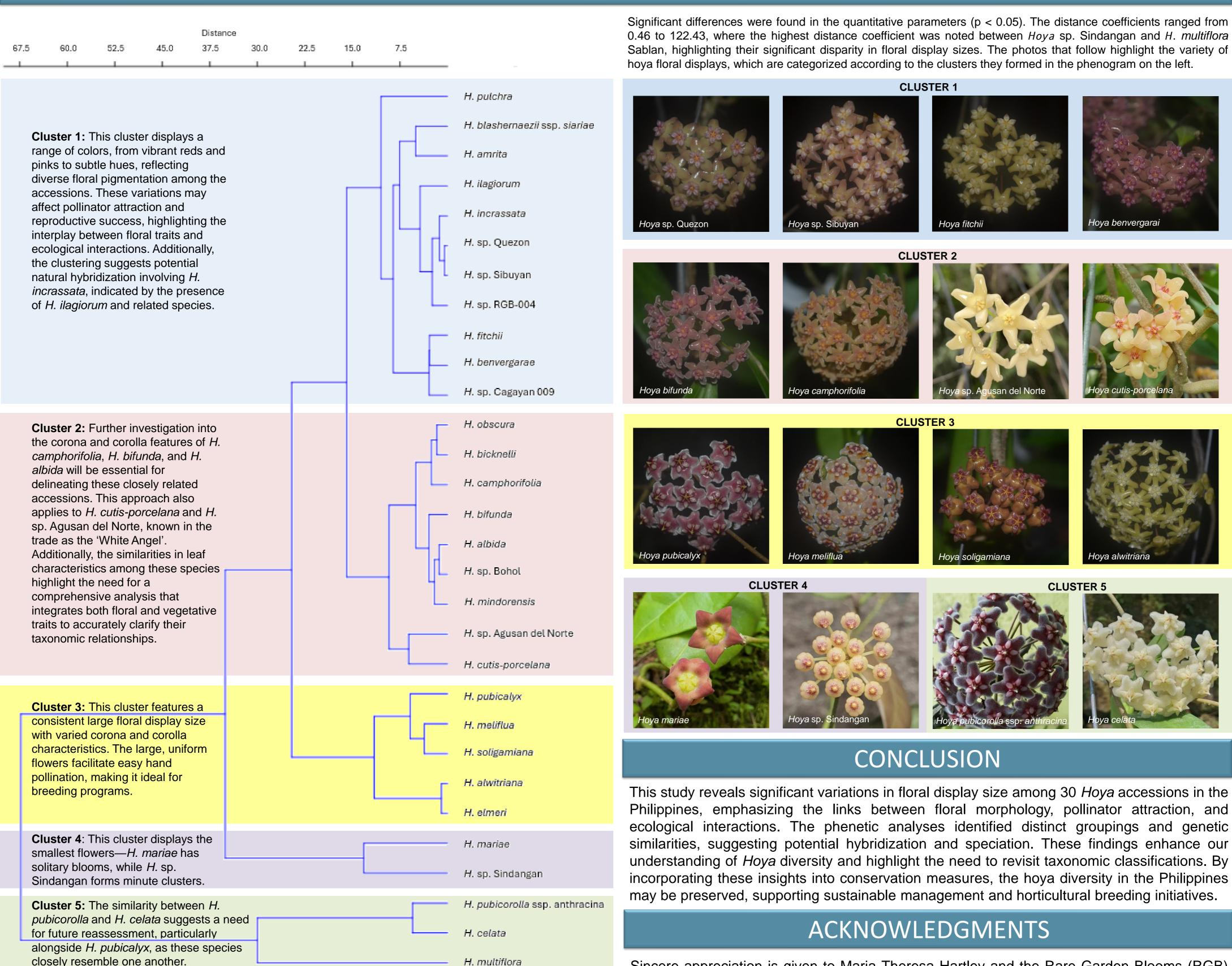
Sablan, highlighting their significant disparity in floral display sizes. The photos that follow highlight the variety of

**CLUSTER 1** 



**Cluster Analysis Unweighted Pair Group** Method with Arithmetic Mean (UPGMA) Using Euclidean distances

# RESULTS AND DISCUSSION



Hoya sp. Quezon Hoya sp. Sibuyan Hoya fitchii























# **CONCLUSION**

This study reveals significant variations in floral display size among 30 Hoya accessions in the Philippines, emphasizing the links between floral morphology, pollinator attraction, and ecological interactions. The phenetic analyses identified distinct groupings and genetic similarities, suggesting potential hybridization and speciation. These findings enhance our understanding of *Hoya* diversity and highlight the need to revisit taxonomic classifications. By incorporating these insights into conservation measures, the hoya diversity in the Philippines may be preserved, supporting sustainable management and horticultural breeding initiatives.

### **ACKNOWLEDGMENTS**

Sincere appreciation is given to Maria Theresa Hartley and the Rare Garden Blooms (RGB) group for their tremendous effort with this research. The accessions examined are part of their collection, operating under a Wildlife Farm Permit from the Department of Environment and Natural Resources (DENR) in the Cordillera Autonomous Region (CAR). Their dedication to the preservation of *Hoya* has improved knowledge of this genus...

## References:

- Pelser, P. (Ed.). (2024, April 22). Apocynaceae. Co's Digital Flora of the Philippines. https://www.philippineplants.org/Families/Apocynaceae.html • Royal Botanic Gardens Kew. (2024). Hoya R.Br. | Plants of the World Online | Kew Science. Plants of the World Online.
- https://powo.science.kew.org/taxon/urn:lsid:ipni.org:names:60437256-2

Figure 1. Phenogram showing the clustering of the hoya accessions based on their floral display sizes.