ECSOC-28 2024 Conference

The 28th Intl. Electronic Conference on Synthetic Organic Chemistry



15-30 November 2024 | Online

Synthesis, Self-Assembling and Photophysical Properties Exploration of Water Self-Dispersible, Grafted Poly(p-Phenylene Vinylene)s with Nonionic, Hydrophylic and Biocompatible Side Chain

Anca-Dana Bendrea¹, Demet Göen-Colak², Luminita Cianga¹, Elena-Gabriela Hitruc³, Ioan Cianga¹ and Mariana Pinteala¹

¹ Centre of Advanced Research in Bionanoconjugates and Biopolymers "Petru Poni" Institute of Macromolecular Chemistry 41 A, Grigore-Ghica Voda Alley, 700487 Iasi, Romania;

² Department of Chemistry, Faculty of Science and Letters, Istanbul Technical University Maslak, 34469 Istanbul, Turkey;

Figure 1. ¹H-NMR spectrum of

macromonomer M2 in CD_3OD and of **PPV-PEG** in $CDCI_3$

8.5

8.0

CDCI,

7.5

7.0

-1_n-1

PPV-PEG

4.5 f1 (ppr

4.0

3.5

5.0

³Department of Physics of Polymers and Polymeric Materials, "Petru Poni" Institute of Macromolecular Chemistry, 41 A, Grigore-Ghica Voda

Alley, 700487 lasi, Romania;

INTRODUCTION & AIM

- Photonic nanomedicine promotes the progress of early detection and diagnosis of diseases, new modalities of light-guided and light-activated therapies, providing opportunities to advance healthcare technology with unprecedented precision and safety;
- Originally designed for the use in electronic and optoelectronic devices, conjugated polymers (CPs) have emerged as one of the most appropriate agents for biophotonics;
- > Taking the advantages of light harvesting, of light emitting and of photosensitizing capabilities, poly(p-phenylene vinylene)s (PPVs) found applications for various type of bioapplications; > The present communication introduces new amphiphilic, grafted g-PPVs, able to self-assembling in aqueous media, forming micellar fluorescent nanoparticles with enhanced stability;

Mn,GPC (IPD)b

44580 (1.13)

8834 (1.07)

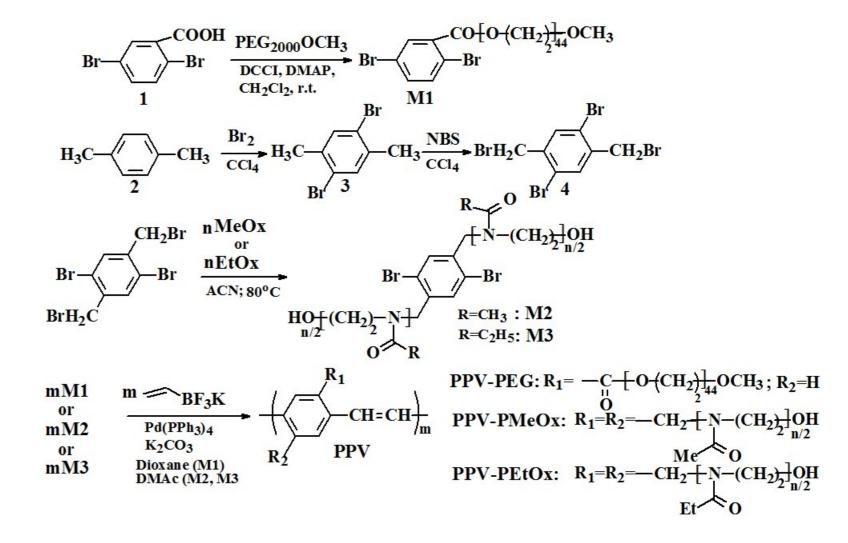
10950 (1.1)

RESULTS & DISCUSSION

> Three new dibrominated macromonomers were synthesized by end-group functionalization of PEG2000 monomethylether, poly(2-methyl-2-oxazoline) (PMeOx) or poly(2-ethyl-2-oxazoline) (PEtOx), all of them known as hydrophilic and biocompatible polymers.

Macromonomer **M1** was obtained by "chain end-functionalization" approach, while **M2** and **M3** by "initiation" method, applying controlled cationic ring-opening polymerization (CROP);

- > The appropriate combination of the "macromonomer technique" with Suzuki-Heck cascade polycondensation was used for grafted polymers **PPV-PEO**, **PPV-PMeOx** and PPV-PEtOx synthesis .



> The lower molecular weight of PPV-PMeOx and PPV-PEtOx, as resulted from GPC measurements (Table) 1), could be due to the lower reactivity of bromine function induced by POXA.

M2

7.0 5.5

5.0

4.5

4.0

3.0

3.5

2.5

2.0

CD₃OD

Scheme 1. The route for synthesis of macromonomers (M1, M2 and M3) and of their derived g-PPVs

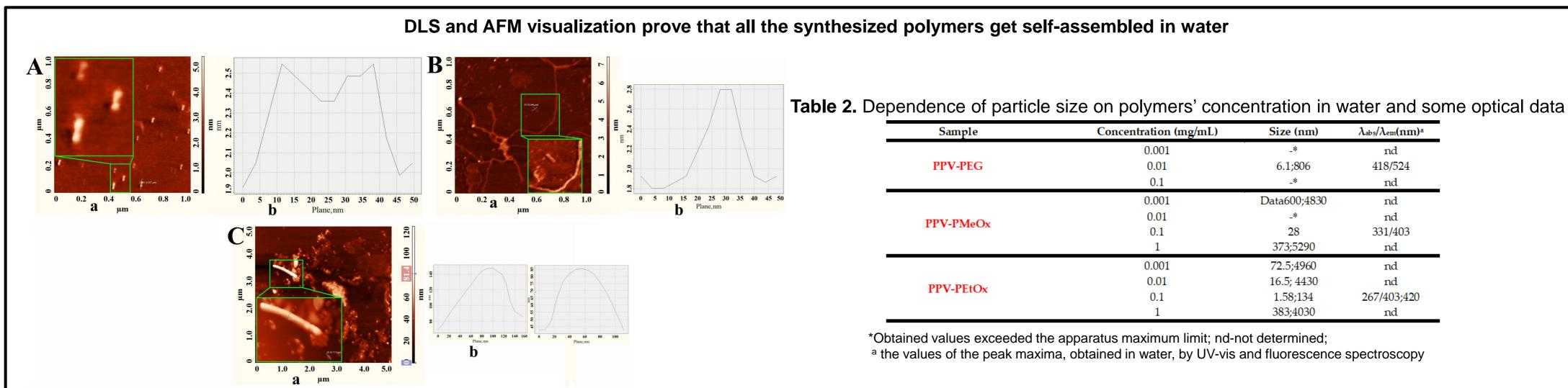


Figure 2. AFM micrographs of (A)-PPV-PEG; (B)-PPV-PMeOx; (C)-PPV-PEtOx; (a)-height

contrast and (b) -cross-sectional traces

 Table 1. GPC data of PPV grafted polymers

Sample

PPV-PEG

PPV-PMeOx

PPV-PEtOx

Mn,GPC (IPD)^a

3825 (1.13)

276* (1.02)

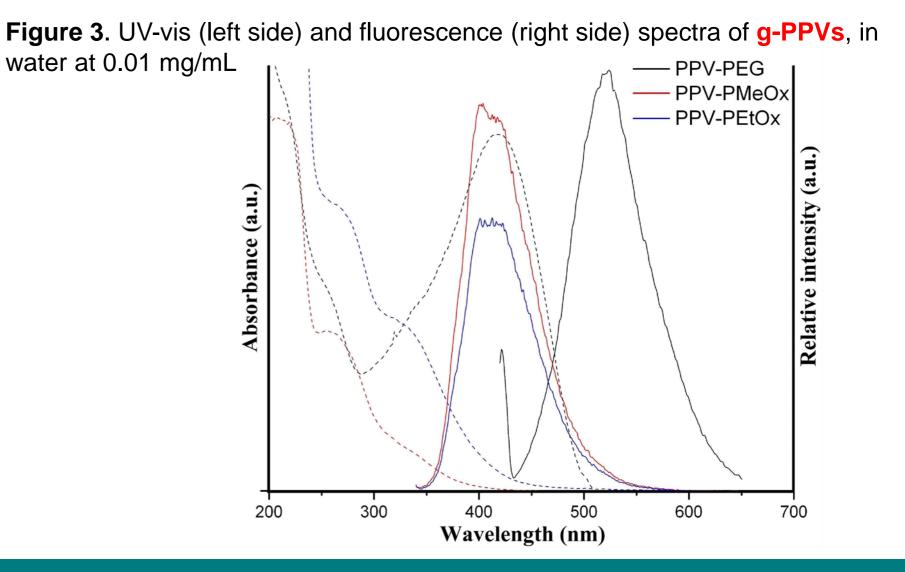
705* (1.07)

a-GPC measured in THF; b-GPC-measured in DMF;

IPD-index of polydispersity; * - unrealistic values

CONCLUSION

- > The applied molecular design successfully conducted to new polymers the properties of which experimentally prove the validity of adopted strategy.
- > The dependence of the photophysical properties on the size of the micelles as well as on the presence of some biomolecules (like proteins) will be studied in the future.
- > The assessment of biocompatibility, of photostability and photosensitizing capability, as well as of the propensity for biodegradability under the action of enzymes as myeloperoxidase, esterase or lipase will allow to find the potential for bioapplications of synthesized PPVs.



https://sciforum.net/event/ecsoc-28