

2nd Canadian Peptide and Protein Community Virtual Symposium

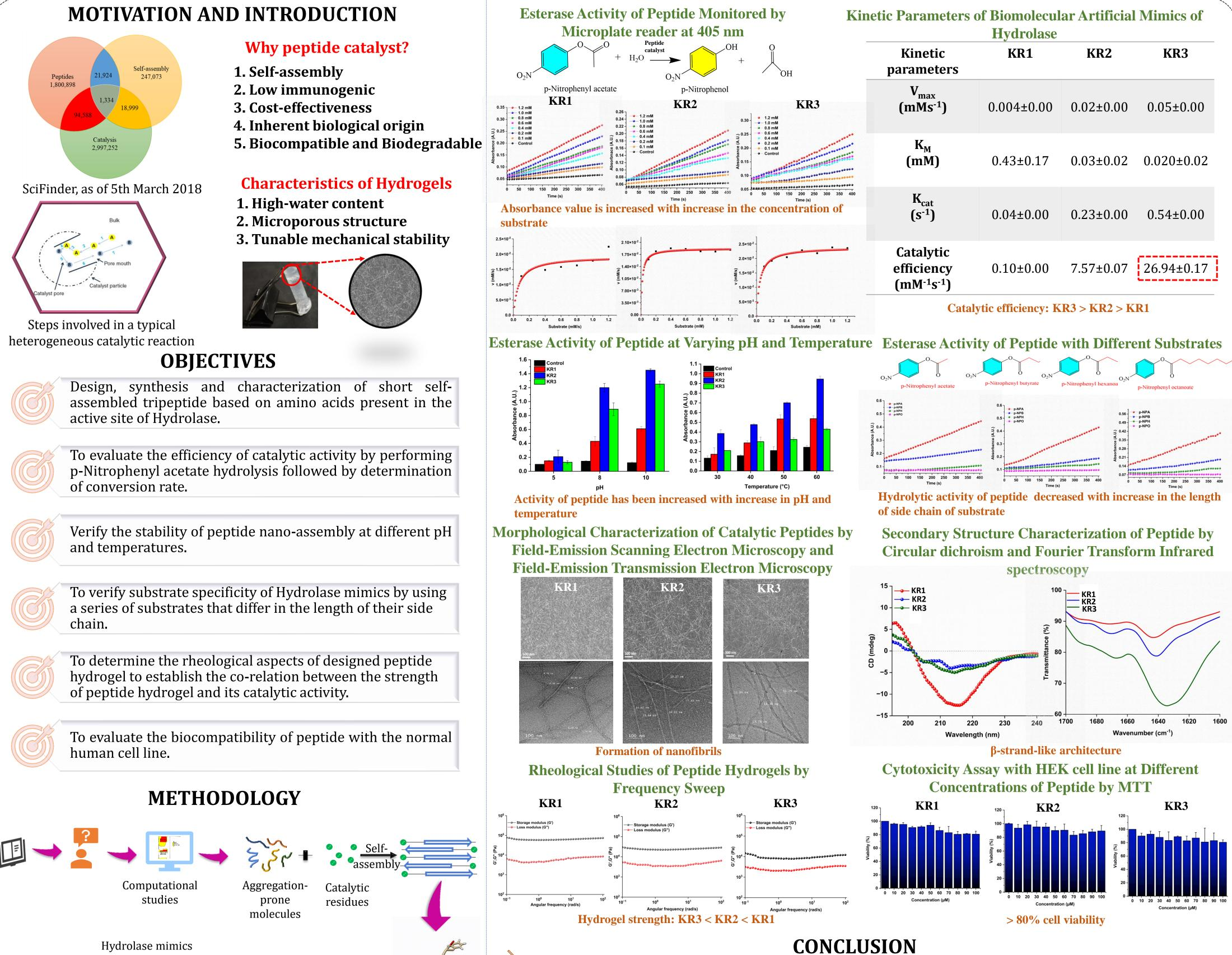
Artificial Hydrolase based on Self-assembled Peptide and Their Potential Applications

Kalpana Kumaria* and Vibin Ramakrishnan^{a,b}

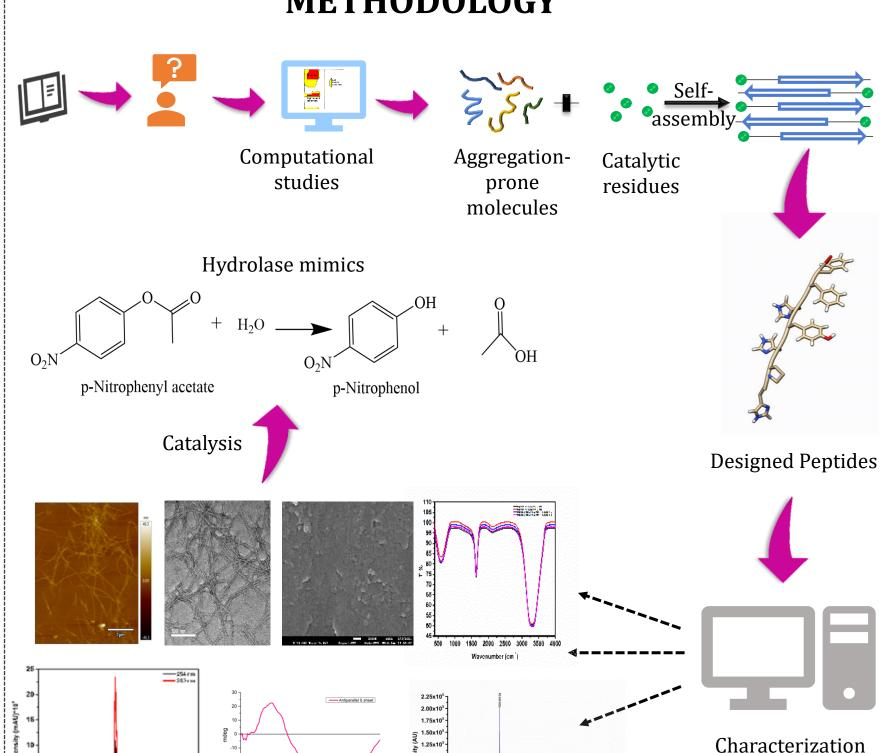
^aDepartment of Biosciences and Bioengineering, Indian Institute of Technology Guwahati, Guwahati, Assam-781039, India ^bMehta Family School of Data Science and Artificial Intelligence, Indian Institute of Technology Guwahati, Guwahati, Assam-781039, India

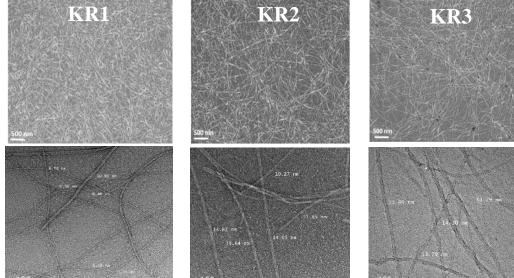
2024 Sciforum no. # 109225

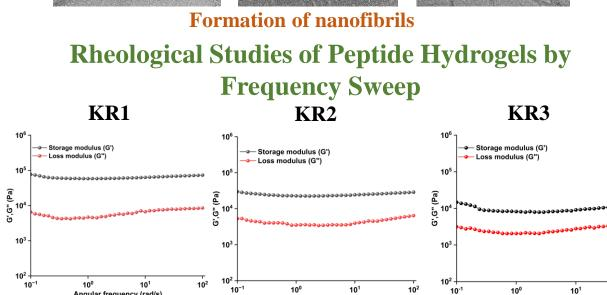
CPPC







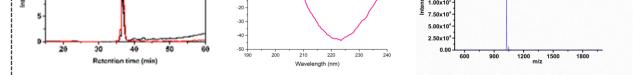




Rationally designed peptide mimics of hydrolase was successfully synthesized. Primary characterization- HPLC, Mass spectrometry has been performed. Studies of secondary characterization confirmed the formation of beta-strand like architecture of peptide hydrogel.

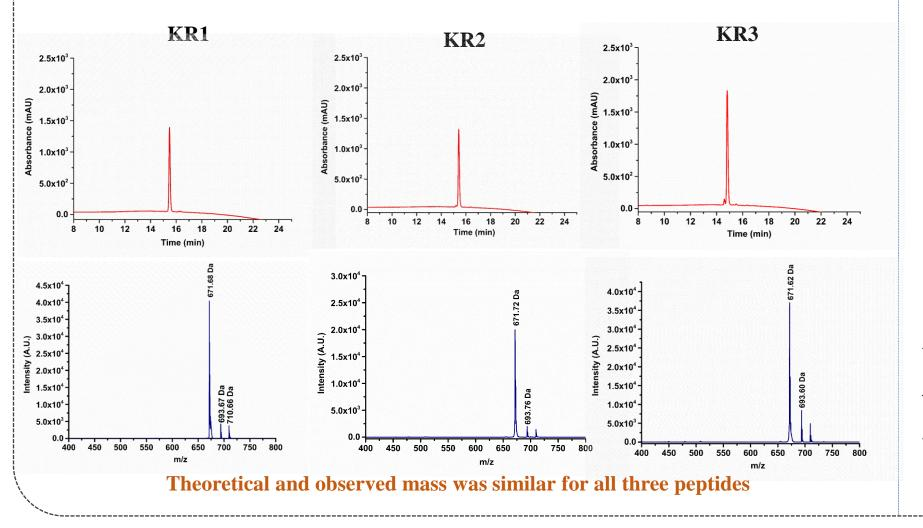
Peptide KR3 has shown the best catalytic performance, whereas peptide KR1 has shown the least catalytic activity. However, the strength of peptide hydrogel P1 is highest, whereas least for P3. Our findings established an inverse relationship between catalytic activity and the strength of peptide hydrogel.

All designed peptides have shown pH and thermal stability that implies distinct advantages over the natural hydrolase. Peptide catalysts have also shown good substrate specificity and promoted hydration activity.



RESULTS AND DISCUSSION

Reversed-phase HPLC and Mass Spectra of Designed Peptides



These peptides have shown >80% cell viability with normal human cell lines, which offers a great advantage of using them in various diseased conditions in the future. Such peptide catalysts can be a promising alternative to natural hydrolase for various applications.

ACKNOWLEDGEMENTS

PMR

Prime Minister's Research Fellowshi

Department of Biosciences and Bioengineering Indian Institute of Technology Guwahati





REFERENCES

1. Zozulia, O., Dolan, M. A., and Korendovych, I. V. (2018) Catalytic peptide assemblies, Chem. Soc. Rev., 47, 3621-3639.

2. Fleming, S., and Ulijn, R. V. (2014) Design of nanostructures based on aromatic peptide amphiphiles, *Chem. Soc.* Rev., 43, 8150-8177.

3. Y. S. Moroz et al. (2015) New Tricks for Old Proteins: Single Mutations in a Nonenzymatic Protein Give Rise to Various Enzymatic Activities, J. Am. Chem. Soc., 137, 47, 14905–14911.

4. D. Röthlisberger et al. (2008) Kemp elimination catalysts by computational enzyme design, Nature, 453, 7192, 190-195.

5. Rufo et al. (2014) Short peptides self-assemble to produce catalytic amyloids, *Nat. Chem.*, 6, 4, 303–309.