

## **Dehydrogenation reactions of**

## methanol in presence of Nanosized-

### ZnO/CuO/MgO system

#### Sahar A. El-Molla<sup>\*</sup>, Shaimaa M. Ibrahim, and

#### Marwa M. Ebrahim

Department of Chemistry, Faculty of Education, Ain Shams University, Roxy 11757, Cairo, Egypt

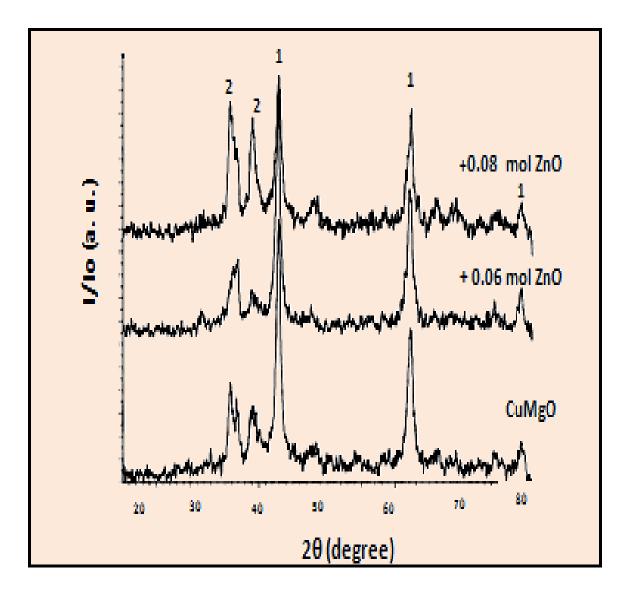
#### ABSTRACT

The effect of ZnO-doping (0.04-0.08 mol) on the physicochemical and catalytic properties of CuO/MgO catalyst calcined at 350-650°C was investigated. Pure and doped catalysts were prepared by wet impregnation method. The prepared solids were characterized by X-ray Diffraction (XRD), N<sub>2</sub>-adsorption at -196 °C and the methanol conversion as the catalytic probe reaction. The results revealed an observed decrease in the crystallite size of CuO phase by doping with amounts < 0.08 mol ZnO. Increasing the calcination temperature from 350 to 650 °C increased the crystallite size of CuO (4.7 to 25 nm). The specific surface area (S<sub>BET</sub>) and the catalytic activity of un-doped catalyst increased by increasing the amounts of ZnO up to certain extent reaching to a maximum at 7.07 wt % ZnO, above this concentration catalytic activity decreased. The catalytic activity of pure and doped solids was affected by increasing the calcination temperature. The prepared catalysts are selective towards formaldehyde and methyl formate formation.



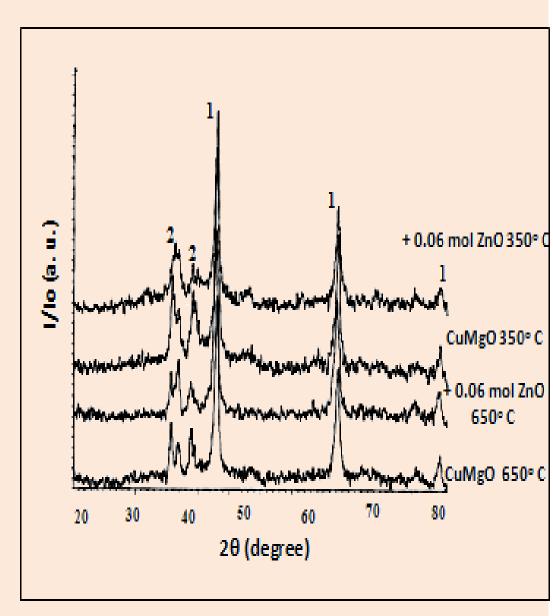
## Keywords: ZnO-doping; CuO/MgO system;

Methanol Conversion; Selectivity.



**Figure 1** XRD diffractograms of pure and ZnO doped CuMgO solids precalcined at 550 °C. Lines (1) refer to MgO, lines (2) refer to CuO phases.





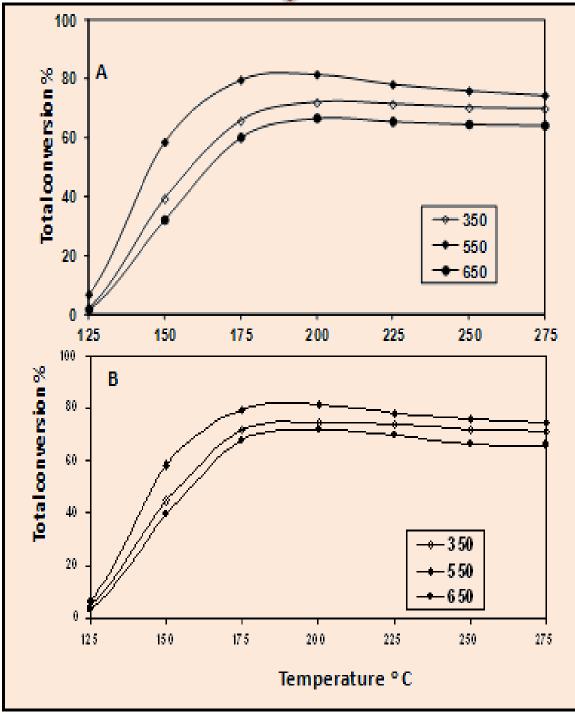
**Figure 2** XRD diffractograms of pure and ZnO-doped CuMgO solids precalcined at 350 and 650 °C. Lines (1) refer to MgO, lines (2) refer to CuO phases.



## Table1. The specific surface areas of pure and ZnO-doped0.3CuO/MgO adsorbents precalcined at 550 and 650 °C

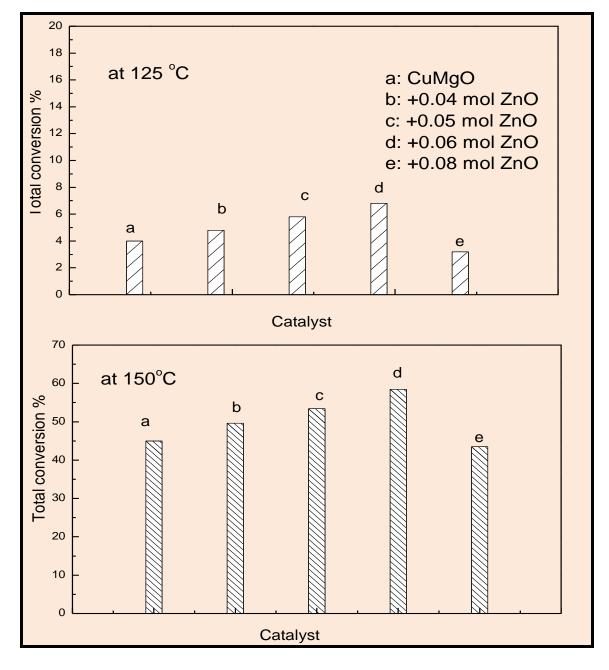
Moles of ZnO	Calcin. Temp. °C	S <sub>BET</sub> (m <sup>2</sup> /g)	V <sub>p</sub> cm <sup>3</sup> /g	r Å
0	550	21	0.108	103
0.06	550	28	0.109	78
0.08	550	32	0.102	64
0	650	16	0.052	65
0.06	650	22	0.048	44





**Figure 3** Total conversion of methanol as a function of reaction temperature over (A) CuMgO (B) 0.06 mol ZnO-doped CuMgO sample at different calcination temperatures.





**Figure 4** Total conversion of methanol at 125 and 150 °C over pure and variously ZnO-doped CuMgO samples calcined at 550 °C.



# Table 2. Selectivities of Undoped and ZnO- doped catalysts towardsmethanol conversion.

The Solids	Calcination	Selectivities	125	150	175	200	225	250	275
	Temperature		°C						
0.3CuMgO	350 °C	S <sub>m</sub> %	100	12.4	41.6	49.8	53.9	55.5	57.8
		S <sub>f</sub> %	0.00	87.6	58.4	50.2	46.1	44.5	42.2
+0.06ZnO	350 °C	S <sub>m</sub> %	73.7	14.3	38.4	47.9	52.4	55.3	57.4
		S <sub>f</sub> %	26.3	85.7	61.6	52.1	47.6	44.7	42.6
0.3CuMgO	550°C	S <sub>m</sub> %	100	17.1	42.7	45.9	48	53.2	58.6
		S <sub>f</sub> %	0.00	82.9	57.3	54.1	52	46.8	41.4
+0.04ZnO	550°C	<b>S</b> <sub>m</sub> %	42.1	16.9	47.1	49.9	52.2	55.2	56.8
		S <sub>f</sub> %	57.9	83.1	52.9	50.1	47.8	44.8	43.2
+0.05ZnO	550°C	<b>S</b> <sub>m</sub> %	58.2	18.3	46.8	49.8	53.1	54.7	57.1
		S <sub>f</sub> %	41.8	81.7	53.2	50.2	46.9	45.3	42.9
+0.06ZnO	550°C	<b>S</b> <sub>m</sub> %	49.6	22.9	42.3	48.1	49.6	52	51.6
		S <sub>f</sub> %	50.4	77.1	57.7	51.9	50.4	48	48.4
+0.08ZnO	550 <sup>°</sup> C	<b>S</b> <sub>m</sub> %	100	16.1	42.2	45	49.5	50.8	58.2
		S <sub>f</sub> %	0.00	83.9	57.8	55	50.5	49.2	41.8
0.3CuMgO	650 °C	S <sub>m</sub> %	100	8.5	41.2	48.8	53.7	56.5	58.1
		S <sub>f</sub> %	0.00	91.5	58.8	51.2	46.3	43.5	41.9
+0.06ZnO	650 °C	<b>S</b> <sub>m</sub> %	64.9	10.5	40.9	45.2	51.7	56	58.3
		<b>S</b> f %	35.1	89.5	59.1	54.8	48.3	44	41.7

 $S_m$ : selectivity to methyl formate

 $S_f$ : selectivity to formaldehyde



## Conclusions

The physicochemical and catalytic properties of CuMgO system are affected by ZnO-doping and calcination temperature. The crystallite size and ordering of CuO phase decreases by ZnO-doping for samples calcined at 350 – 550 °C reached to (4 nm). Increasing the calcination temperature from 350 to 650 °C led to increasing the crystallite size of CuO (4.7 to 25 nm) in the investigated samples. The BET surface area and catalytic activity of CuMgO catalyst increases by increasing the amounts of ZnO up to certain extent reaching to a maximum at 7.07 wt % ZnO, above this concentration catalytic activity of doped samples decreases. The catalytic activity of pure and doped solids increase by increasing the calcination temperature from 350 to 550 °C can be due to formation new active sites, above this temperature the catalytic activity and selectivity decrease. The prepared catalysts were selective towards formaldehyde and methyl formate formation due to the presence of dehydrogenation sites.



