



Proceedings

# Development of a Low-Cost Instrumentation System Applied to an Electrolytic Cell <sup>†</sup>

Gemírson de Paula dos Reis \*, Saulo Neves Matos, Alan Kardek Rêgo Segundo, Elisângela Martins Leal, and Robson Lage Figueiredo

Federal University of Ouro Preto; gemirson.reis@ufop.edu.br; saulo.matos@aluno.ufop.edu.br, alankardek@ufop.edu.br; elisangelamleal@ufop.edu.br; robsonlage@ufop.edu.br

- \* Correspondence: gemirson.reis@ufop.edu.br; Tel.: +55(31)98844-0552
- † Presented at the 6th International Electronic Conference on Sensors and Applications, 15–30 November 2019; Available online: https://ecsa-6.sciforum.net/

Published: 14 November 2019

Abstract: Humanity's growing long-term energy demand will be the opportunity for new energy generation sources. In this scenario, the use of hydrogen as an energy source has become an interesting alternative to energy production. Besides, the use of fossil fuels can lead to harmful consequences, such as the emission of greenhouse gases. This paper presents the development of a low-cost instrumentation system for monitoring the temperature, current, voltage and gas flow rate of a dry electrolytic cell. Through the electrolysis process, the cell generates a hydrogen-rich gas, which is used as an additive in an internal combustion engine to reduce pollutant gas emissions and primary fuel consumption. The measured variables are presented as a function of the time to analyze the behavior of the electrolyzer. The main advance reported in this work is related to the use of a low-cost sensor for a hydrogen-rich gas flow measurement, which calibration was performed indirectly using a rotameter as a reference. The calibration curve adjusted to the experimental data by linear regression presented a coefficient of determination of 0.9957. Thus, the use of the low-cost sensor is a feasible alternative for measuring the electrolysis gas generated by the cell.

Keywords: Instrumentation; Energy; Electrolysis; Hydrogen

## 1. Introduction

According to Seger [1], humanity consumed about 17.4 terawatts of energy in 2015, and that number tends to increase with population growth. It is projected for 2040, an increase of 28% in energy demand compared with the 2015 year [2]. With this high-energy consumption, especially in emerging countries, and the excessive use of fossil fuels, there is a need for energy alternatives to supply future generations [3].

Greenhouse gas emissions such as carbon dioxide (CO2) from burning fossil fuels are considered by experts to cause global warming, health problems (such as respiratory and cardiovascular disease) [4].

Among the possibilities of using renewable energy is the hydrogen economy. The direct combustion of hydrogen produces a significant amount of energy-releasing water vapor, that is, a non-polluting substance to the environment [3]. Hydrogen is a clean fuel with a lower calorific value of 120,000 kJ/kg and a self-ignition temperature of 858 K [5]. It produces only water as a combustion product and can be used in fuel cells. The hydrogen economy predicts a new economic paradigm [6].

Hydrogen can be generated from renewable sources, nuclear and carbon capture and sequestration fossil fuels [7]. It is noteworthy to obtain hydrogen by the process of water electrolysis,

Proceedings **2019**, 2019 2 of 6

having as products hydrogen (H2) and oxygen (O2), so that obtaining hydrogen generates only pure hydrogen and oxygen (hydrogen in greater proportion) as products, therefore the electrolysis gas being a hydrogen-rich [8].

The addition of small percentages of hydrogen in the combustion process enables the reduction of greenhouse gas emissions (mainly CO2) and the reduction of diesel fuel consumption in compression ignition engines [9]. According to Saravanan [5], the adding of 30% of hydrogen to diesel oil, it is possible to increase the efficiency of the motor by 5.1% [10]. With the electrolysis gas in the diesel engine, there is a 5.7% reduction in diesel fuel consumption to a concentration of 20.0 g/liter of KOH in distilled water [10].

Studies in Otto cycle engines indicate that the use of hydrogen as a gasoline additive can increase thermal efficiency by 4%, combustion by 0.6% and power by 545 W reducing fossil fuel consumption [11]. For another study, the electrolysis gas allows an average increase of 19.1% in the motor torque; 13.5%, 5% and 14% reduction in carbon monoxide, hydrocarbon, and specific fuel consumption emissions, respectively [12]. Given the above, this work aims to develop a low-cost sensor for the instrumentation of an electrolytic cell to allow its use in an internal combustion engine.

### 2. Materials and Methods

The instrumentation system uses the Arduino platform to perform the acquisition and preprocessing of the electric current, voltage, temperature and flow data of the electrolytic cell electrolysis gas. The electrolytic cell chemical solution has a concentration of 20.0 g/l of potassium hydroxide diluted in distilled water to produces electrolysis gas.

The measurement of the incoming electric current in the electrolytic cell is made through the ACS712 current sensor (Figure 1a). This sensor uses the hall effect to detect the magnetic field generated by the current flow, producing at the sensor output (connected to analog pin 1 of the Arduino) a voltage proportional to the detected current of 66 mV/A.

The voltage measurement is made by the 0–25V DC voltage sensor, Figure 1b. The sensor has the principle of voltage division, that is, a voltage is applied to the associated resistors in series and the voltage drop over the desired resistor is determined. With the voltage meter module, it is possible to perform analog measurements of up to 5 times the input voltage, since the measurement range of the Arduino analog to digital converter is 0–5V.

The DS18B20 sensor measures temperature during the procedure (Figure 1c), providing a 12-bit digital output. It operates in the range of -55 °C to 125 °C and has an accuracy of  $\pm$  0.5 °C over the range of -10 ° C to 85 ° C. The digital output of the sensor is connected to the Arduino digital input (pin 2).




Figure 1. (a) current sensor [13]; (b) voltage sensor [14]; (c) temperature sensor [15].

For electrolysis gas flow measurement, the low-cost Winsen F1012 sensor, Figure 2a, is used and measures the volumetric gas flow with high precision in the measuring range between 0 and 2000 ml/min at the electrolytic cell outlet. This sensor adopts the thermodynamic principle to detect gas flow through a temperature sensor that has the function of measuring gas flow by temperature

Proceedings **2019**, 2019 3 of 6

gradient measured by two wires that convert this temperature difference into a linear analog voltage output [16].

The rotameter, Figure 2b, is characterized by an operation based on the equilibrium of the weight, drag and thrust forces on the float, made of stainless steel AISI 316 or PTFE, which moves as the gas flow increases inside its glass tubing [17].





Figure 2. (a) gas flow sensor [16] Winsen; (b) rotameter [17].

The calibration of the hydrogen flow sensor of the electrolytic cell was performed indirectly, which is characterized by measuring a quantity employing an auxiliary device. The value of the measured quantity need not be well known, but it must be stable. Calibration is performed simultaneously between the measurement system to be calibrated and the standard or reference calibration system [18].

The system calibration is important to enable electrolysis flow gas measurement. Electrolysis is the breakdown of the water molecule (H<sub>2</sub>O) in hydrogen and oxygen due to the influence of electric current passing through the cell with the aid of an electrolyte [19]. It is an electrochemical process in which electric energy is the driving force of the chemical reaction in which substances are decomposed into ions due to the passage of electric current. Thus, the transformation of electrical energy into chemical energy will occur. The water molecule splits, producing positive hydrogen ions that migrate to the negatively charged cell cathode, where they are reduced to form hydrogen gas (H<sub>2</sub>). On the other electrode, the positively charged anode receives negative oxygen ions for O<sub>2</sub> production [20].

During the F1012 flow sensor calibration procedure, a rotameter was used as a reference instrument, whose measurement uncertainty is 0.1 g/h. Both sensors were connected in series with the gas output of the electrolytic cell. Thus, indirect calibration is performed by simultaneously measuring the electrolysis gas mass flow by the F1012 sensor and the rotameter.

For supplying the rectangular plate electrolytic cell, a single channel FA-2030 Instrutherm Digital DC power supply, voltage up to 32 V, current up to 20 A, electrolytic cell and bubbler are used. A direct current source (DC Source) powers the system and the Arduino Uno R3.

After the calibration between the low cost sensor (F1012) and the rotameter, the cell input electric current is measured using the ACS712 current sensor, as well as the voltage, temperature and electrolysis gas flow through the 0–25 V DC voltage module, DS18B20 and F1012 sensors, respectively, which are connected to the Arduino Uno R3.

# 3. Results and Discussion

By linear regression, a first-order calibration curve was obtained between the measurements performed by the F1012 gas sensor rotameter. The found model presented a coefficient of determination equal to 0.9957, Figure 3, which indicates the percentage of total variation around the average explained by the model.

Proceedings **2019**, 2019 4 of 6

The electrolytic cell test was performed for 23 minutes and 20 seconds by applying a continuous electric current (bench source) that was increased from 4 A to 10 A and decreasing from 10 A to 4 A so that the data collection and analysis of electrolysis gas flow, voltage, and temperature of the electrolytic cell are made. Figure 4 shows the results of mass flow (4a), electrical current applied to the system (4b), the voltage applied to the system (4c), and measured cell temperature (4d).

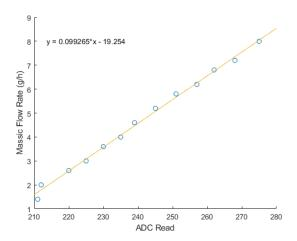
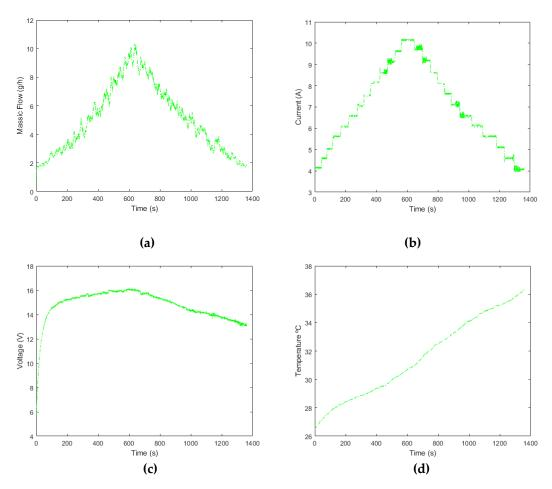


Figure 3. Winsen sensor calibration, F1012 model.



**Figure 4.** Results of **(a)** massic flow (g/h) as function of time (s); **(b)** electric current (A) as function of time (s); **(c)** voltage (V) as function of time (s); **(d)** temperature ( ${}^{\circ}$ C) as function of time (s).

Figures 4a and 4b show a similar growth trend (between 4 A to 10 A) between the flow of electrolysis gas and electric current as a function of time. There is a reduction in the flow of the

Proceedings **2019**, 2019 5 of 6

electrolysis gas as there is a reduction of the electric current from 10 A to 4 A. Besides, in Figure 4c, the voltage (V) increases from 6 V (at 4 A) to 16 V (at 10 A) in 600 seconds. From this point, the voltage drops to 14 V (at 4 A) at the end of the bench test.

Finally, in Figure 4d is showed the behavior of the temperature measured in the electrolytic cell, which presents the growth of approximately 26 °C to 36.5 °C during the time (growth of the electric current between 4 A and 10 A and the decreasing of the electric current between 10 A and 4 A).

### 4. Conclusions

The development of the low-cost flow sensor (Winsen, model F1012) applied in an electrolytic cell presented in the calibration a coefficient of determination equal to 0.9957. Thus, the use of the low-cost sensor proved to be a feasible alternative for measuring the electrolysis gas in the cell.

The low-cost sensor saves approximately 97% on the project, given the market price for hydrogen flow sensors with similar characteristics.

**Acknowledgments:** The author's thanks to the Universidade Federal de Ouro Preto, Instituto Tecnológico Vale, CAPES, FAPEMIG.

Conflicts of Interest: The authors declare no conflict of interest.

### References

- 1. Seger, B. (2016). Global Energy Consumption: The Numbers for Now and in the Future.
- 2. EIA 2017. Today in energy. U. S. Energy Information Administration. Available online: <a href="https://www.eia.gov/todayinenergy/detail.php?id=32912">https://www.eia.gov/todayinenergy/detail.php?id=32912</a>. (Accessed on 20 oct.2019).
- 3. Benemann, J. Hidrogênio: Combustível do Futuro Hydrogen: Future Fuel, 2006.
- 4. Braga, A., Pereira, L., Böhm, G., & Saldiva, P. *Poluição atmosférica e saúde humana*. Revista USP, (51), 58-71. 2001. Avaivable online: <a href="https://doi.org/10.11606/issn.2316-9036.v0i51p58-71">https://doi.org/10.11606/issn.2316-9036.v0i51p58-71</a> (accessed on: 18. Oct. 2019).
- 5. Saravanan, N.; Nagarajan, G.; Dhanasekaran, C.; Kalaiselvan, K. Experimental investigation of hydrogen port fuel injection in DI diesel engine. *Int. J. Hydrogen Energy* **2007**, 32, 4071–4080
- 6. CGEE. *Hidrogênio energético no Brasil: subsídios para políticas de competitividade, 2010 -2015*; Tecnologias críticas e sensíveis em setores prioritários Brasília: Centro de Gestão e Estudos Estratégicos, 2010.
- 7. Knob, D. *Geração de hidrogênio por eletrólise da água utilizando energia solar fotovoltaica*. 2013. 125 f. Dissertação (Mestrado em Ciências na Área de Tecnologia Nuclear Materiais) Instituto de Pesquisas Energéticas e Nucleares, Autarquia associada à Universidade de São Paulo, São Paulo. 2013.
- 8. Leroy, R. L, Janjua, M.B.I, Renaud, R. L. U. Analysis of time-variation efects in water electrolyzers. *J Electrochem Soc*, v. 2, n. 1, p. 126–674, 2012.
- 9. Bari, S.; Esmaeil, M.M. Effect of H2/O2 addition in increasing the thermal efficiency of a diesel engine. *Fuel* **2010**, *89*, 378–383.
- 10. Figueiredo, R. L. Desenvolvimento de um sistema de monitoramento aplicado a um motogerador a diesel com injeção de gás de eletrólise visando redução de consumo de combustível. Dissertação (Mestrado Profissional em Instrumentação, Controle e Automação de Processos de Mineração), Universidade Federal de Ouro Preto e Instituto Tecnológico Vale. Ouro Preto. 82p. 2018 (in portuguese).
- 11. Cervantes, M.; Jiménez, R. F. E.; Aguilar, J.F.G.; Morales, J. G.; Peregrino, V. O. Experimental Study on the Performance of Controllers for the Hydrogen Gas Production Demanded by an Internal Combustion Engine. Energies. 11. 2157. 10.3390/en11082157, 2018.
- 12. Yilmaz, A.C.; Uludamar, E.; Aydin, K. Effect of hydroxy (HHO) gas addition on performance and exhaust emissions in compression ignition engines. *Int. Conf. Appl. Mech. Mech. Eng.* **2010**, 14, 1–10.
- 13. Tecnotronics. Available online: https://www.tecnotronics.com.br/modulo-medidor-de-corrente-acs712-30a
  - arduino.html?gclid=CjwKCAjw\_uDsBRAMEiwAaFiHa5Flpkuz712k\_ePpQDnuNEO2rRw6PCTekdfNbV 11Nm9X4KAeDENHIRoCzPoQAvD\_BwE. (Accessed on: 08 Oct. 2019).
- 14. Byteflop. Sensores. 2019. Módulo Sensor de Tensão 0-25V DC. Available on: https://www.byteflop.com.br/modulo-sensor-de-tensao-0-25v-dc>. Accessed on: 03 jun. 2019.

Proceedings **2019**, 2019 6 of 6

15. Robótica Store. Sensor de Temperatura DS18B20 à prova d'água. 2019. Disponível em: < https://robotica.store/produto/sensor-temperatura-ds18b20-waterproof/?v=19d3326f3137> . Acesso em: 03/07/2019.

- 16. Winsen. Micro flow sensor manual. Available on: < https://www.winsensensor.com/d/files/PDF/Micro%20Flow%20Sensor/F1012%20Flow%20sensor%20-%20Manual%20V2.1.pdf >. Accessed on: 23 abr. 2019.
- 17. Omel. Boletim técnico. 2014. Rotâmetros modelo "N". Available on: <a href="http://www.omel.com.br/cms-lang/wp-content/uploads/2014/07/Catalogo\_rotametro\_4N.pdf">http://www.omel.com.br/cms-lang/wp-content/uploads/2014/07/Catalogo\_rotametro\_4N.pdf</a>. Accessed on: 02 apr. 2019.
- 18. Júnior, A. G.; De Sousa, A. R. Fundamentals of Scientific and Industrial Metrology. Manole, 2008 (in Portuguese).
- 19. Santilli, R.M. A new gaseous and combustible form of water. *Int. J. Hydrogen Energy* **2006**, *31*, 1113–1128.
- 20. Ivy, J. Summary of electrolytic hydrogen production: milestone completion report (No. NREL/MP-560-36734). National Renewable Energy Lab., Golden, CO (US), 2004.



© 2019 by the authors; licensee MDPI, Basel, Switzerland. This article is an open access article distributed under the terms and conditions of the Creative Commons Attribution (CC-BY) license (http://creativecommons.org/licenses/by/4.0/).