

Adsorption of Rhodamine-B from aqueous solution by activated carbon from almond shell

Nasim Abdolrahimi¹, Azadeh Tadjarod^{1*}

¹ ¹Research Laboratory of Inorganic Materials Synthesis, Department of Chemistry, Iran University of Science and Technology, Narmak, Tehran, Iran Correspondence: Azadeh Tadjarodi, Fax: +98 (21) 77491204 e-mail: tajarodi@iust.ac.ir

Abstract: The activated carbon was prepared from an almond shell, which is chemically activated by H₂SO₄. In the present study, the adsorption of Rhodamine-B from water by activated carbon has been investigated and compared. The effect of pH value, initial concentration of dissolved and amount of adsorbent on the adsorption of Rhodamine-B by the mentioned adsorbents were investigated. Results showed that the adsorption process was highly dependent on pH. Maximum Rhodamine-B removal was achieved when the final pH is 11. Maximum Rhodamine-B removal efficiencies were obtained by an almond shell (70%). Adsorption test results revealed that Rhodamine-B adsorption on the studied adsorbents could be better described by Langmuir isotherm.

Keywords: Activated carbon; Almond shell; Chemical activity; Rhodamine-B; Adsorption

1. Introduction

In a generic aquatic perimeter, organic dyes such as Rhodamine-B are too difficult to remove from aqueous media resulting harm to the receiving water bodies; moreover, some dyes are toxic and doubtful carcinogens [1]. Rhodamine-B is widely used in tissues and foodstuffs as one of the most main colorants [2]. Dyes are difficult to remove by contractual wastewater filtration treatments due to their high stability versus light, temperature, chemical and microbial attacks [3]. One of the most widely used crops for the removal of these contaminants are activated carbons (activated charcoals), which can be created from agricultural residues such as almond shell, olive-waste, grass clippings, horse manure, rice ski waste, etc. [4]. The adsorption method is used for the treatment of artful effluents, and activated carbon is vastly used for the removal of many polluters, but it has the detriment of having a high expense. Resultantly, other low-cost materials have been proposed as alternatives, in particular relict biomass, which is a natural biodegradable renewable crop, with an accepted version minimum associated price and which also has good adsorption attributes for contaminants, either metals or chemical compositions [5]. Activated carbon of plant principle is a versatile adsorbent of great economic profit for the treatment of water, either for human waste or for industrial purposes. The aim of this study was to produce activated carbon from almond shell by chemical activation method for removal of Rhodamine-B as organic pigment from aqueous perimeter. The mechanisms of Rhodamine-B uptake have been investigated through isotherms studies. In addition, the effect of pH and concentration on the removal of Rhodamine-B from the aqueous medium was also investigated.

2. Experimental Section

2.1. General

All chemicals used were of analytical grade and were used as received.

The FTIR spectra were recorded on a Shimadzu-FT-IR 8400S spectrophotometer from 400 to 4000 cm⁻¹. X-ray diffraction patterns were carried out on PHILIPS-PW 1800 A diffractometer with monochromatized Cu Ka radiation $\lambda = 1.542$ Å. The Brunauer–Emmett–Teller (BET) surface zones and pore structure of AC were defined by N₂ adsorption/desorption isotherms at 77K. Morphology of samples using an electron microscope (VEGA-TESCAN (with gold coating)) was analyzed.

2.2. Activated carbon preparation

The chemical activation of the raw material was transported out using Sulfuric acid. Before impregnating the material, it was first powdered and sanded using a homemade milling machine (mesh 10). Subsequently, the materials were impregnated with solution of Sulfuric acid using 8.5 g of almond shell in 32 ml of the respective solution (H₂SO₄) for 3 h. After saturation, the sample were filtered and dried at 110 °C for 24 h. For chemical activation of the sample with Sulfuric acid, the sample was heated to 500 °C in the furnace. The product was then rinsed (pH=6-7) with distilled water, and dried at 110 °C for 4 hours [6].

4. Adsorption experiments

For the parity experiment, 0.5 g of activated carbon was added into 50 mL of Rhodamine-B solution at a suite of known initial concentrations (C0). After stirring the samples for 24 h with an agitator, the equilibrium condensation of Rhodamine-B in the solution (Ce) was determined by UV–visible spectrophotometry at 556 nm. The value of the adsorbed pollutants on the adsorbent was calculated by Equation (1):

$$qe = \frac{(CO - Ce)V}{m} \tag{1}$$

Where qe is adsorbed amount on the adsorbents (mg/g), C0 and Ce are expressed in mg/ml, V is the solution volume (ml) and m is the adsorbents mass (g).

5. Results and discussion

The chemical structure and functional group of the gathered activated carbon have been studied by FTIR spectroscopy (Figure 1-a). The peak at 2824 cm⁻¹ is related to the symmetric and asymmetric C–H stretching vibrations of aliphatic acids. The broad and drastic adsorption peaks at around 3413 cm⁻¹ belongs to O–H stretching vibrations. The observed peak at 1618 cm⁻¹ is due to C=C stretching that can be ascribed to the aromatic C–C bond. The peak at 1077 cm⁻¹ is attributed to C–H in area [7]. For activated carbon under study, the X-ray powder diffraction pattern (Figure 1-b) shows the presence of broad peaks, indicating that utmost of the sample are amorphous, which is a typical specific of porous adsorbents [8].

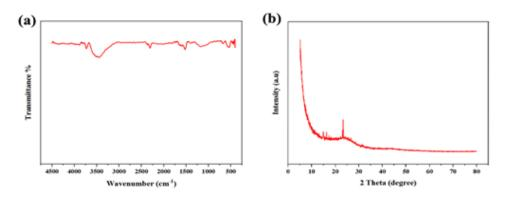


Figure 1. (a): FT-IR spectrum and (b): XRD pattern of activated carbon

The surface area, pore size, and average diameter of the particles produced were given in Table 1.

Sample	BET surface area	Pore volume	Average pore
	(m²g⁻¹)	(cm ³ g ⁻¹)	diameter (nm)
Activated carbon	1252.23	1	4

Table 1. Parameters of activated carbon obtained from the nitrogen adsorption isotherms.

The SEM image of activated carbon (Figure 2-a) shows that activated carbon have a structure full of pore. The pH effect on Rhodamine-B removal is shown in Figure 2-b. When the initial pH of the solution increases from 2 to 11, the removal percentage of the color is also increased. However, the maximum adsorption of the dye was obtained at pH 11, viz. 70% in the case of activated carbon. Lower adsorption of Rhodamine-B at acidic pH is along of the tendency of excess H⁺ ions corralling with the dye cation for the adsorption sites [7].

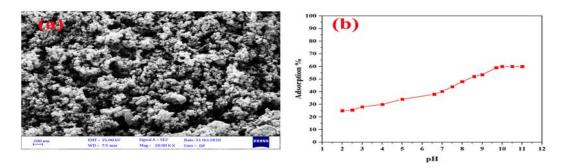


Figure 2. (a): The SEM image of activated carbon, (b): Effect of pH on the removal of Rhodamine-B by activated carbon

The curves shown in Figure 3-a, the removal of the color at the early stages of the contact time was quick and decreased with time as the balance went down. The more catalyst can adsorb the more pigment. The Langmuir mechanism diagram has been shown in Figure 3-b.

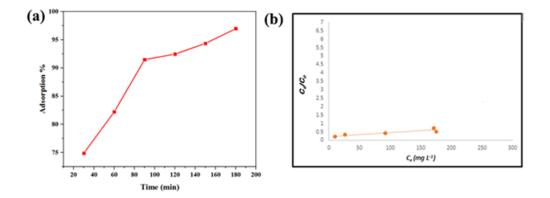


Figure 3. (a): Effect of time on the removal of Rhodamine-B by activated carbon, (b): Langmuir adsorption isotherms for the Rhodamine B

The correlation coefficient (R2), indicating the proximity of the results, shows the mechanism under study. Whatever the value is closer to 1, it is clear that the reaction is more likely to follow it. KL, single-layer energy, AL, Langmuir constant, Qm monolayer adsorption capacity requirements (Table 2).

Sample	$Q_m (mg \ g^{-1})$	$K_l (L mg^{-1})$	$\mathbf{A}_{\mathbf{L}}$	\mathbf{R}^2
Active carbon	255.39	2.488	0.017	0.930

Table 2. Langmuir isotherm model parameters for Rhodamine-B adsorption on active carbon

6. Conclusions

The preparation activated carbon from almond shell as an agricultural waste product with chemical activation method. Adsorption studies have been conducted for the activated carbon obtained from the almond shell to assess the capability to remove Rhodamine-B in the aqueous phase. Eventually results showed that the adsorption process was highly dependent on pH. Maximum Rhodamine-B removal was achieved when the final pH is 11. Maximum Rhodamine-B removal efficiencies was obtained by almond shell (70%). Adsorption test results revealed that Rhodamine-B adsorption on the studied adsorbents could be better described by Longmuir isotherm.

References

[1] Butt, M.T., Arif, F., Shafique, T. and Imtiaz, N., 2005. Spectrophotometric estimation of colour in textile dyeing wastewater. *Journal Chemical Society of Pakistan*, 27(6), pp.627-230.

[2] Bao, L., Meng, M., Sun, K., Li, W., Zhao, D., Li, H. and He, M., 2014. Selective adsorption and degradation of

Rhodamine B with modified titanium dioxide photocatalyst. Journal of Applied Polymer Science, 131(20), 40896-40908.

[3] Badmus, M.A.O. and Audu, T.O.K., 2009. Periwinkle shell: based granular activated carbon for treatment of chemical oxygen demand (COD) in industrial wastewater. *The Canadian Journal of Chemical Engineering*, 87(1), pp.69-77.

[4] Klasson, K.T., Wartelle, L.H., Rodgers III, J.E. and Lima, I.M., 2009. Copper (II) adsorption by activated carbons from pecan shells: Effect of oxygen level during activation. *Industrial crops and products*, *30*(1), pp.72-77.

[5] Paraskeva, P., Kalderis, D. and Diamadopoulos, E., 2008. Production of activated carbon from agricultural byproducts. *Journal of Chemical Technology & Biotechnology: International Research in Process, Environmental & Clean Technology*, 83(5), pp.581-592.

[6] Montoya, V.H. and Bonilla-Petriciolet, A. eds., 2012. Lignocellulosic precursors used in the synthesis of activated carbon: characterization techniques and applications in the wastewater treatment. In Tech, Mexico.

[7] Mehrasbi, M.R., Farahmandkia, Z., Taghibeigloo, B. and Taromi, A., 2009. Adsorption of lead and cadmium from aqueous solution by using almond shells. *Water, Air, and Soil Pollution, 199*(1-4), pp.343-351.

[8] Bouchelta, C., Medjram, M.S., Bertrand, O. and Bellat, J.P., 2008. Preparation and characterization of activated carbon from date stones by physical activation with steam. *Journal of Analytical and Applied Pyrolysis*, *82*(1), pp.70-77.