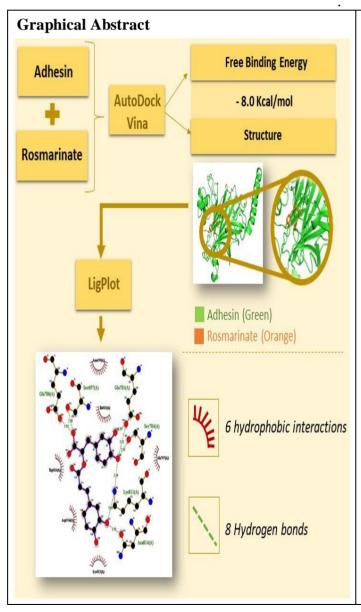


MOL2NET, International Conference Series on Multidisciplinary Sciences CHEMINFOUNC-02: Chemoinformatics Workshop, UNC Chape Hill, USA, 2020

Rosemary (Rosmarinus officinalis) against Streptococcus mutans adhesins

Estela Fernandes e Silva ^{a*}; Paula Fernandes e Silva ^b;

a Doctor in Physiological Sciences by Universidade Federal do Rio Grande - FURG, Rio Grande (Rio Grande do Sul), Brasil b Dentist by Universidade Federal de Pelotas, Pelotas (Rio Grande do Sul), Brasil



*e-mail address: star.fs@hotmail.com

Abstract. *The Streptococcus mutans is one of the* main causes of pathologies such as caries. To generate its effects, S.mutans has several including adhesion mechanisms, between microorganisms and microorganisms in tooth enamel. Adhesins are surface or cell wall proteins of S. mutans fundamental to the adhesion process. Thus, blocking this type of protein could represent an inhibition or deceleration of the caries process. The Rosemary (R. officinalis L.) can promote several pharmacological effects due to the interaction between the molecules of the plant and the organic systems. The objective of this study was to verify the possible interaction between Rosemary and adhesion protein (antigen *I* / *II*) of S. mutans through molecular docking. First, we prepare the receptor (adhesin) by removing the heteroatoms using the UCSF Chimera. Then, we made several preparations in the receptor and in the ligand (Rosemary) using AutoDock Tools. Finally, the docking simulation took place in AutoDock Vina. The V-region of S. mutans antigen I/II (adhesin) and Alecrim connected with a free binding energy of -8.0 Kcal/mol. The molecules established 08 hydrogen 06 hydrophobic interactions. bonds and Considering the anti-microbial action of rosemary associated with its binding potential in adhesins demonstrated in the docking, Rosemary can be a potent aid in combating caries in dental products.

Introduction

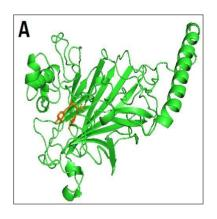
O Streptococcus mutans is a type of gram-positive and anaerobic cocccus present in smooth surface caries lesions (1). Although caries is multifactorial (2), the S. mutans may be the primary etiologic agent in some types of caries (3). The adhesins of S. mutans are surface proteins fundamental in the plate-biofilm interaction (4,5), being this interaction necessary for the formation of caries. In this context, strategies to inhibit the function of adhesins can be decisive for the prevention of caries. The Rosmarinus officinalis L. (rosemary) is a medicinal plant native to the Mediterranean region (6), which demonstrated antibacterial action (7) and could act on adhesins to prevent cavities. Therefore, the objective of this study was to verify the potential for binding between Rosemary and a S. mutans adhesin.

Materials and Methods

The adhesion structure (receptor) was obtained from Protein Data Bank PDB (PDB ID: 1JMM; name Crystal structure of the V-region of Streptococcus mutans antigen I/II) (8) and Rosemary (ligand) (PubChem was obtained from Pubchem ID: 5099: name Rosmarinate/Labiatenic acid) (9). We used the UCSF chimera (available to download at http://www.cgl.ucsf.edu/chimera/download.html) for remove heteroatoms from the adhesin. Then, we prepare receptor and ligand input files using AutoDockTools software for AutoDockVina (10). To perform a blind (coverage of all protein and high number for exhaustiveness) docking simulations, we configure grid box as: size x = 56 Å; size y = 66 Å; and size z = 68 Å; and center box coordinates are x = 43.104 Å center; y = 20.547 Å center; z = -5.781 Å; considering exhaustiveness as 500. Molecular docking simulations were performed with AutoDock Vina (10). The Free Energy of Binding (FEB) of docked ligand-receptor was estimated in Kcal/mol. Visual analysis of docking results was performed with PyMol (available for download https://pymol.org/2/) and for check the types of connections between molecules we used the LigPlot (11).

Results and Discussion

The V-region of S. mutans antigen I/II (adhesin) and Alecrim connected with a free binding energy of -8.0 Kcal/mol. The molecules established 08 hydrogen bonds through the following adhesin amino acids: Glutamine (three bonds); Serine (two bonds); Lysine (two bonds) and Asparagine (one bond). Besides that,occurred 06 hydrophobic interactions between molecules, involving Asparagine; Interleucine; Alanine; Lysine; Aspartate and Tryptophan (adhesin amino acids). Considering the antimicrobial action of rosemary (7) associated with its binding potential in adhesins demonstrated in the docking, Rosemary can be a potent aid in combating caries in dental products.



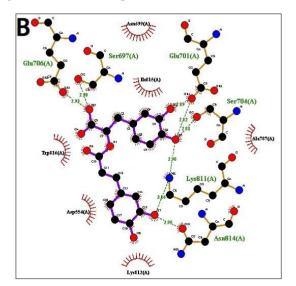


Figure 1: V-region of S. mutans antigen I/II (adhesin) (green) connected to Rosmarinate (orange) (A). Adhesin and Rosmarinate interaction detailed (B): Black or red circles – Adhesin or Rosmarinate atoms; Purple strokes – bonds between the atoms of Rosmarinate; Orange strokes – bonds between the atoms of Adhesin; Dotted green lines – Hydrogen bonds with distances (numbers) between Adhesin's amino acids and Rosmarinate and red semi-circles with lines - hydrophobic interactions.

Conclusions

Molecular docking demonstrated the potential of Rosemary as an aid in the fight against caries, being able to compose dental products.

References

- 1. Wolinsky LE. Cárie e Cariologia. In: Nisengard, RJ, Newman, MG (Ed) Microbiologia Oral e Imunulogia. Rio de Janeiro: Guanabara Koogan; 1997. p. 293–8.
- 2. Fitzgerald RJ, Keyes PH. Demonstration of the etiologic role of streptococci in experimental caries in the hamster. J Am Dent Assoc. 1960;
- 3. Jorge AOC. Microbiologia de cárie dentária. In: Jorge, A O C (Ed) Microbiologia Bucal. Vila Mariana: Livraria Santos Editora; 1995. p. 50–64.
- 4. Nogueira RD, Borges MCL, Talarico MLS, Ferriani VPL, Mattos-Graner RDO. Vacinas anticárie – desafios Anticaries vaccine – challenges. Rev Inst Ciência Saúde. 2008;
- 5. Pinto LP, Queiroz LMG, Nonaka CFW, Nascimento GJF do. Aspectos imunológicos da cárie dentária. Rev da Fac Odontol Porto Alegre. 2005;
- 6. De Oliveira JR, Camargo SEA, De Oliveira LD. Rosmarinus officinalis L. (rosemary) as therapeutic and prophylactic agent. Journal of Biomedical Science. 2019.
- 7. Bernardes WA, Lucarini R, Tozatti MG, Flauzino LGB, Souza MGM, Andradee Silva ML, et al. Antibacterial Activity of the Essential Oil from Rosmarinus officinalis and its Major Components against Oral Pathogens. Zeitschrift fur Naturforsch - Sect C J Biosci. 2010;
- 8. Berman HM, Westbrook J, Feng Z, Gilliland G, Bhat TN, Weissig H, et al. The Protein Data Bank (www.rcsb.org). Nucleic Acids Res. 2000;
- 9. Bolton EE, Wang Y, Thiessen PA, Bryant SH. Chapter 12 PubChem: Integrated Platform of Small Molecules and Biological Activities. In: Annual Reports in Computational Chemistry. 2008.
- 10. Trott O, Olson AJ. AutoDock Vina: Improving the speed and accuracy of docking with a new scoring function, efficient optimization, and multithreading. J Comput Chem. 2009;
- 11. Wallace AC, Laskowski RA, Thornton JM. Ligplot: A program to generate schematic diagrams of protein-ligand interactions. Protein Eng Des Sel. 1995;