

6th International Electronic Conference on Medicinal Chemistry

1-30 November 2020 sciforum.net/conference/ECMC2020

sponsored by
pharmaceuticals

Bactericidal action of cinnamon, clove and cajeput oils loaded onto CA/PCL wet-spun fibers for a localized, controlled biomolecule delivery

<u>Helena P. Felgueiras</u>*, Natália C. Homem, Marta A. Teixeira, Ana R. M. Ribeiro, Joana C. Antunes, M. Teresa P. Amorim

Centre for Textile Science and Technology (2C2T), University of Minho, Campus de Azurém 4800-058 Guimarães, Portugal

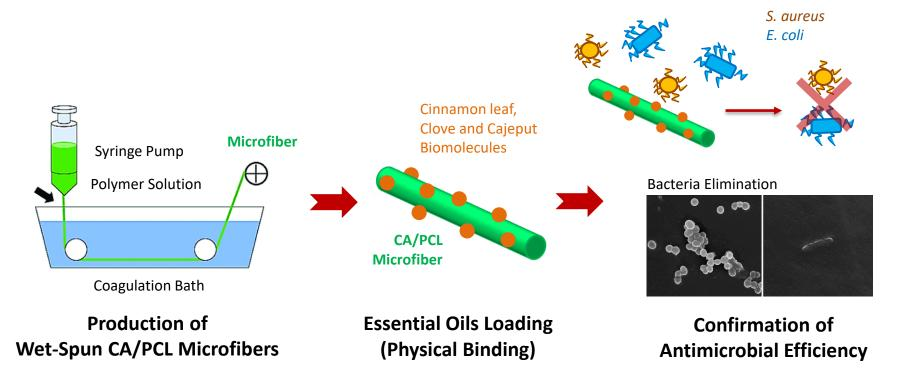
* Corresponding author: <u>helena.felgueiras@2c2t.uminho.pt</u>



Universidade do Minho Escola de Engenharia



Bactericidal action of cinnamon, clove and cajeput oils loaded onto CA/PCL wet-spun fibers for a localized, controlled biomolecule delivery



(Representation not to scale)



6th International Electronic Conference on Medicinal Chemistry 1-30 November 2020

sponsored: MDPI

pharmaceutic

Abstract

Essential oils (EOs), which are complex biomolecules composed of volatile compounds, have emerged as a new strategy to deal with bacterial infections and as a valid alternative to synthetic drugs. Here, we report the modification of biodegradable wet-spun microfibers composed of cellulose acetate (CA) and polycaprolactone (PCL) with EOs, aiming at their localized, controlled release. Cinnamon leaf oil (CLO), cajeput oil (CJO), and clove oil (CO) were selected from a group of 20 EOs according to their minimal inhibitory concentration (MIC) against Staphylococcus aureus (<22.4 mg/mL) and Escherichia coli (<11.2 mg/mL). CA/PCL prepared at 10% and 14% wt in a 3/1 ratio in acetic acid and acetone were processed in the form of microfibers by wet-spinning at an extrusion rate of 0.5 mL/h directly into an ethanol coagulation bath. Microfibers were modified by immersion in ethanol solutions containing EOs at 2xMIC and ampicillin (control antibiotic). Incorporation was confirmed by UV-VIS, FTIR and TGA. After 72h, fibers contained ampicillin at MIC but only 14%, 66% and 76% of MIC for CLO, CO and CJO, respectively. Unloaded and loaded microfibers were characterized as uniform and homogeneous. Data showed that even at small amounts the EO-modified microfibers were effective against the tested bacteria. Considering the amount immobilized, CLO-containing fibers were deemed the most effective from the group, suggesting a superior affinity of the EOs active groups towards the CA/PCL matrix. These results indicate that CA/PCL microfibers loaded with EOs can be easily produced and applied in scaffolds for biomedical applications.

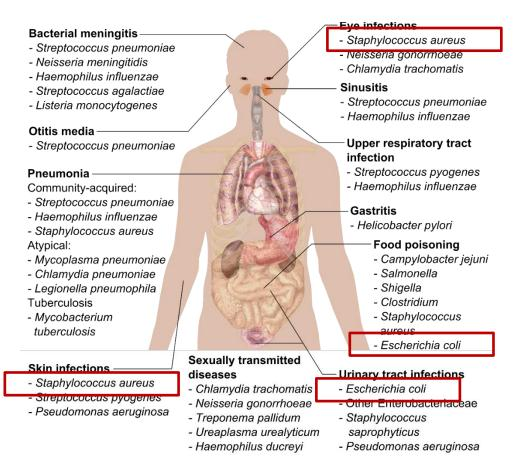
Keywords: microfibers; biocompatible polymers; essential oils; surface modification; bactericidal effect; localized biomolecule action.

pharmaceutic

sponsored: MDP



Introduction - Bacterial Infections



Recent projections indicate that bacterial infections may be the cause of approximately **10 million** annual deaths worldwide by 2050

sponsored:



6th International Electronic Conference on **Medicinal Chemistry** 1-30 November 2020

Willyard, C.. Nature 2017, 543, 15.

pharmaceutica

Introduction - Conventional Treatments vs Essential Oils (EOs)

Antibiotics/Antiseptic Agents



Target bacterial functions, growth processes or the bacterial cell wall **bactericidal** activities.

Rising of antibiotic resistant pathogens

᠊ᡗᢣ

Inefficient

Essential Oils



EOs are produced by more than 17,500 species of plants



Volatile biomolecules endowed with antimicrobial and regenerative potential

Alternative

pharmaceutic

Tavares et al., Antibiotics 2020, 9, 314 - doi:10.3390/antibiotics9060314; Tavares et al., Biomolecules 2020, 10, 148 - doi:10.3390/biom10010148



6th International Electronic Conference on Medicinal Chemistry 1-30 November 2020

sponsored:

Introduction - EOs Drawbacks

- cytotoxic at increased concentrations, which prevents systemic delivery;
- present low resistance to degradation by external factors (e.g. temperature, light, moisture);
- highly volatile in their free, unloaded form.

Tavares et al., Antibiotics 2020, 9, 314 - doi:10.3390/antibiotics9060314

sponsored:

pharmaceutic



Engineer a biodegradable microfibrous target-delivery platform for EOs, that overcomes these biomolecules limitations for applications in infection control.

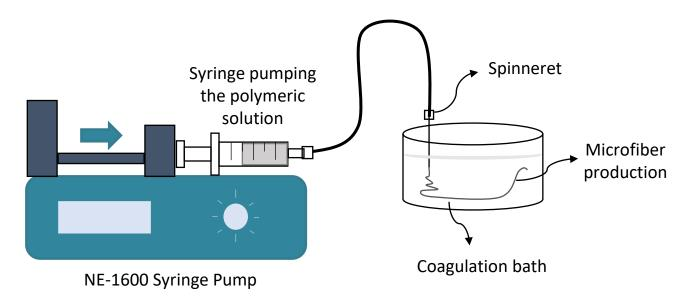






Methods - Wet-Spinning

Non-solvent induced phase inversion approach that allows the production of continuous polymeric **microfibers, with a uniform morphology**, by injecting a polymer solution into a non-solvent coagulation bath that prompts the solidification of the extruded material.



Felgueiras et al 2019 IOP Conf. Ser.: Mater. Sci. Eng. 634 012033, doi:10.1088/1757-899X/634/1/01203

sponsored:

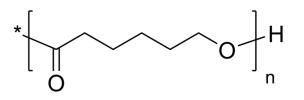
pharmaceutic



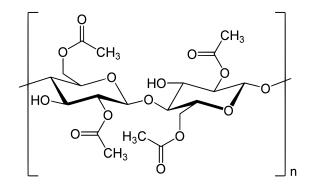
Methods - Microfiber Production

Biodegradable Polymers:

Polycaprolactone (PCL)



Cellulose Acetate (CA)



sponsored:

MDP

pharmaceutic

Polymeric solution preparation:

Solvents – acetic acid and acetone Polymer ratio – 3:1 CA/PCL (10/14 wt%) Solubilization conditions – 1 h at 75 °C and 200 rpm

Wet-spinning processing conditions:

Flow Rate – 0.5 mL/h Needle Gauge – 18 Coagulation bath – Ethanol Temperature of extrusion – 21 to 22 °C



Results & Discussion - EOs Minimum Inhibitory Concentrations (MICs)

20 EOs with antimicrobial potential were examined for their MICs against the **Gram-positive** *Staphylococcus aureus* and the **Gram-negative** *Escherichia coli* bacteria, at initial concentration of 1x10⁷ CFUs/mL

| | | | | S. aureus | E. coli |
|--|--------------|---------|-------------|--|--|
| Most effective: Cinnamon leaf oi Clove oil – CO Cajeput oil – CJO | | | (a) Control | © © 8 | A |
| <u>Control Antibioti</u> Ampicillin - A | <u>c</u> : | | | | |
| | | | | 28 25 000 x 100 kV SE TLD 5 3 mm 11.9 µm SEMAT/UM Sa | 25 000 x 100 kV SE TLD 50 mm 119 µm SEMAT7UM Ec |
| Antimicrobial | MICs (mg/mL) | | | | |
| Agents | S. aureus | E. coli | | | |
| CLO | 0.82 | 0.82 | (b) CLO | | F |
| СО | 0.83 | 0.83 | | a contraction | |
| CJO | 22.38 | 11.19 | | | |
| Α | 0.03 | 0.03 | | mag HV mode det WD HFW 4 ym 4 ym 5 EMAT/UM 16 | mag HV mode det WD HFW <u>4 ym</u> 2 5000 x 10.0 kV SE TLD 5.0 mm 11.9 ym SEMAT/UM 22 |

 $SD < \pm 0.5 \text{ mg/mL}$



6th International Electronic Conference on Medicinal Chemistry 1-30 November 2020 Tavares et al., Antibiotics 2020, 9, 314 - doi:10.3390/antibiotics9060314

sponsored:

pharmaceutic

Results & Discussion - Loading Efficiency

EOs Incorporation:

Substrate – CA/PCL microfibers Solvent – Ethanol EOs concentration – 2 x MIC value Conditions – 72 h at RT and 200 rpm, protected from light

Loading Efficiency:

(mapped by UV-vis spectroscopy at 280 nm)

| Antimicrobial Agents | Loading (MIC %, SD < ± 3.0%) | Concentration (mg/mL) |
|----------------------|---------------------------------|--------------------------|
| CLO | 14.42 | 0.12 |
| <u> </u> | 66.08 | 0.55 |
| CJO | 76.48 | 17.12 |
| A* | 106.37 | 0.03 |

pharmaceutic

sponsored: MDP

*Ampicillin was used as control to determine the maximum period for immobilization.

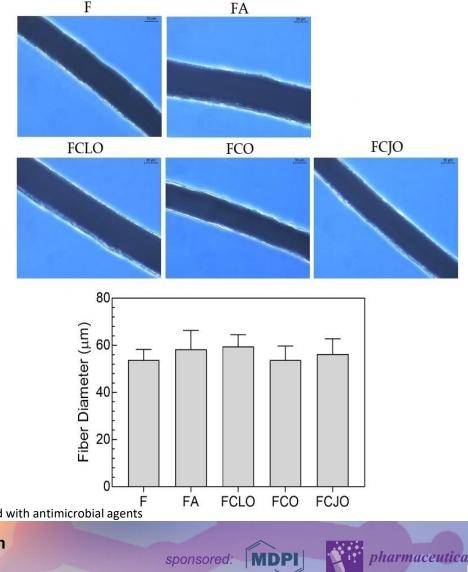


Results & Discussion - Fiber Morphology

Microfibers Observation: Brightfield microscopy

40x Magnification (30 μm scale bar)

Fibers presented a **uniform**, **homogeneous morphology**, free from defects.



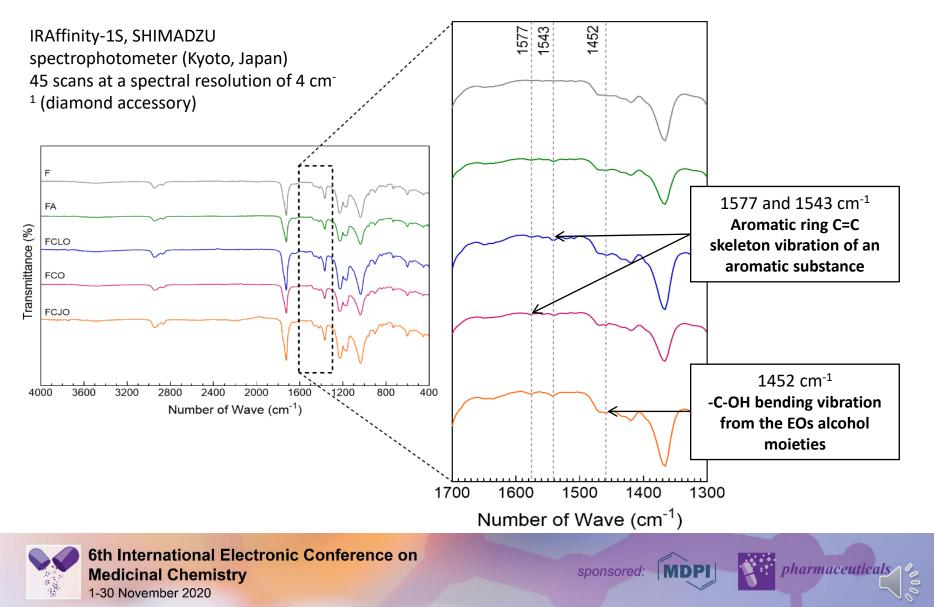
Fibers Diameters: Averaged from 40 measurements

Diameters ranged between **54-59** μ m.

* F – unloaded microfiber; FA, FCLO, FCO and FCJO – microfibers loaded with antimicrobial agents

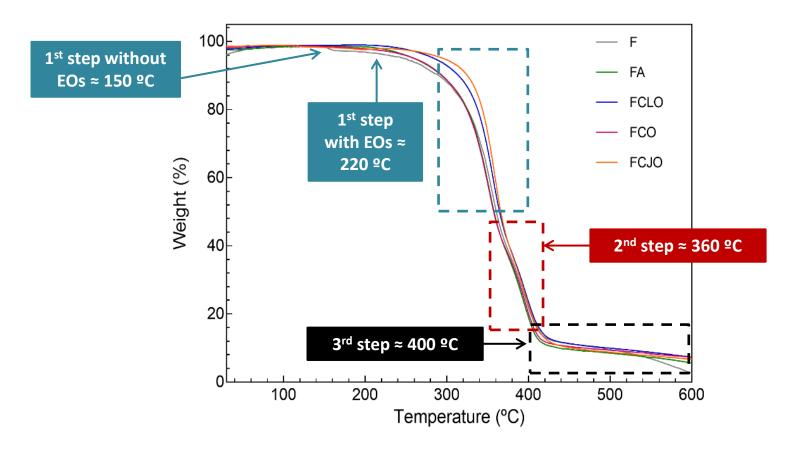


Results & Discussion - Chemical Characterization



Results & Discussion - Thermal Stability

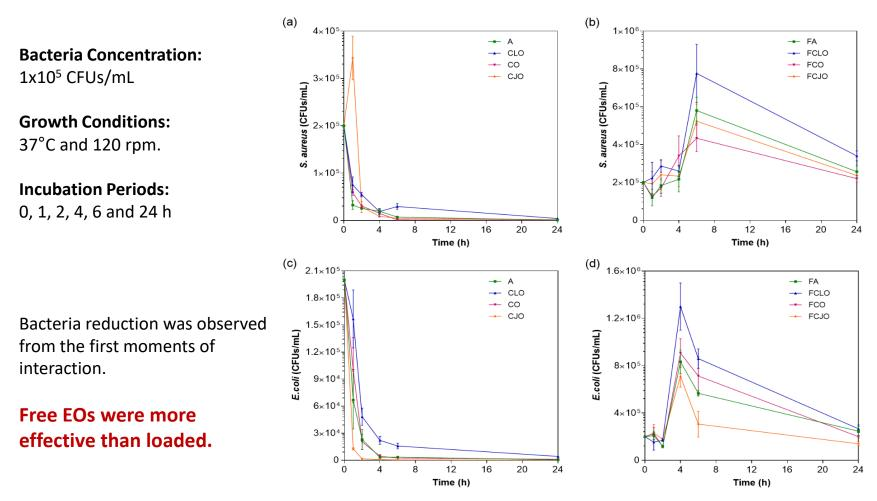
STA 7200 Hitachi[®] (Fukuoka, Japan) with platinum pan N_2 atmosphere, flow rate of 200 mL/min and T rise of 20°C/min





pharmaceutica

Results & Discussion - Antimicrobial Action: Killing Time Kinetics





6th International Electronic Conference on Medicinal Chemistry 1-30 November 2020

sponsored: MDPI



Results & Discussion - Antimicrobial Action: Killing Time Kinetics

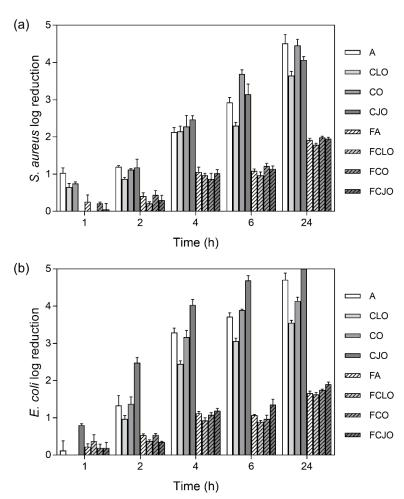
Bacteria Concentration: 1x10⁵ CFUs/mL

Growth Conditions: 37°C and 120 rpm.

Incubation Periods:

0, 1, 2, 4, 6 and 24 h

Log reduction was most significant after 24 h of culture. At this point, it was evident that *S. aureus* was more susceptible to the prolonged action of the EOs than the *E. coli*, the only exception being the CJO.





6th International Electronic Conference on Medicinal Chemistry 1-30 November 2020

sponsored: MDPI

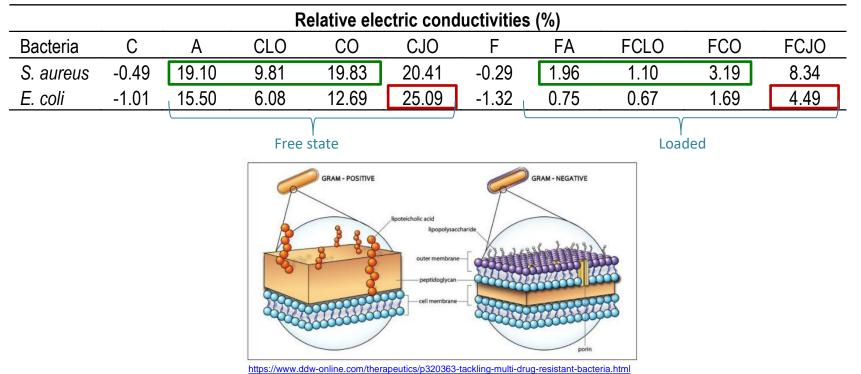


Results & Discussion - Antimicrobial Action: Membrane Permeability

Bacteria Concentration: 1x10⁵ CFUs/mL (adjusted in 5% glucose)

Growth Conditions: 37°C and 120 rpm for 6 h

Conductance of bacteria suspensions can be used to examined the cell membrane penetration by antimicrobial agents.



🕅 👔 pharmaceutic

sponsored: MDPI



Conclusions

EOs were successfully immobilized onto CA/PCL wet-spun fibers;

Microfibers displayed a **uniform and homogeneous** morphology with little variations in diameter;

FTIR and TGA data confirmed the successful incorporation of the EOs within the fibers by detecting characteristic peaks of the EOs and by demonstrating the increased overall **thermal stability** of the polymeric blend, respectively;

Even at small amounts, below MIC value, the **EOs-modified microfibers promoted cell death** compared to the control groups (unloaded and ampicillin-modified fibers), by disrupting and permeabilizing the cell cytoplasmic membrane;

The results demonstrated the potential of CA/PCL wet-spun microfibers loaded with EOs for applications in biomedicine, in which treatment of infections are a main target.

Full paper at: <u>https://doi.org/10.3390/biom10081129</u> Felgueiras, H.P., et al. Biomolecules 2020, 10, 1129



sponsored:

pharmaceuti

Acknowledgments

2C2T Group



Universidade do Minho Escola de Engenharia

Thank you for your attention.



This work is financed by FEDER funds through COMPETE and by national funds through FCT via the projects

POCI-01-0145-FEDER-028074 (PEPTEX) and UID/CTM/00264/2019.

sponsored:

MDPI

pharmaceutic

