



Proceedings Instrumental and Sensory Properties of Cowpea and Whey Protein Concentrate-Fortified Extruded Rice Snacks ⁺

H. N. N. Dilrukshi 1,2,*, D. D. Torrico 1, M. A. Brennan 1 and C. S. Brennan 1

- ¹ Department of Wine, Food and Molecular Biosciences, Lincoln University, P.O. Box 84, Lincoln, Christchurch 7647, New Zealand; email1@gmail.com (D.D.T.); email1@gmail.com (M.A.B.); email1@gmail.com (C.S.B.)
- ² Department of Livestock and Avian Sciences, Faculty of Livestock, Fisheries and Nutrition, Wayamba University of Sri Lanka, Makandura, Gonawila (NWP) 60170, Sri Lanka
- * Correspondence: hnndilrukshi@gmail.com; Tel.: + 64-225-848-690
- + Presented at the 1st International Electronic Conference on Food Science and Functional Foods, 10–25 November 2020; Available online: https://foods_2020.sciforum.net/.

Received: date; Accepted: date; Published: date

Abstract: Consumers are being encouraged to increase their protein and fibre consumption through convenient and healthy food products. Six samples of extruded rice snacks were developed by substituting rice flour with cowpea flour and whey protein concentrate (WPC). Texture and colour were assessed instrumentally, and sensory analysis was conducted by an untrained panel (N = 70) who rated overall liking using the 9-point hedonic scale, and a CATA (Check-All-That-Apply) question with 37 attributes and emotions. Hedonic scores of the texture, taste and overall liking were significantly different across samples (p < 0.05). The crispy and crunchy CATA attributes were associated with 10–15% cowpea and 5% WPC. Correlations between mechanical and sensory texture and colour were non-significant (p > 0.05). A principal component analysis (PCA) revealed the positive associations between the groups, crispiness and L* value, and hardness b* and a* values, respectively. The results of the present study will help to guide for innovative high protein and fibre plant food designs and formulations.

Keywords: extruded snacks; cowpea; whey proteins; texture; colour; sensory

1. Introduction

Extrusion has become a preferred food processing technology, which creates highly expanded products with a wide variety of textures and mouth feelings, with convenience. It offers an excellent avenue to combine different ingredients in ready-to-eat snacks and breakfast cereals. In recent times, research has been focused on enriching the nutrition value of extruded snacks with protein and fibre, through the addition of legumes, fruits, vegetables and food industry by-products [1–3]. These additions reduce carbohydrate-rich, high glycaemic products, and improve bioactive components in snacks [4,5]. Simultaneously, considerable interest in the nutritional profile of cereal-based ready-to-eat snacks has been shown by the consumers. In this regard, the industry challenge is to produce nutritionally fortified snacks with acceptable physical and sensory properties.

Various researchers have strived to enhance the nutritional profiles of different extruded products by combining cereals, legumes and food sources. Cowpea (*Vigna unguiculata*) is a food legume which contains 24.2% protein, 63.5% carbohydrates, 14.4% dietary fibre and 2.5% of fat on a dry matter basis, and has a complementary amino acid pattern to cereal grains [6]. The chemical profile of cowpea includes several bioactive compounds leading to antidiabetic, antihypertensive hypocholesterolaemia, anticancer and anti-inflammatory effects [7–9]. This study aimed to assess the

instrumental and sensory properties of extruded ready-to-eat snacks rich in fibre and protein using three different ingredients; rice, cowpea and whey protein concentrate.

2. Materials and Methods

2.1. Materials and Extrusion Processing

Rice flour and cowpea (*Vigna unguiculata*) seeds were obtained from Yogijis Food Mart (Christchurch, New Zealand), and WPC was obtained from the Kiwi Nutrition and Health Ltd. (Wellington, New Zealand). Whole grain cowpea seeds were ground in a lab-scale mill (Disc mill, 3310 Perten) with 1 mm screen size. Rice flour (100–50): cowpea flour (10–30): WPC (05–20) composites were prepared by using a lab-scale food mixer, and the flours were then stored at 4 °C until extruded. A co-rotating twin-screw extruder (Clextral BC21 twin- screw co-rotating, self-wiping extruder Clextral; Firminy Cedex, France), was used to obtain rice-based extrudates containing cowpea and WPC in five different combinations and used rice as control. Process conditions were screw speed at 252 rpm, die temperature at 111.5 °C feed rate at 7.98 kg h⁻¹, water rate at 90.67 kg h⁻¹, and die diameter was 3 mm.

2.2. Colour Analysis

The colour of the extruded snack samples was measured in terms of L* (brightness), a* (redness) and b* (yellowness) by using a tristimulus colour analyser (Minolta Chroma Meter CR 210, Minolta Camera Co., Japan). The instrument was calibrated using a standard white tile (L* = 98.03, a* = -0.23, b* = 0.25). Prior to colour analysis, the extrudates were ground using lab- scale grinder. Total colour change (Δ E) and the browning index (BI) were calculated according to the following equations [10].

$$\Delta E^* = \sqrt{\Delta L^{*2} + \Delta a^{*2} + \Delta b^{*2}}$$
$$BI = \left(100 \times \frac{(X - 0.31)}{0.17}\right)$$
Where X = (a* + 1.75)/(5.645L* + a* - 0.3012b*)

2.3. Texture Analysis

The crispiness, and hardness of extruded snack were evaluated using 5-bladed Kramer Shear Cell (HDP/KS5), Texture Analyser (TA.XT2; Stable Micro Systems, Godalming, UK) equipped with a 50 kg load cell. The shear cell was filled to 50%. The test speed was set at a test Speed: 2.0 mm/s, and distance: 48 mm. The hardness (maximum force) and crispiness (number of peaks) were recorded [11].

2.4. Sensory Analysis

This research protocol was approved by the Lincoln University Human Ethics Committee (2020-30). The consumer study was conducted at the Lincoln University in partitioned booths under cool natural fluorescent lighting. Computerised questionnaires were administered (RedJade® Sensory Solutions, LLC, CA, USA). Consumers (N = 70) were recruited from the staff and postgrads students. Each panellist was served five pieces of six extruded snack formulations, labelled with three-digit codes, following a counter-balanced presentation order. Unsalted crackers and water were provided for palate cleansing.

2.5. Statistical Analysis

CATA (Check-All-That-Apply) data, Penalty analysis (JAR-Just above right), correspondence analysis was performed using XLSTAT statistical software (Addinsoft, NY, USA). Analysis of variance (ANOVA), and Tukey's tests (p < 0.05) were carried out to determine whether differences existed among treatments in terms of colour, texture and sensory liking scores.

3. Results and Discussion

Instrumental Texture and Colour Analysis

According to Table 1, cowpea and WPC additions yielded instrumental colour changes in the snacks, based on significantly (p < 0.05) different L* a* b* values across treatments. Extrusion treatment affected the colour by decreasing lightness (L*) and increasing the redness or greenness (a*), and yellowness or blueness (b*) in snacks. The browning index was increasing accordingly with the cowpea flour and WPC substitution. The L* was highest for control (75.92) and lowest for 30% CPF + 20% WPC addition (65.75). All cowpea and whey protein concentrate added samples were significantly darker than control. A decrease in lightness can be explained by the Maillard reaction between the carbonyl components of the reducing sugars and amines from the protein at high temperatures [12]. Protein aggregation and formation of disulphides at the same correlated with the increasing red colour in snacks formulations [13]. The addition of 10–25% cowpea and 5–15% WPC resulted in no significant differences (p < 0.05) in crispiness compared to control. On the other hand, hardness was increased significantly (p < 0.05) in treatments with 15–30% cowpea incorporations. When increasing the proportion of legume, fibres are also increased in extrudates accordingly, since they interfere in air bubble formation and increase the thickness of the air cell walls, resulting in a harder product [14].

The mean scores of sensory liking for extrudates are given in Table 2. Based on the hedonic rating of 1–9, mean scores for sensory attributes >5 were obtained indicating that appearance, colour, aroma, overall flavour, texture, aftertaste, and overall acceptability attributes were moderately liked by panellists. Overall, cowpea and WPC addition improved the sensory liking scores of the extrudates compared to the control. The results show that there were no significant differences (p < 0.05) in appearance, colour, aroma and overall flavour of all extrudates. In terms of sensory liking scores, 15% CPF and 5% WPC incorporation scored appearance (5.97), colour (6.19), aroma (5.73) and overall flavour (5.89) more favourably than the other combinations and to the control. Overall flavour scores were indicative that consumers did not detect the beany flavours. This may be due to desirable nutty smells due to browning reactions during the extrusion process and removal of beany flavour from legumes by extrusion [11]. In general, the moderate sensory scores from this study were indicative of acceptable cowpea and WPC-based snack product to consumers.

Colour Properties					Texture		
L*	L* a*		ΔΕ	BI	Crispiness	Hardness	
75.92 ± 0.93 a	-0.45 ± 0.02 e	12.24 ± 0.21 d	-	-	45.40 ± 6.23 a	223.35 ± 10.67 °	
68.30 ± 0.98 b	0.32 ± 0.05 d	12.77 ± 0.46 d	7.69	20.56	39.80 ± 4.32 a	243.32 ± 12.88 °	
68.07 ± 0.65 ^b	2.26 ± 0.08 ^c	18.90 ± 0.79 ^c	10.65	34.29	37.80 ± 2.17 ^a	308.9 ± 32.3 ^b	
67.14 ± 0.72 b,c	3.06 ± 0.13 a	21.62 ± 0.06 a	13.32	41.38	40.40 ± 1.14 a	326.2 ± 22.6 ^b	
65.93 ± 0.97 °	2.34 ± 0.09 c	20.07 ± 0.14 b	13.00	38.13	38.80 ± 1.30 a	339.11 ± 20.18 b	
65.75 ± 0.33 ^c	2.69 ± 0.12 ^b	21.83 ± 0.47 a	14.33	42.47	23.80 ± 6.83 ^b	446.11 ± 15.46 ª	
	$\begin{array}{c} - \\ 75.92 \pm 0.93 \\ a \\ 68.30 \pm 0.98 \\ b \\ 68.07 \pm 0.65 \\ b \\ 67.14 \pm 0.72 \\ b,c \\ 65.93 \pm 0.97 \\ c \end{array}$	L* a^* 75.92 ± 0.93 ° $-0.45 \pm 0.02 °$ 68.30 ± 0.98 ° $0.32 \pm 0.05 d$ 68.07 ± 0.65 ° $2.26 \pm 0.08 °$ 67.14 ± 0.72 ° $3.06 \pm 0.13 °$ 65.93 ± 0.97 ° $2.34 \pm 0.09 °$	L* a^* b^* 75.92 \pm 0.93 a $-0.45 \pm 0.02^{\text{ c}}$ $12.24 \pm 0.21^{\text{ d}}$ 68.30 \pm 0.98 b $0.32 \pm 0.05^{\text{ d}}$ $12.77 \pm 0.46^{\text{ d}}$ 68.07 \pm 0.65 b $2.26 \pm 0.08^{\text{ c}}$ $18.90 \pm 0.79^{\text{ c}}$ 67.14 \pm 0.72 bc $3.06 \pm 0.13^{\text{ a}}$ $21.62 \pm 0.06^{\text{ a}}$ 65.93 \pm 0.97 c $2.34 \pm 0.09^{\text{ c}}$ $20.07 \pm 0.14^{\text{ b}}$	L*a*b* ΔE 75.92 ± 0.93^{a} -0.45 ± 0.02^{e} 12.24 ± 0.21^{d} $ 68.30 \pm 0.98^{b}$ 0.32 ± 0.05^{d} 12.77 ± 0.46^{d} 7.69 68.07 ± 0.65^{b} 2.26 ± 0.08^{c} 18.90 ± 0.79^{c} 10.65 $67.14 \pm 0.72^{b,c}$ 3.06 ± 0.13^{a} 21.62 ± 0.06^{a} 13.32 65.93 ± 0.97^{c} 2.34 ± 0.09^{c} 20.07 ± 0.14^{b} 13.00^{c}	L*a*b* ΔE BI75.92 ± 0.93 a $-0.45 \pm 0.02 e^{c}$ $12.24 \pm 0.21 d^{d}$ $ -$ 68.30 ± 0.98 b $0.32 \pm 0.05 d^{d}$ $12.77 \pm 0.46 d^{d}$ 7.69 20.56 68.07 ± 0.65 b $2.26 \pm 0.08 e^{c}$ $18.90 \pm 0.79 e^{c}$ 10.65 34.29 67.14 ± 0.72 b,c $3.06 \pm 0.13 a^{d}$ $21.62 \pm 0.06 a^{d}$ 13.32 41.38 65.93 ± 0.97 e^{c} $2.34 \pm 0.09 e^{c}$ $20.07 \pm 0.14 b^{d}$ 13.00 38.13	L*a*b* ΔE BICrispiness75.92 \pm 0.93 a $-0.45 \pm 0.02^{\circ}$ $12.24 \pm 0.21^{\circ}$ $ 45.40 \pm 6.23^{\circ}$ 68.30 \pm 0.98 b $0.32 \pm 0.05^{\circ}$ $12.77 \pm 0.46^{\circ}$ 7.69 20.56 $39.80 \pm 4.32^{\circ}$ 68.07 \pm 0.65 b $2.26 \pm 0.08^{\circ}$ $18.90 \pm 0.79^{\circ}$ 10.65 34.29 $37.80 \pm 2.17^{\circ}$ $67.14 \pm 0.72^{\circ} bc$ $3.06 \pm 0.13^{\circ}$ $21.62 \pm 0.06^{\circ}$ 13.32 41.38 $40.40 \pm 1.14^{\circ}$ $65.93 \pm 0.97^{\circ}$ $2.34 \pm 0.09^{\circ}$ $20.07 \pm 0.14^{\circ}$ 13.00 38.13 $38.80 \pm 1.30^{\circ}$	

 Table 1. Mean values (and standard deviations) of colour and texture parameters.

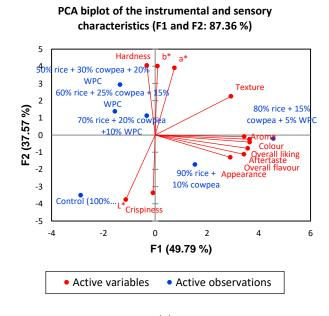
* The same letter in superscript within column indicates homogeneous groups established by ANOVA (p < 0.05).

Table 2. Mean scores (and standard deviations) of consumer responses based on a 9-point hedonic scale for sensory attributes.

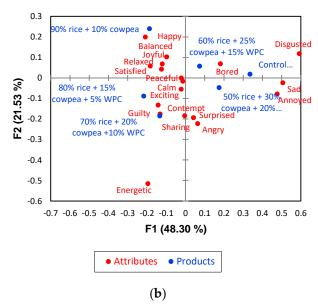
Sample	Appearance	Colour	Aroma	Overall Flavour	Texture	After Taste	Overall Liking
Control	5.70 ± 1.77 a	5.65 ± 1.77 a	5.44 ± 1.30 a	5.17 ± 1.50 ^a	5.29 ± 1.71 ^b	5.04 ± 1.77 ^b	5.11 ± 1.65 ^b
10% CPF	5.69 ± 1.55 a	5.79 ± 1.74 a	5.63 ± 1.38 a	5.80 ± 1.55 ^a	6.16 ± 1.49 a	5.67 ± 1.56 ^{ab}	5.77 ± 1.44 ^{a b}
15% CPF + 5% WPC	5.97 ± 1.52 ^a	6.19 ± 1.31 a	5.73 ± 1.34 a	5.89 ± 1.85 a	6.36 ± 1.51 a	5.99 ± 1.80 a	6.07 ± 1.53 a
20% CPF + 10% WPC	5.61 ± 1.48 a	5.73 ± 1.58 ª	5.56 ± 1.40 a	5.24 ± 1.61 ^a	6.04 ± 1.50 a	5.41 ± 1.58 a,b	5.46 ± 1.58 ^{a b}
25% CPF + 15% WPC	5.53 ± 1.50 ª	5.73 ± 1.56 ª	5.46 ± 1.44 a	5.21 ± 1.70 a	6.04 ± 1.65 a	5.01 ± 1.71 ^b	5.31 ± 1.7 ^{ab}
30% CPF + 20% WPC	5.64 ± 1.60^{a}	$5.69\ \pm 1.48$ a	$5.35\ \pm 1.36\ ^{a}$	5.2 ± 1.63 ^a	$5.99\pm 1.55~^{ab}$	5.06 ± 1.74 $^{\rm b}$	5.20 ± 1.64 ^b

* Mean values in the same row followed by different letters are significantly different (p < 0.05).

In this case, to find out the degree of correlation between instrumental and sensory attributes, Pearson correlation coefficients were obtained (Supplementary Table S3). There were no significant correlations between instrumental colour and sensory colour (r = 0.68 and 0.87) and crispiness and hardness with sensory texture (r = 0.48 and 0.49). Significant correlations were found between hardness and b* value (r = 0.86, p < 0.05) and crispiness and L* value (R - 0.64, p > 0.05), respectively. Some studies have shown that instrumental texture analysis correlates better with sensory results of extruded snacks [15]. The texture of a product is a critical sensory attribute of an extruded snacks. This outcome may be due to the variation between selected instrumental technique and the way consumers perceive food characteristics; because mouth feel of texture and detecting colour are highly variable among individuals and those factors are strongly influenced by the environment [15]. The principal component analysis (PCA) (Figure 1a) allowed to discriminate between the formulations and instrumental/sensory variables. The addition of cowpea flour (20–30%) and WPC (10–20%) to the snack promoted an increase in hardness, and a* and b* colour parameters. The snack with substitutions of 10–15% cowpea flour and 5% WPC showed the highest liked texture and hedonic scores for most of the sensory attributes.



(a)

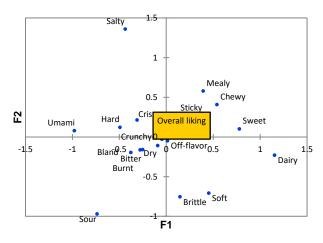


Correspondance analysis of emotional terms (F1 and F2: 69.83 %)

Figure 1. (a) Principal component analysis (PCA) for the levels of substitution of rice flour by cowpea flour and WPC (5%, 10%, 15%, 20%, 25% and 30% w/w) in relation to the Instrumental colour, texture and sensory scores, (b) A bi-plot drawn by the correspondence analysis for CATA (Check-All-That-Apply) emotions.

A bi-plot of correspondence analysis (Figure 1b), explaining 69.83% of the total variance, illustrates the associations between samples and the emotional attributes. More specifically 10–15% cowpea and 5% WPC incorporated snacks were associated with "happy", "balanced", "joyful", "relaxed", "satisfied", "peaceful", "calm" and "exciting". Based on the CATA emotional terms selected by panellists, extruded snacks samples could be classified into two groups, i.e., 1) 10–20% cowpea and 5–10% WPC, and 2) 25–30% cowpea and 15–20% WPC, mainly by the X-axis (F1) that explains 48.30% of the total variance. According to Principal Coordinate Analysis (PCoA; Figure 2), overall liking was associated with the attributes firm, crispy, crunchy and sticky.

The penalty analysis performed for colour, crispiness and hardness. (Supplementary Figure S3) with JAR scale values of 1–3 were categorised as "Too Little," "Just About Right," and "Too Much," respectively. Overall, the percentage of consumers that rated the attributes as just about right increased in all categories with cowpea and WPC addition. Similarly, to hedonic scores, 15% cowpea flour and 5% WPC addition rated as the highest percentages for JAR colour and crispiness with 89% for hardness.



Principal Coordinate Analysis (axes F1 and F2)

Figure 2. Principal coordinates analysis (PCoA) for overall liking and CATA attributes.

4. Conclusions

A cowpea-WPC based gluten-free extruded snack containing 10–15% Cowpea flour and 5% WPC was found to exhibit the most desirable consumer acceptability properties. The study demonstrated that extrusion cooking could be used to develop acceptable and nutritious composite snacks from protein-rich legumes. Cowpea flours and whey protein concentrate considerably increased the protein, fibre and mineral content in the snack when compared to extruded plain rice snacks. Thus, ingredient complementation can strategically be applied in the development of extruded bean-based food products to boost nutritional quality and sensory acceptability.

Supplementary Materials: The following are available online at www.mdpi.com/xxx/s1, Table S3: Correlation values between instrumental and sensory attributes Figure S3 JAR results from consumer acceptance test for extrudates with (a) colour; (b) Crispiness; (c) Hardness.

Author Contributions: Conceptualization, supervision, review and editing: C.S.B., M.A.B. and D.D.T.; H.N.N.D.: conceptualization, conduct experiments, formal analysis, writing—original draft preparation. All authors have read and agreed to the published version of the manuscript.

Conflicts of Interest: The authors declare no conflict of interest.

References

- 1. Beck, S.M.; Knoerzer, K.; Foerster, M.; Mayo, S.; Philipp, C.; Arcot, J. Low moisture extrusion of pea protein and pea fibre fortified rice starch blends. *J. Food Eng.* **2018**, *231*, 61–71.
- 2. Sha, M.; Pathania, S.; Sharma, A. LWT—Food Science and Technology Optimization of the extrusion process for development of high fi bre soybean-rice ready-to-eat snacks using carrot pomace and cauli fl ower trimmings. **2016**, *74*, doi:10.1016/j.lwt.2016.07.031.
- 3. Stojceska, V.; Ainsworth, P.; Plunkett, A.; Ibanoğlu, Ş. The advantage of using extrusion processing for increasing dietary fibre level in gluten-free products. *Food Chem.* **2010**, *121*, 156–164.
- 4. Arribas, C.; Pereira, E.; Barros, L.; Alves, M.J.; Calhelha, R.C.; Guillamón, E.; Pedrosa, M.M.; Ferreira, I.C.F.R. Healthy novel gluten-free formulations based on beans, carob fruit and rice: Extrusion effect on organic acids, tocopherols, phenolic compounds and bioactivity. *Food Chem.* **2019**, *292*, 304–313.
- 5. Brennan, C.; Brennan, M.; Derbyshire, E.; Tiwari, B.K. Effects of extrusion on the polyphenols , vitamins and antioxidant activity of foods. *Trends Food Sci. Technol.* **2011**, *22*, 570–575.
- Martín-Cabrejas, M. Legumes: Nutritional Quality, Processing and Potential Health Benefits; Martín-Cabrejas, M., Ed.; Royal Society of Chemistry: Cambridge, UK, 2019.
- 7. Holmes, S. Nutrition and the prevention of cancer. J. Fam. Health Care 2006, 16, 43-46.

- 8. Hachibamba, T.; Dykes, L.; Awika, J.; Minnaar, A.; Duodu, K.G. Effect of simulated gastrointestinal digestion on phenolic composition and antioxidant capacity of cooked cowpea (Vigna unguiculata) varieties. *Int. J. Food Sci. Technol.* **2013**, *48*, 2638–2649.
- Ojwang, L.O.; Banerjee, N.; Noratto, G.D.; Angel-Morales, G.; Hachibamba, T.; Awika, J.M.; Mertens-Talcott, S.U. Polyphenolic extracts from cowpea (Vigna unguiculata) protect colonic myofibroblasts (CCD18Co cells) from lipopolysaccharide (LPS)-induced inflammation-modulation of microRNA 126. *Food Funct.* 2015, *6*, 146–154.
- 10. Wani, S.A.; Kumar, P. Influence of different mixtures of ingredients on the physicochemical, nutritional and pasting properties of extruded snacks. *J. Food Meas. Charact.* **2016**, *10*, 690–700.
- 11. Cueto, M.; Farroni, A.; Rodríguez, S.D.; Schoenlechner, R.; Schleining, G.; del Pilar Buera, M. Assessing changes in enriched maize flour formulations after extrusion by means of FTIR, XRD, and chemometric analysis. *Food Bioprocess Technol.* **2018**, *11*, 1586–1595.
- 12. Damodaran, S. Amino acids, peptides, and proteins. In *Food Chemistry*, 3rd ed.; New York, NY, USA, 1996; pp. 412–413.
- Kristiawan, M.; Chaunier, L.; Della Valle, G.; Ndiaye, A.; Vergnes, B. Trends in Food Science & Technology Modeling of starchy melts expansion by extrusion. *Trends Food Sci. Technol.* 2016, 48, 13–26.
- 14. Robin, F.; Dubois, C.; Curti, D.; Schuchmann, H.P.; Palzer, S. Effect of wheat bran on the mechanical properties of extruded starchy foams. *Food Res. Int.* **2011**, *44*, 2880–2888.
- 15. Paula, A.M.; Conti-Silva, A.C. Texture profile and correlation between sensory and instrumental analyses on extruded snacks. *J. Food Eng.* **2014**, *121*, 9–14, doi:10.1016/j.jfoodeng.2013.08.007.

Publisher's Note: MDPI stays neutral with regard to jurisdictional claims in published maps and institutional affiliations.



© 2020 by the authors. Submitted for possible open access publication under the terms and conditions of the Creative Commons Attribution (CC BY) license (http://creativecommons.org/licenses/by/4.0/).