Validation of catenary based methods for cable road layout planning

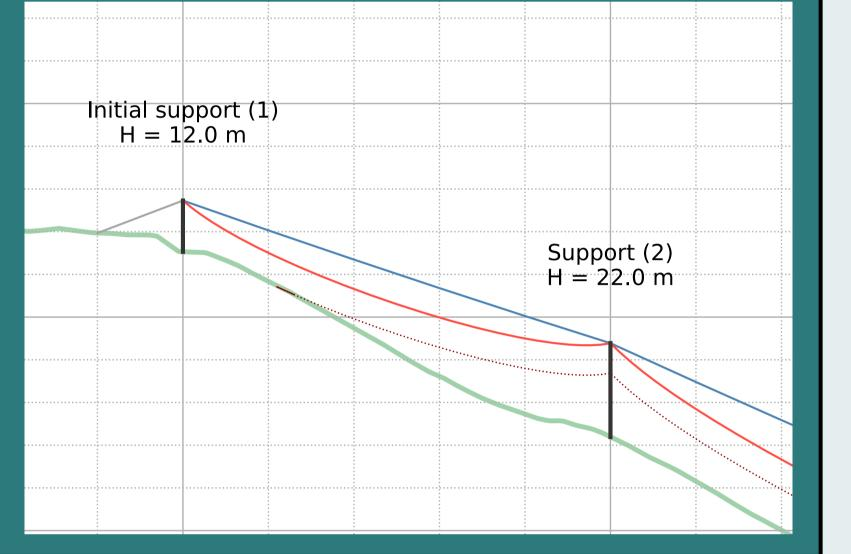
L. Ramstein, L. Bont, F. Frutig and J. Schweier Swiss Federal Institute for Forest, Snow and Landscape Research Contacts: laura.ramstein@wsl.ch and leo.bont@wsl.ch 1st International Electronic Conference on Forests, 15–30 November 2020

Aim of the project: Comparison of theoretical computations of cable line properties with field measurements


- Field measurements of skyline sag and cable tensile force for multi-span, standing skyline configurations (fixed anchored skyline at both ends)
- Comparison of measurements with commonly used calculation method of Pestal (1961) and a close to catenary

Material and methods: Data from modelling and field measurements (conducted in 2020)

Modelled values of skyline sag and cable tensile force based on catenary method (Zweifel, 1960) and visualization of cable system



Skyline sag Measured in the middle of the span for four standard loads (7 to 35 kN) with a Vertex (instrument for foresters to measure height or distance)



WHFF-CH

Cable tensile force Measured with a load cell at the anchor



Results: Zweifel method calculates the measured parameters clearly more precise

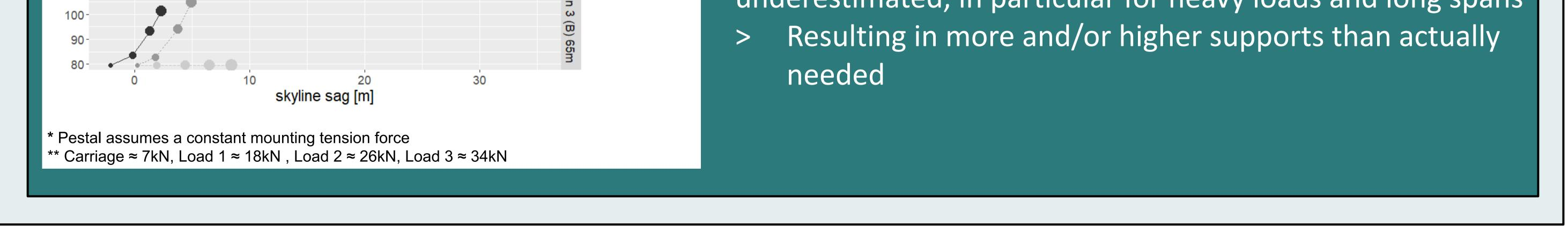
140 120 100[.] 130 120 110 Method N 100-N 90measurement Zweifel 0 120 0 110 Pestal * 110 110-100-90-Load ** unloaded 80 skyline 180 180 carriage Load 1 Load 2 Load 3 140 120 100⁻ 110-

Zweifel

Real cable line properties are accurately mapped, skyline sag
and tensile force are slightly overestimated
> Inclusion of friction forces at intermediate supports
(skyline - saddle) can further improve the accuracy

Pestal

Skyline sag is highly overestimated, tensile forces are highly underestimated, in particular for heavy loads and long spans



Foundation literature

Bont, L., & Heinimann, H.R. (2012). Optimum geometric layout of a single cable road. Eur J Forest Res 131(5), 1439–1448

Pestal, E. (1961). Seilbahnen und Seilkräne für Holz- und Materialtransporte. Georg Fromme & Co.

Zweifel, O. (1960). Seilbahnberechnung bei beidseitig verankerten Tragseilen. Schweizerische Bauzeitung 78(1/2):11