



Proceedings

Synthesis of Epoxyisoindolinones Via Microwave-Assisted Ugi-4CR/Intramolecular-Diels-Alder Reaction ⁺

Fernando Torres-Hernández, Angel Rentería Gómez and Rocío Gámez-Montaño *

Departamento de Química, Universidad de Guanajuato, Noria Alta S/N, Col. Noria Alta,

C.P. 36050 Guanajuato, Gto., Mexico; f.torreshernandez@ugto.mx (F.T.H.)

- * Correspondence: rociogm@ugto.mx; Tel.: +52-473-73-20006 (ext. 8191)
- + Presented at the 24th International Electronic Conference on Synthetic Organic Chemistry, 15 November– 15 December 2020; Available online: https://ecsoc-24.sciforum.net/.

Published: date

Abstract: A series of epoxyisoindolinones were synthesized by microwave-assisted post-IMCR transformation based domino strategy via the Ugi-4CR/Intramolecular-Diels-Alder (U-4CR/IMDA) sequence under mild, solvent-, catalyst free ecofriendly conditions and orthogonal-bifunctional components. Epoxyisoindolinones are a privileged core of high interest in medicinal chemistry mainly for its anticancer activity in several cell lines.

Keywords: multicomponent reactions; Ugi; Diels-alder; epoxyisoindolinone

1. Introduction

Multicomponent reactions (RMC) are one of the most efficient tool in modern organic synthesis, since they have all features that contribute to an ideal synthesis: high atom economy and convergence, efficiency, mild conditions, operational simplicity, broad scope and concomitant step economy compared to other synthetic tools [1–5].

Epoxyisoindolinones are scaffolds present in numerous bioactive molecules. Isoindolinones and epoxyisoindolinones are recognized as privileged cores and are used as building blocks for the design of new pharmacologically active compounds [6,7], they exhibit a wide range of biological activities such as antibiotic, antiviral and anticancer [8–10].

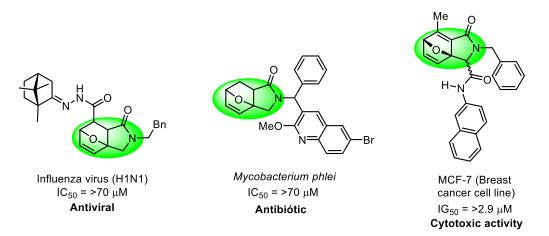
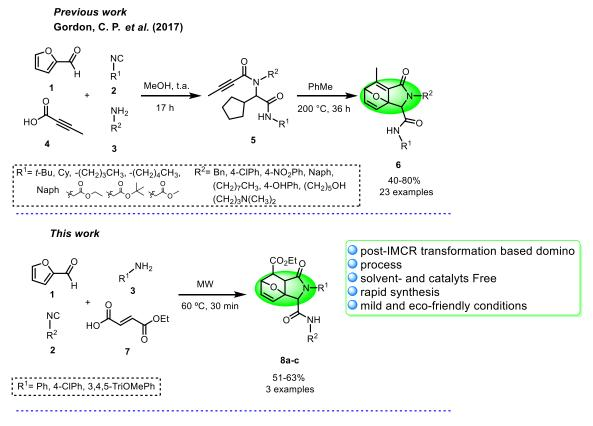


Figure 1. Some representative biological activities of expoxy-isoindolinone.

In a previous report, the synthesis of epoxylsoindolinones were performed under drastic conditions, using high temperatures and long reaction times [6]. Our research group is interested in the design and development of green strategies based on I-MCR's (isocyanide-based multicomponent reactions) toward the synthesis of complex molecules containing several heterocyclic cores. Herein we describe the microwave assisted synthesis of epoxylsoindolinones **8a**–**c** from 2-furaldehyde **1**, cyclohexyl isocyanide **2a**, anilines **3**, and fumaric acid monoethyl esther **7** without solvent and a short time of reaction (scheme 1).



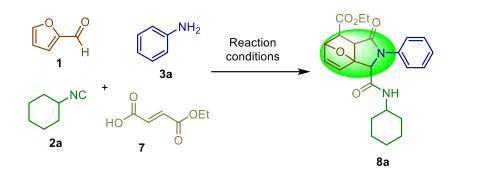
Scheme 1. Previous report and our work.

2. Results and Discussion

Initially, the U-4CR/IMDA sequence of a domino process for the synthesis of epoxyisoindolinones was performed without solvent at room temperature and conventional stirring using aniline (**3a**), 2-furaldehyde (**1**), ciclohexyl isocyanide (**2a**) and fumaric acid monoethyl ester (**7**), but only traces of desired epoxyisoindoline were obtained (Table 1, entry 1). In a second attempt, it was decided to replace conventional agitation with ultrasound irradiation (USI) for 2 h at room temperature; the yield was 17% (Table 1, entry 2). With these results, we decided to increase the temperature to 40 °C using USI again and it was possible to increase the yield to 35% (Table 1, entry 3). Since temperature is key in this one pot process in domino manner, we decided to change the method of assistance by microwave (MW) at 60 °C for 30 min obtaining the desired epoxyisoindolinone in 63% of yield (Table 1, entry 4).

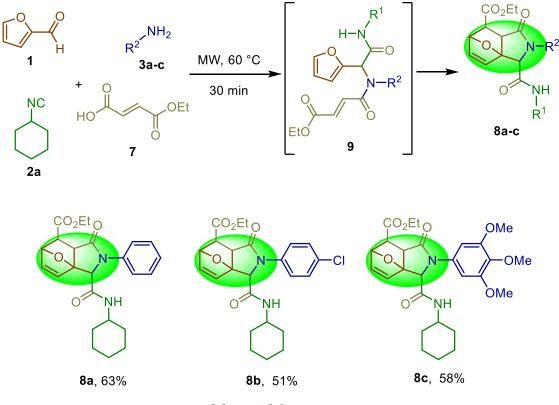
Using our optimized conditions, we synthesized the series of epoxyisoindolinones shown in Scheme 2. We explored the reaction scope with different anilines (**8a–c**), as 4-chloroaniline, 3,4,5-trimethoxy aniline and aniline derivatives (**a–c**). The products **8a–c** were obtained in moderate to good overall yields (51–63%).

Table 1. Reaction optimizing conditions.



Entry	Time (h)	Solvent	Temperature (°C)	Assistance	Yield (%)
1	2	FS	r.t.	Conventional stirring	Traces
2	2	FS	r.t.	USI a	17
3	2	FS	40	USI a	35
4	0.5	FS	60	MW ^b	63

FS = free solvent; ^a USI at 45 kHz; ^b100W; ^creactions performed with 1.0 equiv. aniline (**3a**), 1 equiv. of 2-furaldehyde (**1**), 1 equiv. of ciclohexyl isocyanide (**2a**) and 1 equiv. of fumaric acid monoethyl ester (**7**). ^c isolated yield after after flash column chromatography. r.t. = room temperature.



Scheme 2. Substrate scope.

3. Experimental Section

3.1. General Information, Instrumentation, and Chemicals

¹H and ¹³C NMR spectra were acquired on Bruker Avance III spectrometers (500 and 125 MHz respectively). The solvent used was deuterated chloroform (CDCl₃). Chemical shifts are reported in parts per million (δ /ppm). The internal reference for ¹H NMR spectra is trimethylsilane at 0.0 ppm. The internal reference for ¹³C NMR spectra is CDCl₃ at 77.0 ppm. Coupling constants are reported in Hertz (*J*/Hz). Multiplicities of the signals are reported using the standard abbreviations: singlet (s),

doublet (d), triplet (t), quartet (q), and multiplet (m). NMR spectra were analyzed using the MestreNova software version 12.0.0–20080. IR spectra were acquired on a Perkin Elmer 100 spectrometer using an Attenuated Total Reflectance (ATR) method with neat compounds. The absorbance peaks are reported in reciprocal centimeters (v_{max}/cm^{-1}). Microwave assisted reactions were performed in closed vessel mode using a monomodal CEM Discover unit. Reaction progress was monitored by Thin-Layer Chromatography (TLC) on precoated silica-gel 60 F₂₅₄ plates and the spots were visualized under UV light at 254 or 365 nm. Mixtures of hexane with ethyl acetate (EtOAc) were used to run TLC and for measuring retention factors (R_f). Flash column chromatography was performed using silica gel (230–400 mesh) and mixtures of hexane with EtOAc in different proportions (v/v) as the mobile phase. All reagents were purchased from Sigma-Aldrich and were used without further purification. Chemical names and drawings were obtained using the ChemBioDraw Ultra 13.0.2.3020 software package.

3.2. General Procedure

In a MW vial (10 mL) equipped with a magnetic stirring were sequentially added aniline (1.0 equiv.), 2-furaldehyde (1.0 equiv.), ciclohexyl isocyanide (1.0 equiv.), and fumaric acid monoethyl esther (1.0 equiv.) and the reaction mixture was MW heated (100W, 60 °C) for 30 min, then the crude was immediately purified by silica gel column chromatography using a mixture of hexanes with ethyl acetate (7/3 V/V) to afford the corresponding Epoxylsoindolinones **8a–c**.

3.3. Spectral Data

Ethyl 3-(cyclohexylcarbamoyl)-1-oxo-2-phenyl-1,2,3,6,7,7a-hexahydro-3a,6-epoxyisoindole-7carboxylate **8a** Brown solid; R_f = 0.33 (Hexanes-AcOEt = 7/3 V/V); ¹H NMR (500 MHz, CDCl₃, 25 °C, TMS): δ 7.50 (d, *J* = 8.0 Hz, 1H), 7.37 (t, *J* = 8.0 Hz, 1H), 7.21 (t, *J* = 7.4 Hz, 1H), 6.57 (d, *J* = 5.9 Hz, 0H), 6.37 (dd, *J* = 5.9, 1.6 Hz, 0H), 6.06 (d, *J* = 8.2 Hz, 0H), 5.29 (dd, *J* = 4.8, 1.6 Hz, 0H), 4.74 (s, 0H), 4.14 (q, *J* = 7.1 Hz, 1H), 3.92–3.79 (m, 0H), 3.56 (dd, *J* = 4.8, 3.5 Hz, 0H), 3.21 (d, *J* = 3.5 Hz, 0H), 1.91–1.79 (m, 1H), 1.73–1.53 (m, 1H), 1.40–1.30 (m, 1H), 1.27 (t, *J* = 7.1 Hz, 2H), 1.18–1.04 (m, 2H).

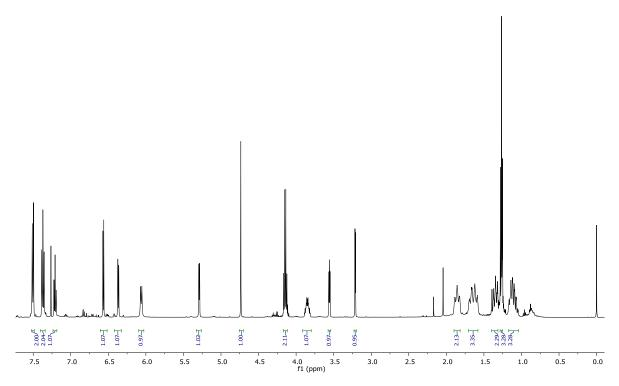


Figure 2. Caption.

4. Conclusions

We developed a green and efficient strategy methodology for the synthesis of epoxyisoindolinones derivatives through of the post-IMCR transformation baseddomino process with MW-assistance. under mild, solvent-, and catalyst free ecofriendly conditions.

Author Contributions: All authors contributed equally to this work. All authors have read and agreed to the published version of the manuscript.

Acknowledgments: F.T.H. thanks CONACYT for a scholarship (825326). R.G.-M. thanks CONACYT-México (CB-2016-285622) and DAIP Universidad de Guanajuato (CIIC 154/2019 and 111/2020) for financial support, the Laboratorio Nacional de Caracterización de Propiedades Fisicoquímícas y Estructura Molecular (CONACYT-México, Project: 123732) for the instrumentation time provided.

Conflicts of Interest: The authors declare no conflict of interest. The funders had no role in the design of the study; in the collection, analyses, or interpretation of data; in the writing of the manuscript; or in the decision to publish the results.

References

- 1. Wender, P.A. Toward the ideal synthesis and molecular function through synthesis-informed design. *Nat. Prod. Rep.* **2014**, *31*, 433–440, doi:10.1039/C4NP00013G.
- 2. Haji, M. Multicomponent reactions: A simple and efficient route to heterocyclic phosphonates. *Beilstein J. Org. Chem.* **2016**, *12*, 1269–1301, doi:10.3762/bjoc.12.121.
- 3. Neochoritis, C.G.; Zhao, T.; Dömling, A. Tetrazoles via Multicomponent Reactions. *Chem. Rev.* 2019, 119, 1970–2042, doi:10.1021/acs.chemrev.8b00564.
- Rentería-Gómez, A.; Islas-Jácome, A.; Cruz-Jiménez, A.E.; Manzano-Velázquez, J.C.; Rojas-Lima, S.; Jiménez-Halla, J.O.C.; Gámez-Montaño, R. Synthesis of 2-Tetrazolylmethyl-isoindolin-1-ones via a One-Pot Ugi-Azide/(N-Acylation/exo-Diels–Alder)/Dehydration Process. ACS Omega 2018, 1, 943–951, doi:10.1021/acsomega.6b00281.
- 5. Pharande, S.G.; Corrales-Escobosa, A.R.; Gámez-Montaño, R. Endogenous water-triggered and ultrasound accelerated synthesis of 1,5-disubstituted tetrazoles via a solvent and catalyst-free Ugi-azide reaction. *Green Chem.* **2017**, *19*, 1259–1262, doi:10.1039/C6GC03324E.
- Spare, L.K.; Falsetta, P.; Gilbert, J.; Harman, D.G.; Baker, M.A.; Li, F.; McCluskey, A.; Clegg, J.K.; Sakoff, J.A.; Aldrich-Wright, J.R.; et al. Cytotoxicity of a Series of Norcantharidin-Inspired Tetrahydroepoxyisoindole Carboxamides. *ChemMedChem* 2017, 12, 130–145, doi:10.1002/cmdc.201600573.
- Troelsen, N.S.; Shanina, E.; Gonzalez-Romero, D.; Danková, D.; Jensen, I.S.A.; Śniady, K.J.; Nami, F.; Zhang, H.; Rademacher, C.; Cuenda, A.; et al. The 3F Library: Fluorinated Fsp3-Rich Fragments for Expeditious 19F NMR Based Screening. *Angew. Chem. Int. Ed.* 2020, *59*, 2204–2210, doi:10.1002/anie.201913125.
- 8. Bai, Y.F.; Yuan, L.; Chen, Y.; Wang, L.J.; Wang, C.; Sun, T.M. Synthesis, Crystal and Calculated Structure, and Biological Activity of 2-((6-Bromo-2-methoxyquinolin-3-yl) (phenyl)methyl)-2,3,7,7a-tetrahydro-3a,6-epoxyisoindol-1(6H)-one. *J. Chem. Crystallogr.* **2012**, *42*, 318–322, doi:10.1007/s10870-011-0245-x.
- Kovaleva, K.S.; Zubkov, F.I.; Bormotov, N.I.; Novikov, R.A.; Dorovatovskii, P.V.; Khrustalev, V.N.; Gatilov, Y.V.; Zarubaev, V.V.; Yarovaya, O.I.; Shishkina, L.N.; et al. Synthesis of D-(+)-camphor-based Nacylhydrazones and their antiviral activity. *Med. Chem. Commun.* 2018, *9*, 2072–2082, doi:10.1039/C8MD00442K.
- Hizartzidis, L.; Gilbert, J.; Gordon, C.P.; Sakoff, J.A.; McCluskey, A. Synthesis and Cytotoxicity of Octahydroepoxyisoindole-7-carboxylic Acids and Norcantharidin–Amide Hybrids as Norcantharidin Analogues. *Chem. Med. Chem.* 2019, 14, 1152–1161, doi:10.1002/cmdc.201900180.

Publisher's Note: MDPI stays neutral with regard to jurisdictional claims in published maps and institutional affiliations.



© 2020 by the authors. Submitted for possible open access publication under the terms and conditions of the Creative Commons Attribution (CC BY) license (http://creativecommons.org/licenses/by/4.0/).