



# Proceedings Recycling-oriented design of the Al-Zn-Mg-Ca alloys<sup>+</sup>

Pavel Shurkin <sup>1,\*</sup>, Nikolay Belov <sup>1</sup>, Torgom Akopyan <sup>1</sup> and Zhanna Karpova<sup>1, 2</sup>

- <sup>1</sup> Department of Metal Forming, National University of Science and Technology MISiS, 119049, Moscow, Russia; pa.shurkin@gmail.com (P.S.); <u>nikolay-belov@yandex.ru</u> (N.B.); <u>nemiroffandtor@yandex.ru</u> (T.A.); <u>zkarpova2012@yandex.ru</u> (Z.K.)
- <sup>2</sup> Keldysh Research Center, 119049, Moscow, Russia
- \* Correspondence: pa.shurkin@gmail.com; Tel.: +79265851990
- + Presented at the 1st International Electronic Conference on Metallurgy and Metals, 22 February 7 March 2021; Available online: https://iec2m.sciforum.net/

**Abstract:** The approaches to the design of the recycling-tolerant Al-Zn-Mg alloys are formulated to be achieving via combined Ca, Fe, Si, appropriate solidification condition and heat treatment. Cal-PhaD calculation and experimental study were employed for analysis of the Al-8%Zn-3%Mg alloy doped with 1-2%Ca, 0.5%Fe and 0.5%Si. The Al-8%Zn-3%Mg-1%Ca-0.5%Fe-0.5%Si (AlZ-nMg1CaFeSi) alloy was preliminarily found to be promising since it shows high equilibrium solidus, as-cast structure included curved phases (Al), Al<sub>3</sub>Fe, Al<sub>2</sub>CaSi<sub>2</sub>, Al<sub>10</sub>CaFe<sub>2</sub> and (Al, Zn)<sub>4</sub>Ca favouring the further spheroidization response during a two-step annealing 450 °C, 3h + 520 °C, 3h. Besides, the alloy shows the excellent age-hardening response (195 HV, T6) which does not yield the values of the base alloy and outperforms the values of the other experimental counterparts. Regarding feasibilities, the 80% reduction hot rolling was successfully conducted as well as a brief comparison to commercial 6063 impurities-tolerant alloys. As we showed qualitatively similar structural patterns and Fe and Si alloying opportunities, the AlZnMg1CaFeSi alloy may serve as a sustainable basis for further developing of the high-strength aluminum alloys tailored for manufacturing from scrap materials.

Keywords: Al-Zn-Mg-Ca alloys, iron, silicon, recycling, phase composition, microstructure

## 1. Introduction

The role of recycling in metallurgical engineering has always been essential and prevalent, having a critical impact not only on the global economy and energy consumption but also on ecological environment and human life. This is due to opportunities for reducing primary metals manufacturing that is commonly accompanied by hazardous dross and greenhouse gases emissions [1]. When considering aluminum and its alloys, their recycling is recognized to be the mature engine of recycling economics that is constantly developing under new technological approaches toward shredding, sorting, and castshop manufacturing [2, 3]. However, though recycling has made an advance, the consumption of primary aluminum is kept at a high level (70% primary, 30% recycled) that is mostly promoted by demand of premium wrought alloys, intolerant to impurities [1, 4, 5]. Specifically, the strongest 7xxx (Al-Zn-Mg) alloys show a marked loss of ductility when Fe and Si impurities are present due to formation of harmful intermetallics ( $\beta$  type phases) Al<sub>3</sub>Fe, Al<sub>5</sub>FeSi and Al<sub>7</sub>Cu<sub>2</sub>Fe which appear as faceted platelets up to several millimetres [6-8]. We find it drastic but expedient to develop new aluminum alloys which may be tolerant of the foregoing impurities.

Current research on the development of secondary aluminum alloys often bypasses 7xxx family alloys and thus, most of the new compositions are not able to resemble in high strength. Some part of material scientists make the point on recycling of chips from the same family via powder metallurgy, also may include work on additions of reinforcement

**Citation:** Shurkin, P.; Belov, N.; Akopyan, T.; Karpova, Z. Recyclingoriented design of the Al-Zn-Mg-Ca alloys. **2021**, *3*, x. https://doi.org/10.3390/xxxxx

Published: 22 February 2021

**Publisher's Note:** MDPI stays neutral with regard to jurisdictional claims in published maps and institutional affiliations.



**Copyright:** © 2021 by the authors. Submitted for possible open access publication under the terms and conditions of the Creative Commons Attribution (CC BY) license (http://creativecommons.org/licenses/by/4.0/). particles [9] and severe plastic deformation [10], but there is no sense in terms of impurities and sustainability for industrial scaling. Meanwhile, the Fe and Si determine the performance of the alloy not only in mechanical properties but also in corrosion resistance and physical properties like density [8, 11-13].

The available machine learning equipment and thermodynamic databases are already used for designing lightweight steels, sustainable materials for additive manufacturing and high-entropy materials. The approach used for years is a phase diagrams calculation (CalPhaD) providing projections on how the alloy would solidify or melt. In this sense, it seems to be possible to design a universal high-strength aluminum alloy using low-concentrations multiple elements aluminum corners constructed using both available data on multicomponent diffusion capacity and intermetallics range and an experimental approach in micro- and near-atomic scale. In favour to this approach, there are many works were performed on calculating of Al-Zn-Mg-Ni-Fe system, promoting of the new alloys with a justified Ni/Fe ratio of 1.1 for providing formation of 5 vol.% of fine Al<sub>9</sub>FeNi phase [14-16]. However, the Nickel is not allowed in recycling-oriented plants as it is a very expensive material. Calcium seems to be far more preferential since it is the third most abundant metal in the earth's crust Recently, several works on Al-Ca-Fe-Si alloys showed that calcium may bind the impurities into finely shaped ternary phases Al10CaFe2 and Al2CaSi2 [17, 18]. In our recent research on Al-Zn-Mg-Ca-Fe [19] and Al-Zn-Mg-Ca-Si [20] alloys we showed that the foregoing phases may appear as a very fine constituent. However, joint Ca, Fe and Si alloying has not been considered yet.

Having said the foregoing statements, this study aims to describe the approaches do design the recycling-oriented Al-Zn-Mg-Ca alloys and present the preliminary results on the microstructure, hardening and feasibilities of the Al-Zn-Mg-Ca-Fe-Si alloys. The results may bring huge progress into a currently static field on the recyclability of the high-strength aluminum alloys.

#### 2. Materials and Methods

Six model compositions based on the Al-8%Zn-3%Mg matrix were chosen for investigation. For the sake of demonstration of the joint alloying effect, we studied the base matrix alloy, Ca-free alloy doped with Fe and Si and alloys doped with different Ca. Their chemical compositions, according to spectral analysis, are given in Table 1.

Alloy	Nominal and actual concentrations (in brackets), wt. %							
	Zn	Mg	Ca	Fe	Si	Al		
AlZnMg	8(8.1)	3 (2.8)	0	0	0	Balance		
AlZnMgFeSi	8 (7.9)	3 (2.9)	0	0.5(0.51)	0.5(0.49)	Balance		
AlZnMg1Ca	8 (7.7)	3 (2.6)	1(0.9)	0	0	Balance		
AlZnMg2Ca	8 (7.8)	3 (3.1)	2(1.8)	0	0	Balance		
AlZnMg1CaFeSi	8 (8.0)	3 (2.8)	1(0.9)	0.5(0.55)	0.5(0.51)	Balance		
AlZnMg2CaFeSi	8 (7.7)	3 (2.9)	2(1.9)	0.5(0.52)	0.5(0.50)	Balance		

Table 1. Chemical compositions of the model alloys as determined by spectral analysis.

The CALPHAD (CALculation PHAse Diagram) approach implemented into Thermo-Calc software (Version 3.1, TCAl4 Al-based alloy database, Thermo-Calc Software AB, 81 Stockholm, Sweden) [21] was employed for analysis of phase composition and solidification behaviour. Its performance was also used for substantiating of the alloying content and heat treatment route shown further in the Results section. The experimental alloys were prepared by melting route in an electric resistance furnace Nabertherm K 1/13 (Nabertherm GmbH, 71 Lilienthal, Germany) using a 500 g capacity graphite crucible. The melts were carried out in an air atmosphere without the addition of protective gas. High-purity (99.99%) and commercially pure (99.9%) aluminium were employed as starting materials for Fe- and Si-free alloys and other alloys respectively. Following to melting of aluminium bulk, master alloys Al15%Ca, Al10%Fe and Al10%Si were added with continuous manual stirring down to their dissolution. Then, pure Zn (99.99%) and Mg (99.99%) were added, followed by homogenization for 15 min at 730-750 °C, skimming and pouring into the steel mould 15x60x180 mm. The cooling rate was approximately 40 °C/s as it was estimated by single-thermocouple plugged to the AKTAKOM-2006 recording unit. The latter technique was also used for thermal analysis of the ~50 g samples slowly cooled in a furnace atmosphere.

Heat treatment of the samples included two-step annealing 450 °C, 3h + 520 °C, 3h and quenching in water (hereinafter referred to as T4) that will be approved in the Results section. Ageing was performed as isochronal low-temperature exposure at 175 for 3 h that is corresponded to T6 condition [19, 20]. The microstructure was examined in as-cast and T4 conditions by scanning electron microscopy (SEM, TESCAN VEGA3) with an electron microprobe analysis system (EMPA, Oxford Instruments) and Aztec software. The samples were prepared by polishing with diamond suspension and electrochemical etching (6 C<sub>2</sub>H<sub>5</sub>OH, 1 HClO<sub>4</sub>, 1 glycerin). To control the properties evolved, a Vickers' hardness test at a load of 10 g (0.1 N) and 15 s dwell was used.

#### 3. Results

#### 3.1 Principles of the alloy design

Before started experimental investigation the approaches to design novel alloys will be briefly clarified. In general, the main principles were taken from [8, 14, 16], which describe a highly consistent action toward increasing impurities by developing multiphase eutectic structures. In these works they propose searching for existing eutectic mixture included differentiated Fe-bearing phase AlsFe2Si, AlsFeNi and Al16Fe4Be3Si2 along with (Si) or Mg2Si available in particular alloys based on Al-Fe-Mg-Si, Al-Fe-Ni-Si and Al-Fe-Be-Mg-Si. Besides, there are some recent works on Al-Ca-Fe-Si alloys containing (Al)+Al<sub>4</sub>Ca+Al<sub>10</sub>CaFe<sub>2</sub>+Al<sub>2</sub>CaSi<sub>2</sub> eutectic mixture. Regarding essential formation of multiphase eutectic, it is stipulated by substantial differentiation of the structure due to increase in the net volume fraction of the eutectic phases, providing a similar effect as it is due to increase in cooling rate. Indeed, the latter must be also controlled as a part for tuning solidification behaviour that must provide appropriate structure compatible with further treatment. The next step after solidification is homogenization treatment for stress relief, dissolving of non-equilibrium phases and favourable shaping of the insoluble phases. The latter, for example, is widely used in 6xxx alloys for the  $\beta$ -Fe phase to  $\alpha$ -Fe phase transformation, but the efficiency is dependent on the initial phase morphology. Schematic structure evolution in two-phase and three-phase eutectic alloys is presented in Figure 1.

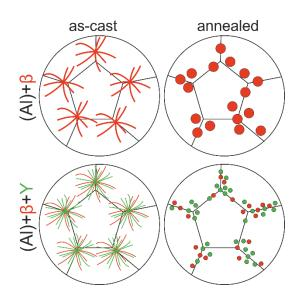


Figure 1. Schematic view of the two-phase and three-phase eutectics in as-cast and annealed conditions.

While the smooth surface of a needle- or plate-like Al<sub>3</sub>Fe and Al<sub>5</sub>FeSi phases is not stable against heating (even near solidus), the curved skeleton-like phases particularly A<sub>10</sub>CaFe<sub>2</sub> and Al<sub>2</sub>CaSi<sub>2</sub> may be fragmented or even spheroidized after exposure at 450-500 °C due to far higher surface energy. Ultimately, the ways we followed for neutralization of the harmful recycling-originated Fe and Si impurities are as the following: (1) appropriate alloying and solidification conditions for achieving multiphase eutectic with curved intermetallics inside and (2) substantial heating near solidus for achieving globular and uniformly distributed intermetallics favouring the ductility at metal forming.

#### 3.2 Substantiation of the alloying content and heat treatment route

When considering Al-Zn-Mg alloys, several works [14-16] used the foregoing principles for developing Fe-rich compositions via Ni alloying and providing Al<sub>9</sub>FeNi phase formation. While the results are successful, the alloying approach may not be described as sustainable for practical application as nickel is an expensive element. Calcium, abundant in the earth crust, also very versatile in aluminides formation, specifically Al<sub>10</sub>CaFe<sub>2</sub> and Al<sub>2</sub>CaSi<sub>2</sub>, favouring flexibility in recycling-tolerant Al-Zn-Mg-Ca alloy design. Based on the available information [17-20], seven phases containing Ca, Fe and Si ((Al,Zn)<sub>4</sub>Ca, Al<sub>10</sub>CaFe<sub>2</sub>, Al<sub>2</sub>CaSi<sub>2</sub>, Al<sub>3</sub>Fe, Al<sub>8</sub>Fe<sub>2</sub>Si, Al<sub>5</sub>FeSi and Mg<sub>2</sub>Si) may be in equilibrium with (Al) in the alloys of the considered system. The most probable distribution of the elements among these phases is given in Table 2. It can be seen that Ca, Fe and Si additives do not form precipitates. Therefore, the hardening effect of the multicomponent alloy depends on the concentrations of Zn and Mg in (Al) before ageing (after quenching).

Table 2. Distribution of elements among	phases in the Al-Zn-J	Mg-Ca-Fe-Si allovs.
0	1	0

Phases —	Element								
	Al	Zn	Mg	Ca	Fe	Si			
Phases forming during solidification									
(Al,Zn)4Ca	+	+	-	+	-	-			
Al <sub>10</sub> CaFe <sub>2</sub>	+	-	-	+	+	-			
Al <sub>2</sub> CaSi <sub>2</sub>	+	-	-	+	-	+			
Al <sub>3</sub> Fe	+	-	-	-	+	-			
α-Fe (Al <sub>8</sub> Fe <sub>2</sub> Si)	+	-	-	-	+	+			

β-Fe (Al₅FeSi)	+	-	-	-	+	+	
Mg <sub>2</sub> Si	-	-	+	-	-	+	
T (Al2Mg3Zn3)	+	+	+	-	-	-	
M (MgZn <sub>2</sub> )	-	+	+	-	-	-	
Precipitates							
T (Al2Mg3Zn3)	+	+	+	-	-	-	
M (MgZn <sub>2</sub> )	-	+	+	-	-	-	

Unfortunately, the currently available CALPHAD databases do not count the existence of the Al<sub>10</sub>CaFe<sub>2</sub> phase and the solubility of Zn in the (Al, Zn)<sub>4</sub>Ca phase. However, as our previous research on Al-Zn-Mg-Ca-Fe alloys [19] showed, the foregoing phases may appear as a result of non-equilibrium solidification induced by casting cooling rated, while slow-cooled samples included Al<sub>3</sub>Fe intermetallics. This case is quite similar to Al-Fe-Mg-Si alloys, which may exhibit Al<sub>8</sub>Fe<sub>2</sub>Si phase instead of Al<sub>5</sub>FeSi phase upon accelerated cooling rate [8]. Having said that, the calculation data must be strongly supported by experimental evaluation. Preliminary, we provide several principles supported by our previous research on Al-Zn-Mg and Ca-rich aluminum alloys and CALPHAD calculation:

(1) Zn and Mg must provide as far as more sufficient hardening after solid solution treatment and ageing. With regards to further practical application, their amount (8 wt.% and 3 wt.%) was chosen out of concentrations in the established ultra-high-strength 7085 alloy and our previous studies. For example, the latter showed that excessive Zn (>10 wt.%) may bring lowering of equilibrium solidus and further grain-boundaries melting after homogenizing annealing at 500 °C. Additionally, several works[22-24] revealed that an increase in Zn content over 9 wt.% is rather causing a decrease in ductility than an increase in strength. When considering Mg, the content chosen is a maximum for commercial alloys [25]. An increase in Mg is practically used for increasing hot tearing resistance, while the toughness, essential for wrought alloys, may be tuned by lowering Mg:Zn ratio. Besides, as it is shown in Figure2a both Zn and Mg remarkably narrow the area of (Al) solidification. However, Zn acts in a slightly stronger manner and may bring some risks regarding unacceptable primary solidification of intermetallics.

(2) Ca provides a formation of the eutectic-origin phases, which may also include Fe and Si (Al<sub>10</sub>CaFe<sub>2</sub>, Al<sub>2</sub>CaSi<sub>2</sub>). An increase in the Ca content may bring far more benefits in improving density, corrosion resistance and casting properties. However, to the best of our knowledge, the Ca content must be controlled down to 2 wt.% due to limitation in industrial emission spectrometry for chemical analysis. Besides, the higher Ca the lower Zn in (Al) due to incrementing (Al, Zn)<sub>4</sub>Ca phase, bringing the loss of strength. Further to the primary solidification, increase in Ca from 1 wt.% to 2 wt% shifts the equilibrium line Al<sub>3</sub>Fe/(Al) by 0.12 wt.%. Hence, further Ca alloying may bring Fe-bearing primary phase at a given Fe and Si content.

(3) Fe and Si content each of 0.5 wt.% was chosen for the sake of sustainability providing opportunities to use commercially pure primary aluminium (Fe+Si<0.5 wt.%), packing or electrical scrap of grades like 1100 and 8176 (Fe+Si<1 wt.%). Indeed, these elements aggravate the performance of the alloy mainly due to possible formation of adverse Al<sub>3</sub>Fe and Mg<sub>2</sub>Si phases. According to preliminary calculation, even if the formation of the Al<sub>8</sub>Fe<sub>2</sub>Si may be achieved by an increase in Si content, it also would lead to excessive Mg<sub>2</sub>Si phase and lowering of effective Mg in (Al). In this respect, based on our previous studies we advocate our speculation on beneficial Ca effect in favouring of the microstructure due to the formation of ternary phases.

According to the polythermal section displayed in Figure 2b, the multicomponent Al-Zn-Mg-Ca-Fe-Si alloys undergo complicated phase transformations during equilibrium solidification included mainly eutectic-based precipitations from the liquid and further solid-state transformations included the formation of T, M phases and Mg<sub>2</sub>Si phases.

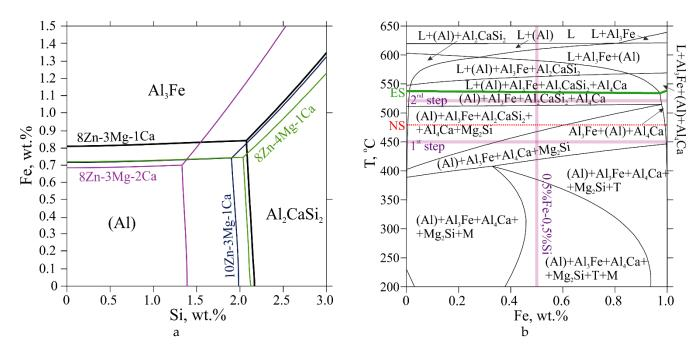


Figure 2. Figure 2. CALPHAD calculation results: a – liquidus projections of the Al-Zn-Mg-Ca-Fe-Si system at 8-10%Zn, 3-4%Mg, 1-2%Ca; b – polythermal section of the .Al-Zn-Mg-Ca-Fe-Si system at 8%Zn, 3%Mg, 1%Ca and 1%(Fe+Si).

By varying Fe:Si ratio it is possible to extend the cooling ranges for Al<sub>3</sub>Fe (or preferably Al10CaFe2) phase or Al2CaSi2 phase formation. Besides, this ratio influences on the Mg2Si solid-state transformation in the five-phase field (Al)+Al<sub>3</sub>Fe+ Al<sub>2</sub>CaSi<sub>2</sub>+Al<sub>4</sub>Ca+Mg2Si. However, the latter is not expected as it would require the decay of the Al<sub>2</sub>CaSi<sub>2</sub> phase, impossible due to low diffusion of Ca. Moreover, the formation of the Mg2Si in Al-Mg-Ca-Si alloys proceeds via peritectic reaction L+Al<sub>2</sub>CaSi<sub>2</sub>→(Al)+Al<sub>4</sub>Ca+Mg<sub>2</sub>Si [17], that might be suppressed in actual solidification conditions. As we chose equal concentrations 0.5%Fe and 0.5%Si, the cooling range equality (~40 °C) between Al<sub>3</sub>Fe (Al<sub>10</sub>CaFe<sub>2</sub>) and Al<sub>2</sub>CaSi<sub>2</sub> precipitations is expected. Indeed, it is preferable to obtain cast samples completely solidified at ~540 °C (equilibrium solidus, the green line in Figure 2b) according to the equilibrium path in (Al)+Al<sub>3</sub>Fe(Al<sub>10</sub>CaFe<sub>2</sub>)+Al<sub>2</sub>CaSi<sub>2</sub>+Al<sub>4</sub>Ca((Al,Zn)<sub>4</sub>Ca) phase field. In that sense, the alloy would perform excellent casting properties and may be compatible with hightemperature homogenization for shape tuning of the intermetallics. However, under nonequilibrium (actual) solidification conditions, the alloy remains liquid until the precipitation of T and M phases at ~480 °C (non-equilibrium solidus, the red dotted line in Figure 2b). It was calculated by Scheil-Gulliver simulation that confirmed that the solidification range increases from ~80 °C to ~140 °C due to formation of the non-equilibrium eutectic. This path is a key technological factor in 7xxx alloys determining their service temperatures and limited casting properties. It should be mentioned that the latter may be improved by the addition of eutectic-forming elements like Ca due to crack-healing factor and reduction in effective solidification range as it is shown in [26].

Summing up the calculation results, in terms of alloys design, we must choose the alloying content that provides a sufficiently high solidus temperature, which is achieved only in equilibrium conditions. This factor forces us to use a two-step annealing mode. According to the results of the thermal analysis, the actual temperatures are consistent with the calculated ones (Table 3). It follows the rules as the increase in alloying content leads to a decrease in liquidus and formations of the curvatures related to phase precipitations. It can be noticed, that AlZnMg2CaFeSi does not show the formation of the non-equilibrium eutectic, that is probably due to excessive Ca content and extended dissolving Zn in the (Al, Zn)4Ca phase, unfavourable to further solid solution and age-hardening. Nevertheless, the results allow us to profoundly substantiate the chosen heat treatment

route included two-step annealing 450 °C, 3h + 520 °C, 3h, also approved to be efficient in our previous studies. The first step aims to dissolve non-equilibrium Zn- and Mg-bearing non-equilibrium eutectic (mainly, T and M phase mixture) and falls into (Al)+Al<sub>3</sub>Fe(Al<sub>10</sub>CaFe<sub>2</sub>)+Mg<sub>2</sub>Si+Al<sub>4</sub>Ca((Al,Zn)<sub>4</sub>Ca) field in the polythermal section. The secthe Mg<sub>2</sub>Si, since ond step ensures absence of the it falls into (Al)+Al<sub>3</sub>Fe(Al<sub>10</sub>CaFe<sub>2</sub>)+Al<sub>2</sub>CaSi<sub>2</sub>+Al<sub>4</sub>Ca((Al,Zn)<sub>4</sub>Ca) phase field, and it might be effective in shape tuning of the insoluble intermetallics with Ca, Fe and Si up to their spheroidization.

Alloy	Phase transformation temperatures (calculation/experimental), °C1								
	$L^1$	Al <sub>3</sub> Fe <sup>2</sup>	Mg2Si	Al <sub>4</sub> Ca <sup>3</sup>	Al <sub>2</sub> CaSi <sub>2</sub>	Т	$NS^2$	ES <sup>2</sup>	
AlZnMg	632/628					483/474	482	559	
AlZnMgFeSi	627/623	615/613	564/561			480/471	474	560	
AlZnMg1Ca	626/623			566/589		482/470	478	545	
AlZnMg2Ca	619/617			578/594		482/468	477	540	
AlZnMg1CaFeSi	620/616	610/-	526/-	559/-	589/585	482/468	477	538	
AlZnMg2CaFeSi	613/610	605/-	526/-	574/-	591/598	481/-	478	535	

Table 3. Transformation temperatures in the model alloys as determined by calculation and direct thermal analysis.


<sup>1</sup>L - liquidus; NS - non-equilibrium solidus; ES - equilibrium solidus

<sup>2</sup>Al<sub>10</sub>CaFe<sub>2</sub> as it is expected in actual solidification conditions

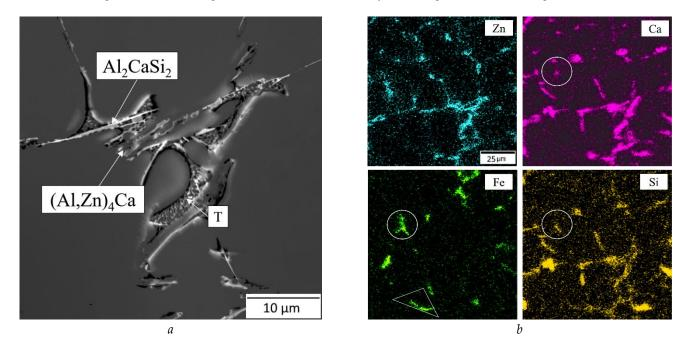
<sup>3</sup>(Al, Zn)<sub>4</sub>Ca as it is expected in actual solidification conditions

#### 3.3 Samples in as-cast and heat-treated conditions

As the AlZnMg, AlZnMg1Ca and AlZnMg2Ca were substantially considered in [] and showed an intrinsic as-cast microstructures consistent with (Al)+T and (Al)+T+(Al, Zn)<sub>4</sub>Ca phase compositions, these alloys will be considered as counterparts in hardness measurement to those containing Fe and Si. The microstructure of the as-cast AlZnMgFeSi alloy (Figure 3a) exhibits clearly defined T phase as bright veins intrinsic to 7xxx alloys, Mg<sub>2</sub>Si phase as dark faceted plates and  $\alpha$ -Fe phase as chinese-script constituents. Indeed, the presence of the latter is not consistent with the calculation probably due to nonequilibrium solidification conditions but indeed it is much more favourable than Al<sub>3</sub>Fe phase. However, the morphology of the  $\alpha$ -Fe phase in some places is quite needled and its prevalent size is more than 20 µm, that is believed to be incompatible with further annealing-induced fragmentation. Generally, if both Mg<sub>2</sub>Si and  $\alpha$ -Fe do not show spheroidization after heat treatment, they will certainly aggravate ductility as well as strength due to lowering the saturation of (Al). On the contrary, the addition of 1% and 2%Ca promotes a sufficient change in the microstructure that is displayed in figures 3b and 3c accorded to as-cast AlZnMg1CaFeSi and AlZnMg2CaFeSi alloys. It is striking that there is no Mg<sub>2</sub>Si appeared and thus most Si is likely bonded into the Ca-containing phase. As it is shown in [20], the Al<sub>2</sub>CaSi<sub>2</sub> may have coarse faceted morphology specifically in Al-Zn-Mg alloys containing 2%Ca. The presented results also show a significant coarsening of the structure in the AlZnMg2CaFeSi alloy compared to the AlZnMg1CaFeSi alloy. Hence, the latter may have the best response to annealing tuning, since it presents the curved intermetallics with the least linear size. It is prominent that the most coarse area presented as magnified in Figure 4a included no Fe but Ca, Zn and Si corresponded to (Al)+T+(Al, Zn)4Ca+Al2CaSi2 eutectic mixture. When considering the phase composition of the AlZnMg1CaFeSi alloy that is supported by elemental maps, Zn is distributed among (Al), T and (Al, Zn)<sub>4</sub>Ca as a dominating element along with Ca. The latter turned to be successful to bind all the silicon resulted in absence of the Mg2Si phase, while for iron its effect is ambiguous because there is clearly-defined Al<sub>3</sub>Fe phase (specified by a triangle in Figure 3b and Figure 4b) and also Ca-rich particles probably to be AluCaFe2 phase (specified by a circle in Figure 3b and Figure 4b). Summing up the analysis of the as-cast structures, the most promising alloy AlZnMg1CaFeSi is not perfect as aligned in the section on the design principles, but outperforms the Ca-free and 2%-Ca bearing counterparts in the size of intermetallics and their morphology.



**Figure 3.** The microstructure of the experimental alloys in as-cast condition: a – AlZnMgFeSi alloy; b - AlZnMg1CaFeSi alloy (1 – area for magnification, see in Figure 4a, 2 – area for EMPA analysis, see Figure 4 b); c - AlZnMg2CaFeSi.



**Figure 4.** Specific analysis of the as-cast AlZnMg1CaFeSi alloy microstructure: a – magnified section showing the Ca-containing eutectic mixture; b – EMPA elemental mapping on Zn, Ca, Fe, Si.

Two-step annealing and further quenching of experimental alloys resulted in a complete dissolution of the T phase in (Al). As a result, the base AlZn1Mg alloy becomes a single-phase one, and in other alloys, there is a certain amount of particles containing Ca, Fe and Si, since these elements are approximately insoluble in (Al). The effect of heat treatment on the morphology of these particles is different. When it comes to Fe and Si-free alloys, they exhibit a favourably spheroidized structure, that may be observed in [20]. The structure of the AlZnMgFeSi includes the Mg<sub>2</sub>Si phase of a globular morphology and the chinese-script  $\alpha$ -Fe phase has not sufficiently modified (Figure 5a). The microstructure

of the AlZnMg1CaFeSi alloy is more favourable since the particles are distributed more uniformly (Figure 5b). The total number of eutectic particles in this alloy decreases in comparison with the cast state (compare Figure 3b and Figure5b), primarily due to the dissolution of the T phase. At the same time, the (Al,Zn)<sub>4</sub>Ca phase retains in the structure, but acquire a globular morphology. The Fe- and Si-rich phases show faceted shape but their size is comparable to that of (Al,Zn)<sub>4</sub>Ca particles, that is most likely due to fragmentation upon exposure at 520 °C.




Figure 5. The microstructure of the experimental alloys in T4 condition: a - AlZnMgFeSi alloy; b - AlZnMg1CaFeSi alloy.

The analysis of hardening showed that the (Al, Zn)<sub>4</sub>Ca phase brings a decrease in effective Zn content in (Al) and weakening of ageing response in AlZnMg1Ca, AlZnMg2Ca and AlZnMg2CaFeSi alloys (170-180 HV in T6) in comparison to the base AlZnMg alloy (~200 HV in T6). A quite similar result was demonstrated on AlZnMgFeSi (185 HV in T6) due to formation of insoluble Mg2Si phase along with lowering of the effective Mg solubility. On the contrary, joint alloying with 1%Ca, Fe, and Si provides appropriate strengthening (195 HV in T6) probably due to decrease in the amount of (Al, Zn)<sub>4</sub>Ca and binding of Ca with Fe and Si-bearing phases.

#### 3.4. Deformation and recycling feasibility

As known, the main aggravating effect of Fe and Si in 7xxx alloys is a marked reduction in ductility. For ensuring appropriate plasticity upon rolling, we conducted hot rolling in a solute condition provided by temperature 400 °C. It is shown in Figure 6, that the base alloy and both alloys AlZnMgFeSi and AlZnMg1CaFeSi showed quite a similar performance under hot rolling reduction of ~80%. It may be speculated, that the base alloy was rolled in a high ductility solute condition, the AlZnMgFeSi alloy is successful due to effective breaking of the Chinese-script particles and the AlZnMg1CaFeSi does not yield due to very fine microstructure provided uniform load distribution along with the bulk. In contrary, the AlZnMg2CaFeSi alloy has cracked at a reduction of 60% that is most probably due to its coarse structure.





Figure 6. Experimental sheet products.

When it comes to recycling feasibility, it is mostly dependent on the shape of Fe- and Si-bearing intermetallics obtained in the homogenized ingot and final wrought product. The structure of the ingot must favour the efficient rolling or extrusion with a high reduction ratio and surface quality in the product. Ultimately, the comparison between AlZnMgFeSi and AlZnMg1CaFeSi reveals the efficiency of joint Ca, Fe and Si alloying in obtaining fine microstructure before metal forming comparable to homogenized 6xxx billets manufactured by DC casting. Actually, the latter may bring higher cooling rates and uniformity in the structure due to controlled solidification conditions. As for 6xxx alloys, they are recognized as the main pillar among recyclable aluminum alloys. We analyzed one of the most representative 6063 alloy (Al-0.45Mg-0.43Si-0.37Fe-0.1Cu-0.07Mn-0.02Ti) as supplied by JSC Aluminium Alloys Plant (Podolsk, Russia) and formulated from secondary stock, like wheels, taint tabor scrap and drinking cans. Besides, conductor 1xxx alloys were used for dilution and achieving the nominal grade. Firstly, the alloy's composition is very suitable to be the basis for the AlZnMg1CaFeSi model alloy. Despite that 6063 type grades have a very low strength performance (UTS~200 MPa), they are highly widespread in the fields, like construction and automotive ones, their stream is huge and so appealing to be recycled into high-strength aluminium alloys. When comparing the as-cast structures of the AlZnMg1CaFeSi alloy (Figure 3b) and 6063 alloy (Figure 7a), we can notice that the latter contains far fewer intermetallics but they are mostly needle-shaped related to  $\beta$ -Fe. However, after homogenizing annealing at 560 °C for 9 h, there is an immense change due to the spheroidization happened (Figure 7b). The structure qualitatively resembles the pattern presented in Figure 5b on the AlZnMg1CaFeSi alloy in T4 condition and is most intrinsic to currently recycling-tolerant wrought aluminum alloys. Summing up, it may be preliminary concluded that the new Al-Zn-Mg-Ca-Fe-Si alloys show a promise to be efficiently formulated from Fe- and Si-rich aluminum scrap included 6xxx series, conductors and other low-alloyed Al-Fe-Si grades.



**Figure 7.** The microstructure of the 6063 alloy as supplied by JSC Aluminium Alloys Plant (Podolsk, Russia): a – ascast condition; b – annealed condition.

## 4. Conclusions

In this study, we described the approach to design the recycling-tolerant Al-Zn-Mg-Ca aluminum alloys, carried out an experimental study on the Al-Zn-Mg-Ca-Fe-Si alloys and chose the most promising one that was briefly compared with commercial counterparts. The main conclusions are as following:

- The recycling-tolerant Al-Zn-Mg-Ca aluminum alloys may be formulated via appropriate alloying and solidification conditions provided as-cast structure included multiphase eutectic with differentiated insoluble intermetallics which must contain impurities of recycling origin, primarily, Fe and Si. Accordingly, the solidification path and solidus temperature must provide the opportunity for high-temperature heat-treating aimed to tune the shape of the eutectic phase favouring the performance.
- 2. The phase composition and solidification path of the Al-Zn-Mg-Ca-Fe-Si alloys showed the presence of multiphase eutectic (Al)+Al<sub>3</sub>Fe+Al<sub>2</sub>CaSi<sub>2</sub>+Al<sub>4</sub>Ca under equilibrium solidus of 540 °C. However, the first annealing step at 450 °C is required for the dissolving of the non-equilibrium eutectic solidified at ~480 °C.
- 3. In comparison to AlZnMgFeSi and AlZnMg2CaFeSi, the AlZnMg1CaFeSi exhibited sufficiently fine as-cast structure included differentiated constituents of equilibrium origin Al<sub>3</sub>Fe, Al<sub>10</sub>CaFe<sub>2</sub>, Al<sub>2</sub>CaSi<sub>2</sub> and (Al.Zn)<sub>4</sub>Ca. After two-step annealing and quenching they were mostly spheroidized along with non-equilibrium T phase was dissolved in (Al).
- 4. A synergetic Ca, Fe, Si effect on the hardening was described. While the Al-Zn-Mg-Ca alloys lose their performance due to Zn dissolution in (Al, Zn)<sub>4</sub>Ca phase the joint Ca, Fe, Si alloying promotes the formation of additional Ca-bearing phases and an increase in effective solute Zn in (Al). The AlZnMg1CaFeSi in T6 condition possess a similar hardness value as the base AlZnMg alloy (195 HV vs 200 HV).
- 5. The composition related to the AlZnMg1CaFeSi alloy may serve as a sufficient basis for the design of the new high-strength recycling-tolerant wrought aluminium alloys since it shows good microstructure similar to that of 6xxx alloys, excellent hardening response, appropriate processability at metal forming, and may be formulated from Fe- and Si-rich aluminum scrap.

**Author Contributions:** Conceptualization, P.S.; methodology, N.B. and T.A.; software, Z.K.; validation, N.B.; formal analysis, P.S.; investigation, P.S. and Z.K.; resources, N.B.; data curation, T.A.; writing—original draft preparation, P.S.; writing—review and editing, N.B.; visualization, P.S.; supervision, N.B.; project administration, T.A.; funding acquisition, T.A. All authors have read and agreed to the published version of the manuscript.

Funding: This research was funded by the Russian Science Foundation, Project № 20-79-10373.

Institutional Review Board Statement: Not applicable.

Informed Consent Statement: Not applicable.

**Conflicts of Interest:** The authors declare no conflict of interest. The funders had no role in the design of the study; in the collection, analyses, or interpretation of data; in the writing of the manuscript, or in the decision to publish the results.

## References

- Raabe, D.; Tasan, C.C.; Olivetti E.A. Strategies for improving the sustainability of structural metals. Nature 2019, 575, 64-74 https://doi.org/10.1038/s41586-019-1702-5
- 2. Trowell, K.A.; Goroshin, S.; Frost, D.L.; Bergthorson, J.M. Aluminum and its role as a recyclable, sustainable carrier of renewable energy. Applied Energy 2020, 275, 115112 https://doi.org/10.1016/j.apenergy.2020.115112
- Haraldsson, J.; Johansson, M.T. Review of measures for improved energy efficiency in production-related processes in the aluminium industry – From electrolysis to recycling. Renewable and Sustainable Energy Reviews 2018, 93, 525-548 https://doi.org/10.1016/j.rser.2018.05.043
- Wallace, G. Production of secondary aluminium. In Fundamentals of Aluminium Metallurgy Production, Processing and Applications, 1st ed.; Lumley, R.; Woodhead Publishing Ltd.: Cambridge, UK, 2011, pp. 70-82 https://doi.org/10.1533/9780857090256.1.70
- Das, S.K.; Green, J.A.S.; Kaufman, J.G.The development of recycle-friendly automotive aluminum alloys. JOM 2007, 59, 47-51 https://doi.org/10.1007/s11837-007-0140-2
- 6. Cinkilic, E.; Ridgeway, C.D.; Yan, X.; Luo, A.A. A formation map of iron-containing intermetallic phases in recycled cast aluminium alloys. Metall. Mater. Trans. A 2019, 50A, 5945-5956 https://doi.org/10.1007/s11661-019-05469-6
- Park, J.O.; Paik, C.H.; Huang, Y.H.; Alkire, R.C. Influence of Fe-Rich intermetallic inclusions on pit initiation on aluminum alloys in aerated NaCl. Journal of The Electrochemical Society 1999, 146, 517-523 https://doi.org/10.1149/1.1391637
- Belov, N.A.; Aksenov, A.A.; Eskin, D.G. Iron in aluminum alloys: impurity and alloying element. Taylor & Francis: London, UK, 2002, 360 p.
- 9. Enginsoy, H.M.; Bayraktar, E.; Katundi, D.; Gatamorta, F.; Miskioglu, I. Comprehensive analysis and manufacture of recycled aluminium-based hybrid metal matrix composites through the combined method; sintering and sintering + forging. Composites Part B: Engineering 2020, 194, 108040
- Hyodo, A.; Bolfarini, C.; Ishikawa, T.T. Chemistry and tensile properties of a recycled AA7050 via spray forming and ECAP/E. Materials Research 2012, 15, 5, 739-748 https://doi.org/10.1590/S1516-14392012005000097.
- She, H.; Chu, W.; Shu, D.; Wang, J.; Sun, B. Effects of silicon content on microstructure and stress corrosion cracking resistance of 7050 aluminum alloy. Transactions of Nonferrous Metals Society of China 2014, 24, 7, 2307-2313 https://doi.org/10.1016/S1003-6326(14)63349-5
- Kazeem, A.; Badarulzaman, N.A.; Ali, W.F.F.W. Relating fractographic analysis to yield strength of novel X7475 (Al–Zn–Mg– Cu) alloys produced by recycling aluminium beverage cans. Materials Letters 2020, 262, 127067 https://doi.org/10.1016/j.matlet.2019.127067
- Kazeem, A.; Badarulzaman, N.A.; Ali, W.F.F.W. Optimization of wear and hardness of Al–Zn–Mg–Cu alloy fabricated from recycled beverage can using response surface methodology. SN Appl. Sci. 2020, 2, 1210 https://doi.org/10.1007/s42452-020-2836-7
- Belov. N.A. Sparingly alloyed high-strength aluminum alloys: Principles of optimization of phase composition. Metal Science and Heat Treatment 2012, 53, 9 – 10, 420-427 https://doi.org/10.1007/s11041-012-9409-3
- Akopyan, T.K.; Belov, N.A. Calculation-experimental study of the phase composition of Al-Zn-Mg-(Cu)-Ni-Fe aluminum alloys. Russian Metallurgy (Metally) 2013, 7, 545–552 https://doi.org/10.1134/S0036029513070021

- 16. Akopyan, T.K.; Belov, N.A. Approaches to the design of the new high-strength casting aluminum alloys of 7xxx series with high iron content. Non-ferrous Metals 2016, 1, 20-27 https://doi.org/10.17580/nfm.2016.01.04
- 17. Belov, N.A.; Naumova, E.A.; Akopyan, T.K.; Doroshenko, V.V. Phase diagram of the Al-Ca-Fe-Si system and its application for the design of aluminum matrix composites. JOM 2018, 70, 2710–2715. https://doi.org/10.1007/s11837-018-2948-3
- Belov, N.; Akopyan, T.; Korotkova, N.; Murashkin, M.; Timofeev, V.; Fortuna, A. Structure and Properties of Ca and Zr Containing Heat ResistantWire Aluminum Alloy Manufactured by Electromagnetic Casting. Metals 2021, 11, 236. https://doi.org/10.3390/met11020236
- 19. Shurkin, P.K.; Dolbachev, A.P.; Naumova, E.A.; Doroshenko, V.V. Effect of iron on the structure, hardening and physical properties of the alloys of the Al Zn Mg Ca system. Tsvetnye Metally 2018, 5, 69-77 https://doi.org/10.17580/tsm.2018.05.10
- 20. Shurkin, P.K.; Belov, N.A.; Musin, A.F.; Samoshina M.E. Effect of calcium and silicon on the character of solidification and strengthening of the Al-8% Zn-3% Mg Alloy. Phys. Metals Metallogr. 2020, 121, 135-142. https://doi.org/10.1134/S0031918X20020155
- Thermo-Calc Software Computational Materials Engineering. Available online: http://www.thermocalc.com (accessed on 1 February 2021).
- 22. Shu, W.X.; Hou, L.G.; Zhang, C.; Zhang, F.; Liu, J.C.; Liu, J.T.; Zhuang, L.Z.; Zhang, J.S. Tailored Mg and Cu contents affecting the microstructures and mechanical properties of high-strength Al-Zn-Mg-Cu alloys. Mater. Sci. Eng. A 2016, 657, 269-283. https://doi.org/10.1016/j.msea.2016.01.039
- Chen, Z.; Mo, Y.; Nie Z. Effect of Zn content on the microstructure and properties of super-high-strength Al-Zn-Mg-Cu alloys. Metall. Mater. Trans. 2013, 44A, 3910-3920. https://doi.org/10.1007/s11661-013-1731-x
- 24. Shin, J.; Kim, T.; Kim, D.E.; Kim, D.; Kim, K. Castability and mechanical properties of new 7xxx aluminum alloys for automotive chassis/body applications. JALCOM 2017, 698, 577-590 http://dx.doi.org/10.1016/j.jallcom.2016.12.269
- 25. The Aluminium Association, International Alloy Designations and Chemical Composition Limits for Wrought Aluminium and Wrought Aluminium Alloys. The Aluminium Association. Available online: https://www.aluminum.org/sites/de-fault/files/Teal%20Sheets.pdf (accessed on 1 February 2021).
- 26. Shurkin, P.K.; Belov, N.A.; Musin, A.F.; Aksenov, A.A. Novel high-strength casting Al–Zn–Mg–Ca–Fe aluminum alloy without heat treatment. Russ. J. Non-ferrous Metals 2020, 61, 179–187. https://doi.org/10.3103/S1067821220020121