



# Surface-mounted smart PZT sensors for monitoring damage using EMI-based multi-sensing technique

Aditya Parpe and Jothi Saravanan Thiyagarajan

School of Infrastructure,

Indian Institute of Technology Bhubaneswar, India

Mail: ap35@iitbbs.ac.in

## Introduction

- Need of structural health monitoring to avoid the sudden failure & overcome maintenance problems.
- Lead Zirconate Titanate (PZT) act as actuator as well as sensor.
- "Electro-Mechanical Impedance Technique": Non-destructive technique.
- In this research, the proposal of the multi-sensing technique on the surface-mounted PZT sensors is offered.
- The effective methodologies to monitor the damage in the concrete structures, using multiple surface-mounted PZT sensors, are presented.
- This study considers the important aspects of SHM, damage detection and localization.





- 1. Methodology for damage detection-
  - ✓ The sensors are harmonically excited in the high-frequency range.
  - ✓ Obtaining conductance signatures at different states and comparing them.
  - Evaluating statistical metrics (namely root mean square deviation and correlation coefficient) for better understanding of trend of signatures.





- 2. Methodology for damage localization-
  - The group of sensors are assumed to be in parallel connection.
  - MISO mode is preferred to obtain multiplexed signatures of particular combination.
  - ✓ Three combinations: SSU2-3, SSU1-3 and SSU1-2-3.
  - Evaluating dynamic metrics (namely moving RMSD and moving CC) for localization.
  - The magnitude of moving RMSD and moving CC.



### Numerical investigation

Smart sensing units (SSUs)

- Steel plate + adhesive layer + PZT patch = SSU
- PZT patch: PIC 151
- SSUs are harmonically excited [0-450 kHz]
- Distinct resonant frequencies of SSUs.

SSU	1	2	3
Thickness (mm)	0.75	1.5	3
Resonant frequency (kHz)	335	350	355



### Numerical investigation

Concrete beam with multiple surface-mounted SSUs: Damage monitoring

SSU 1 SSU 1 B - 100 mm H - 100 mm L - 1000 mm

- Damage: crack of length 20 mm.
- External loading: load impactor
  ✓ 10 kN

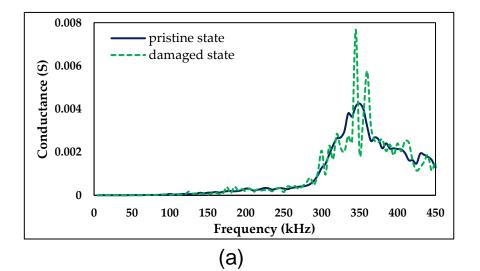
✓ 30 kN

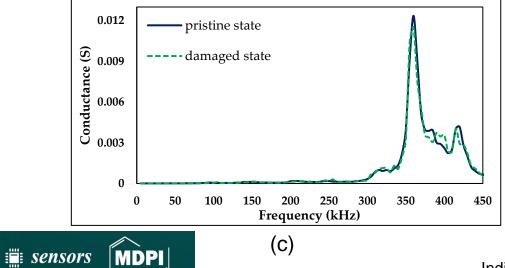
SSU No.	1	2	3
Distance from impactor (mm)	310	110	250
Distance from crack location (mm)	70	120	480

Conductance signatures are obtained from each SSUs at different states.

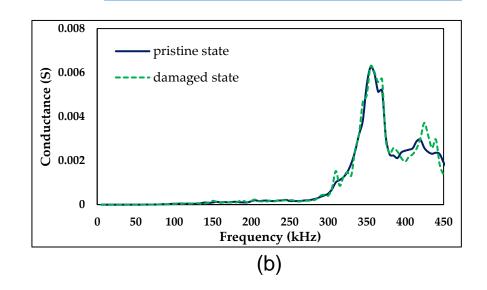








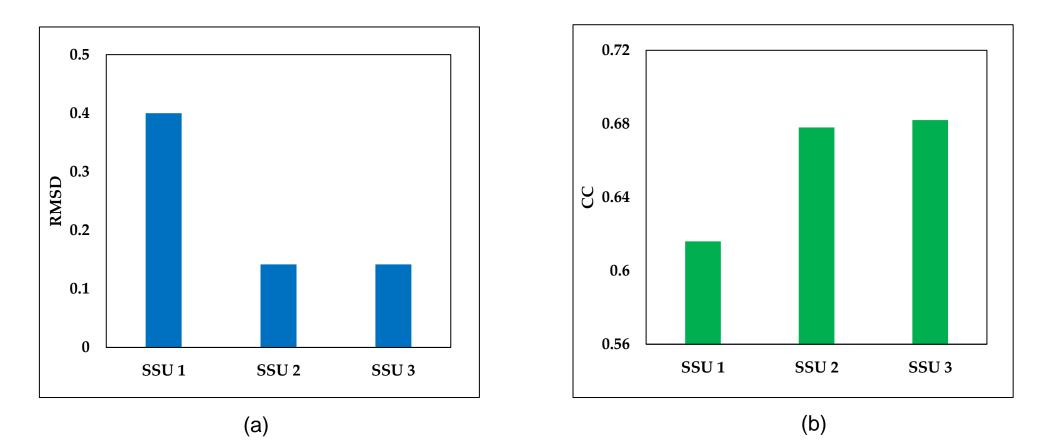
#### Damage detection study



Conductance signatures obtained from (a) SSU-1; (b) SSU-2; (c) SSU-3 for the damaged concrete beam.



Damage detection study

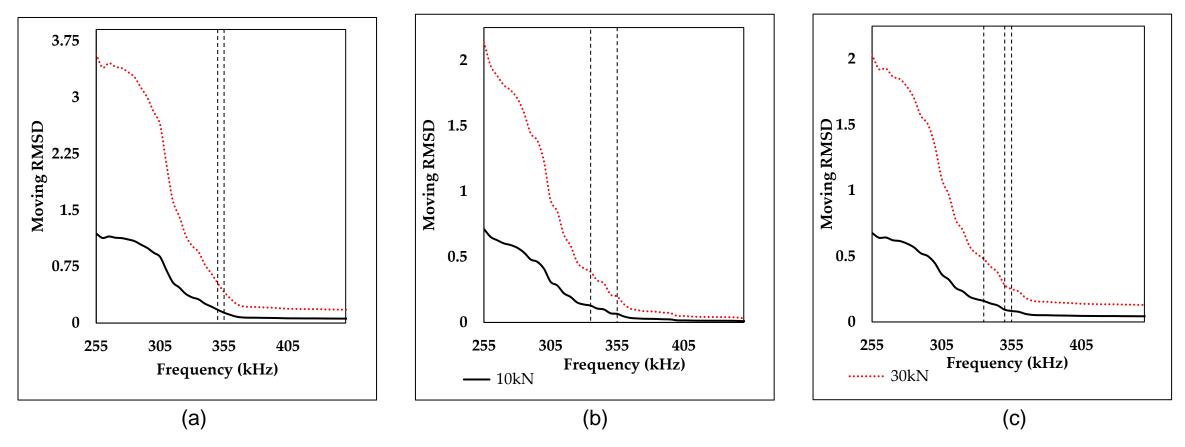


Various statistical metrics (a) RMSD; (b) CC evaluated for each SSU.





Damage localization study

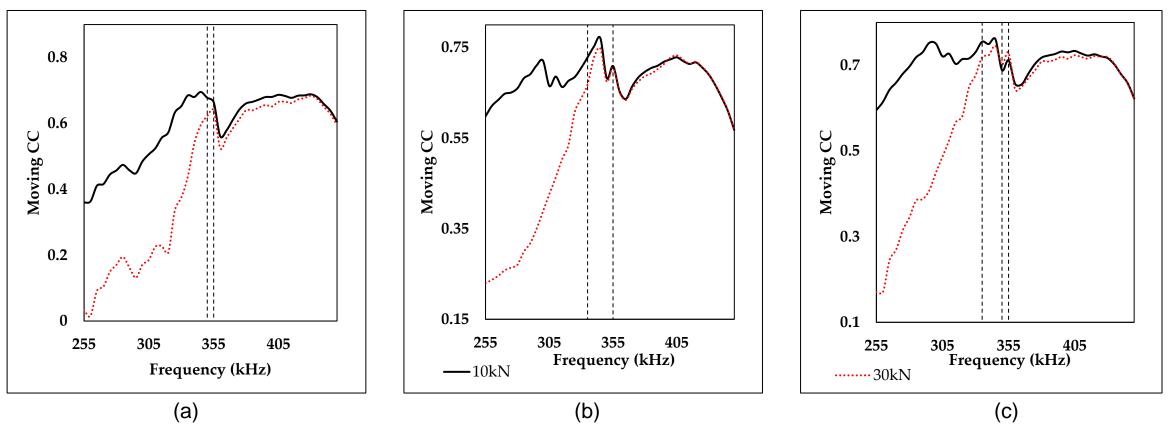


Moving RMSD plots for the combination (a) SSU 2-3; (b) SSU 1-3; (c) SSU 1-2-3 under different loading.





#### Damage localization study



Moving CC plots for the combination (a) SSU 2-3; (b) SSU 1-3; (c) SSU 1-2-3 under different loading.




### **Experimental validation**

- Plain concrete beam: (100 x 200 x 2000) mm<sup>3</sup>
- Three similar type of PZT sensors
- Damage: crack induced at different location
  ✓ Case I: 10 mm long crack
  - ✓ Case II: 28 mm long crack

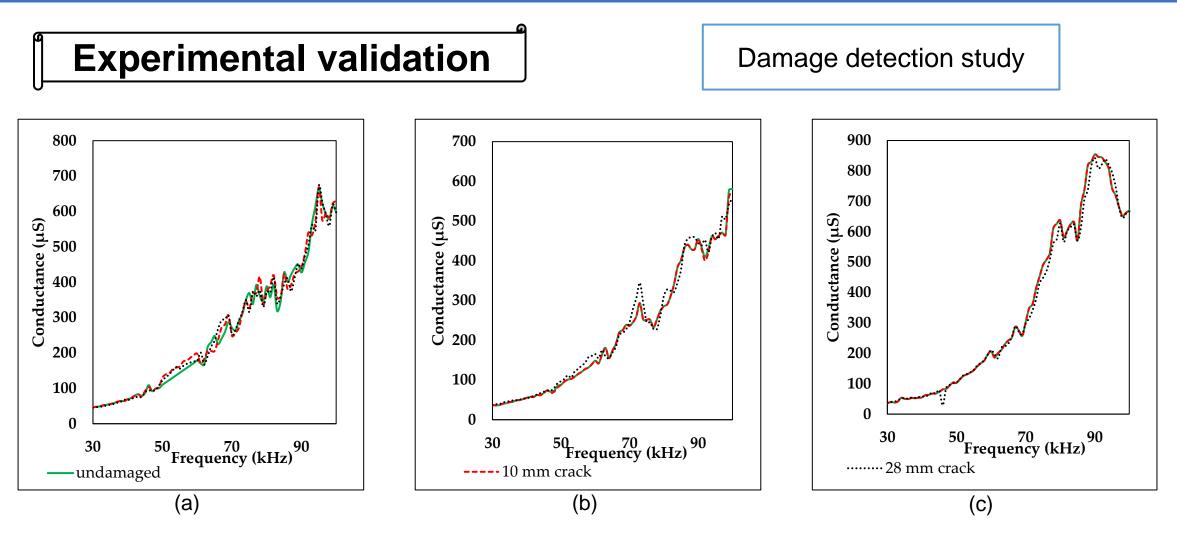
PZT No.	1	2	3
Distance from first crack (mm)	75	580	1390
Distance from second crack (mm)	723	68	742

Concrete beam with multiple surface-mounted SSUs: Damage monitoring



Wang, D. et al. 2013



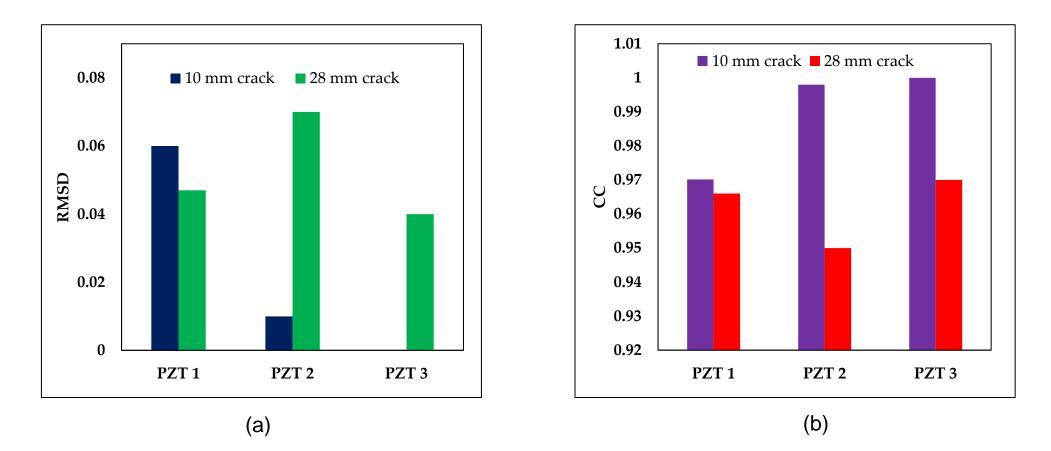


Conductance variations measured for (a) PZT-1; (b) PZT-2; (c) PZT-3 bonded to concrete beam.



## **Experimental validation**

Damage detection study



Statistical metrics (a) RMSD; (b) CC evaluated for various PZT sensors.



- The trend of experimental results shows a good correlation with the numerical results.
- Surface-mounted SSUs are working well in the concrete structures.
- The proposal of the multi-sensing technique on the surface-mounted PZT sensors is recommended for effective SHM.
- The studies based upon damage detection and localization have been performed.



### Thank you for the kind attention.

Any questions? ap35@iitbbs.ac.in

