

Proceedings

Sons al Balcó, a Citizen Science Approach to Map the Soundscape of Catalonia

Xavier Baño², Pau Bergadà¹, Daniel Bonet-Solà¹, Alba Egea¹, Maria Foraster³, Marc Freixes¹, Gerardo Jose Ginovart-Panisello¹, Roger Mallol¹, Xavier Martín⁴, Anna Martínez⁴, Carme Martínez-Suquía¹, Ferran Orga¹, Xavier Sevillano¹, Rosa Ma Alsina-Pagès ¹,*

- ¹ Grup de Recerca en Tecnologies Mèdia (GTM), La Salle-URL, C/Quatre Camins, 30, 08022 Barcelona (Spain);
- ² Research and Transference Office, La Salle-URL, C/Sant Joan Baptista de La Salle, 42, 08022 Barcelona (Spain);
- ³ ISGlobal, Parc de Recerca Biomèdica de Barcelona (PRBB). Doctor Aiguader, 88, 08003 Barcelona (Spain);
- ⁴ IAR La Salle-URL, C/Quatre Camins, 30, 08022 Barcelona (Spain)
- * Correspondence: rosamaria.alsina@salle.url.edu Tel.: +34-93-2902425
- + Presented at the 8th Electronic Conference on Sensors and Applications, 1–15 November 2021; Available online: https://ecsa-8.sciforum.net/.
- 1 Abstract: Sons al Balcó (Catalan for "Sounds of the balcony") was a project born to study the effect
- ² that the COVID-19 pandemic lockdown caused on the perception of noise in Catalonia. One of
- the aims of the project was to combine the research activities acoustic and image processing,
- urbanistic analysis and health and annoyance evaluation with the dynamic collaboration with
- citizens and other stakeholders to create social and environmental impact, to raise awareness and
- design tools to improve citizenship development and empowerment. This first year of Sons al
- 7 Balcó has shown that citizens are willing to participate in initiatives that work with their everyday
 8 life, because one year after the lockdown, a new soundscape map of Catalonia has been built with
- their collaboration and their perceptual impact from their balconies or windows. This has allowed
- the inclusion of other issues that enhance the final goal of describing and finding relationships
- between the annoyance caused by noise, and other factors as the environment (urban, suburban,
- ¹² rural) and the landscape, including the soundscape and noise levels in this evaluation. Objective
- measurements of L_{Aeg} have been conducted during the lockdown and in the months afterwards
- to describe the average noise and its possible link with outdoor activities. During this second
- collecting campaign, Sons al Balcó managed to gather more than 220 contributions. In this work,
- we detail the definitions of the metrics that include urbanistic and health-related environmental
 - elements (water, trees, etc.), together with the socio-economic and demographic data that corre-
- spond to the answers of the questionnaires, and finally, the information extracted from the audiosand the videos sent by the citizens. Preliminary results show encouraging dependencies between
- and the videos sent by the citizens. Preliminary results show encouraging dependencies between
 perception gathered with the questionnaires and the objective data collected, still in process of
- analysis and a clear bias to a worse soundscape in 2021 in comparison to the 2020 campagian

analysis, and a clear bias to a worse soundscape in 2021 in comparison to the 2020 camapaign.

22 Keywords: smart city; citizen science; lockdown; annoyance; perception; soundscape map

23 1. Introduction

17

29

30

31

Nowadays we are aware that every year, environmental noise causes more than
48,000 new cases of heart disease and more than 12,000 deaths in Europe, according to
the World Health Organization (WHO) report [1]. Chronic high annoyance is generated
to more than 22 million people, and chronic sleep disturbance is suffered by more than
6.5 million [2].

When the COVID-19 pandemic started in Wuhan (China), the WHO declared a public emergency on Jan 3^{*rd*} 2020 [3], and the authorities in most European countries reacted implementing closures of facilities, travel restrictions and in general, home

Citation: Sons al Balcó. *Eng. Proc.* 2021, *1*, 0. https://doi.org/

Received: Accepted: Published:

Publisher's Note: MDPI stays neutral with regard to jurisdictional claims in published maps and institutional affiliations.

Copyright: © 2021 by the authors. Submitted to *Eng. Proc.* for possible open access publication under the terms and conditions of the Creative Commons Attribution (CC BY) license (https://creativecommons.org/licenses/by/ 4.0/). lockdown for everybody but essential services [4]. During the lockdown, a citizen
science project named *Sons al Balcó* was opened thanks to the cooperation of ISGlobal

and La Salle - URL [5], in order to collect and represent the soundscape of the lockdown

³⁵ in Catalonia. Furthermore, several scientific studies were conducted to analyse the

³⁶ changes of the soundscape of the cities at that moment, which was very modified [6] due

to the change of the outdoor activities. Noise from traffic [7], railway noise, port noise

³⁸ [8], airport noise [9] and leisure noise [10] were mainly decreased in most of the studied

³⁹ urban environments [11,12], and even in quiet residential areas [13]. Nevertheless, nearly
⁴⁰ all activities seem to come back to normal after the severe lockdown, and most of the

cities around Europe are coming back to their original noise levels in the street [14].

Sons al Balcó aims to initially study the effect of the lockdown due to the pandemic
 caused to the perception of the street noise in Catalonia by means of a Citizen Science
 proposal, as other projects developed in Europe [15,16] and in USA [17]. One year after
 the severe lockdown, Sons al Balcó has opened the collecting campaign again during the
 same period, in order to map the soundscape of Catalonia one year after.

This paper is structured as follows. Section 2 describes briefly the methodology followed to collect the participatory samples from volunteers, and the details about the questions and the new fields of study in terms of architecture. Section 3 describes the preliminary results of the questionnaires and finally, Section 5 reflects the conclusions of this preliminary evaluation of the opinions of the volunteers.

52 2. Methods

One year after the COVID-19 lockdown, we performed a second socio-acoustic digital participatory survey implemented in LimeSurvey [18]. The goal was to conduct several questionnaires to people living in Catalonia about the changes in the soundscape one year after the COVID-19 lockdown, and their perception about them. Both La Salle and ISGlobal institutional profiles supported the initiative, and social media and press were the main channels to reach the citizens and encourage them to be contributors.

59 2.1. The questionnaires

The survey, as the one conducted in [5], included socio-demographic questions, as well as the quality of the residential soundscape and several questions about the perception of the noise experienced from home. The survey required the contributors to upload a 30-sec video recorded with the mobile phone, with the permission to publish it in the framework of a soundscape map of Catalonia. The questionnaire also inquired the contributors asking which sound sources could be related to their experience, including: car traffic, trains, aeroplanes, industry, construction, commercial activities, leisure, neighbours, pets, birds, water-related sounds and vegetation.

2.2. Health-related issues

The knowledge of the sound sources identified provides information about the environment of the subject that is taking the survey, allowing to extract some metrics as the presence of nature near the subject's home, transportation ways (road, air or rail ways) and the activities that surround the place, related to leisure or commerce. The other personal information collected in the survey, as gender, age and studies, help to stratify the results obtained.

Furthermore, in the 2021 campaign of *Sons al Balcó*, also time spent, location and
use of the place - living room, kitchen, bedroom, etc.- where the video was recorded
were asked to contributors. This will allow a further study about the influence of the use
and the exposure to the results obtained.

79 2.2.1. Image Processing Methods

In relation to image processing, some aspects will be analyzed to identify how architecture and landscape conditions may affect sound perception. Instance segmentation ⁸² from video keyframes will allow to obtain valuable information regarding different

aspects. This includes location and building context with a focus on the urban patterns

⁸⁴ (downtown, sprawl, peripheries, rural), the orientation (street, courtyard) and the views

⁸⁵ (buildings, vegetation, mountains, sea). Moreover, information could also be retrieved

⁸⁶ from the way video has been recorded, which can give us an idea of the subjective feeling

⁸⁷ over this space (horizontal/vertical movement, frontal view, sky view, ground view,

aleatory). When the recording of the video makes it possible, data regarding the physical
 characteristics of the balcony or window, considering its size (window, balcony, terrace,

⁹⁰ patio, garden), the pavement (tiles, timber, grass, stone, gravel) and the handrails (glass,

⁹¹ brick, mortar, timber, steel, stone) will also be recovered. Also, information regarding

⁹² the uses related to the balcony or window, by means of the objects identified (vegetation,

clothes, table, hammocks, machinery, swimming-pool, storage, empty space) could also

94 be addressed.

95 2.2.2. Acoustic Event Detection Methods

The work around acoustic event detection will be focused in identifying the sound sources that are already listed in the questionnaire: road traffic, train, plane, industry, works, commercial activities, leisure activities, neighbours, pets, birds, water and vegetation. The goal is to identify whether the sound sources answered by the contributors are present in the videos recorded, and if they are, which is the saliency relationship between the sound sources and the background noise. The Signal-to-Noise ratio of all the labelled sound sources will be evaluated to evaluate its relationship with annoyance.

2.2.3. Data Merging with L_{Aeq}

New parts of the questionnaires, as the location in the house where the video was recorded, and the time spent in that room will also be part of the analysis conducted to all the data gathered in the 2021 campaign. Finally, the L_{Aeq} values from cities where noise is usually monitored will complete the entire picture, from which *Sons al Balcó* will conclude the changes in the soundscape of Catalonia one year after the lockdown.

109 2.3. General Data Processing Workflow

The workflow for the data in the entire project is the following:

- The citizen decides to participate in *Sons al Balcó*, and opens the questionnaire entering the socioeconomic data, and the location.
- The citizen uploads a 30-sec video to the platform.

• The citizen answers the other questions in the questionnaire, mainly about the location in the house of the place where the video was recorded, and about the several sound sources that could be found in the video, as well as rating their annoyance.

• All the data is stored in the cloud, and the image processing algorithms start working in the detection of the location of the video, the orientation and the views, in order to extract information about the video.

- At the same time, the acoustic event detection algorithms also work on the audio of the videos, with the final goal of detecting the sound sources listed in the questionnaire (e.g. road traffic, train, plane, industry...).
- The automatically detected data (image and acoustic signal processing) will be compared to the answers in the questionnaires, in order to obtain coincidences for all the contributors.
- Finally, all the data from all the contributors will also be analysed in therms of their socio-economic and demographic information.

129 3. Results and Discussion

In total, 237 volunteers from nearly all around Catalonia completed the question naire and uploaded their video. As a result, we depicted the first soundscape of Catalonia

¹³² one year after the COVID-19 lockdown.

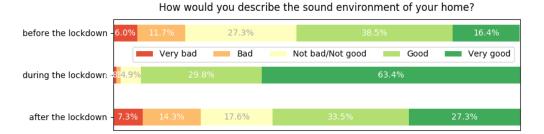


Figure 1. Overall assessment of the sound environment before, during and after the lockdown.

In this first evaluation of results, we compare the results of the questionnaires in 133 2021 campaign with the results in the COVID-19 campaign, during the lockdown. As we can observe in Figure 1, the 27.3% of the respondents found their sound environment 135 "Very good" one year after the lockdown, remarkably similar to the 16.4% that answered 136 that their soundscape before the lockdown was "Very good", and a really small number 137 in comparison to the 63.4% of contributors that answered the same during the lockdown. 138 The difference in the "Good" category is not as clear as it is in the "Very good", but before 139 and after the lockdown the values are also similar. The neutral or negative categories 140 ("Not good, not bad", "Bad" and "Very bad") results are also so close between the before 141 the lockdown and after the lockdown, giving only to during the lockdown really low 142 values. 143

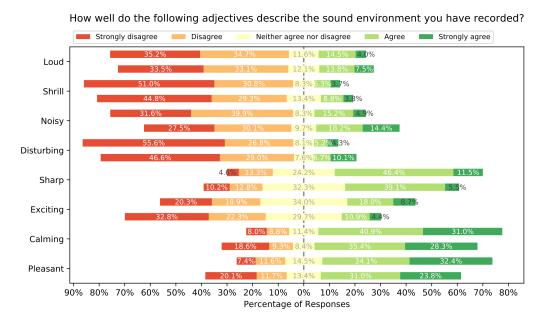
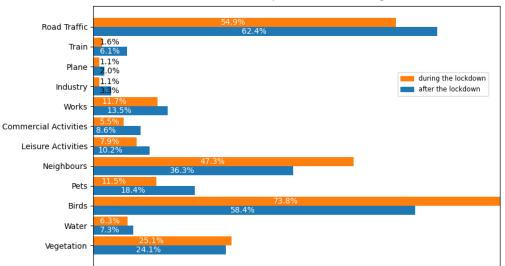


Figure 2. Descriptive assessment of the sounds present in the recordings during and after the lockdown: adjectives.

We have also compared the perception of the adjectives by the contributors in the previous campaign and in 2021 *Sons al Balcó* project campaign. The upper part of the results corresponds to the 2020 campaign and the lower part corresponds to the 2021 campaign. Focusing in Figure 2, we can observe that all the adjectives that we may perceive as positives (e.g. "Exciting", "Calming", "Pleasant") present lower values of agreement in 2021 in comparison with 2020. On the other side, other adjectives probably



Sound sources present in the recordings.

Figure 3. Descriptive assessment of the sounds present in the recordings during and after the lockdown: Types of sound sources.

closer to negative sensations (e.g. "Loud", "Shrill", "Noisy", "Disturbing"), present higher
values of agreement in 2021 rather than in 2020. This presents very clear results in the
case of "Noisy", which results have been shifted to the right in Figure 2.

Finally, in Figure 3, we can observe that after the lockdown, noise sources such as "Road Traffic", "Train", "Works" or "Industry" have dramatically increased, as well as "Birds", "Neighbours" or "Vegetation" have decreased substantially. The most common noise source during the lockdown in 2020 were "Birds", and the most common noise source one year after in 2021 is "Road Traffic".

4. Discussion

After this preliminary analysis, which led us to these results, the information coming from the questionnaires will also be contrasted with the objective data gathered in the videos, by means of automatic instance segmentation of objects by the image processing team, and by means of the acoustic event detection by means of the audio processing team. The application of both algorithms is not an easy issue, because the locations and the type of recording of the videos is very variate, and supervision is required if the team pretends to present reliable results.

The questionnaires results will be contrasted to the image and acoustic signal processing algorithm results in order to find coincidences or differences with the answers given to the questionnaires. Each video and location will also be analysed in terms of the performance of the L_{Aeq} value of the closer acoustic sensor deployed in the city (if there is any, because most of the cities do not have static sensors deployed).

Finally, all the data gathered - objective and subjective- will be analysed considering the socio-economic and demographic conditions described in the proper questionnaire. This last stage will allow us to obtain coincident behaviours of citizens living in similar locations - despite maybe not the same city - and with comparable socio-economic situation.

5. Conclusions and Future Work

The preliminary results presented show a clear evolution in the soundscape perception by citizens. Despite the activity is not fully back yet, especially in urban environments, the perception of the citizens is that the soundscape is clearly worse than during the lockdown and very similar to the stages previous to the lockdown. The positive adjectives are mainly reduced and the negative adjectives asked are increased. Also

- the noise sources have varied slightly, changing "Birds" as the most common sound for"Road Traffic".
- Author Contributions: 1. Maria Foraster, support in the questionnaires definition and analysis,
 together with Roger Mallol. 2. Ferran Orga, Marc Freixes, Alba Egea, Gerardo Jose Ginovart, Rosa
- ¹⁸⁶ M Alsina-Pagès, acoustic event detection and audio analysis. 3. Pau Bergadà, Daniel Bonet-Solà
- and Carme Martínez-Suquía, analysis of the L_{Aeq} in the cities where available. 4. Xavier Baño and
- Rosa Ma Alsina-Pagès, approach to the citizens, questionnaires design, design of the campaign
- and support and leading of the communication campaign of the project. 5. Xavier Sevillano,
- Alba Egea, computer vision algorithms to analysis the videos. 6. Marc Freixes, platform for the
- questionnaires support. 7. Xavier Martín and Anna Martinez, urbanistic and environmental
 definition of elements that impact people and potentially noise.
- **Conflicts of Interest:** The authors declare no conflict of interest.
- Funding: The authors would like to thank all the contributors to this Citizen Science collecting
- campaign. The research that has concluded in these results has been carried out thanks to funds
- ¹⁹⁶ from the Secretariat of Research and Universities of the Generalitat de Catalunya and the Ramon
- Llull University, thanks to the project *Sons al Balcó*, code 2021-URL-Proj-053.

References

- 1. WHO/Europe | Noise Data and statistics. www.euro.who.int/en/health-topics/environment-and-health/noise/data-and-statistics. Accessed: 2020/09/06.
- Blanes, N.; Fons, J.; Houthuijs, D.; Swart, W.; de la Maza, M.; Ramos, M.; Castell, N.; van Kempen, E. Noise in Europe 2017: Updated Assessment. *European Topic Centre on Air Pollution and Climate Change Mitigation (ETC/ACM): Bilthoven, The Netherlands* 2017.
- 3. Jee, Y. WHO International Health Regulations Emergency Committee for the COVID-19 outbreak. *Epidemiology and health* **2020**, 42.
- 4. Aletta, F.; Osborn, D. The COVID-19 global challenge and its implications for the environment–what we are learning. *UCL Open Environment* **2020**.
- Alsina-Pagès, R.M.; Orga, F.; Mallol, R.; Freixes, M.; Baño, X.; Foraster, M. Sons al balcó: Soundscape Map of the Confinement in Catalonia. Engineering Proceedings. Multidisciplinary Digital Publishing Institute, 2020, Vol. 2, p. 77.
- 6. Aletta, F.; Oberman, T.; Mitchell, A.; Tong, H.; Kang, J. Assessing the changing urban sound environment during the COVID-19 lockdown period using short-term acoustic measurements. *Noise Mapping* **2020**, *7*, 123–134.
- Alsina-Pagès, R.M.; Alías, F.; Bellucci, P.; Cartolano, P.P.; Coppa, I.; Peruzzi, L.; Bisceglie, A.; Zambon, G. Noise at the time of COVID 19: The impact in some areas in Rome and Milan, Italy. *Noise Mapping* 2020, 7, 248–264.
- 8. Čurovič, L.; Jeram, S.; Murovec, J.; Novaković, T.; Rupnik, K.; Prezelj, J. Impact of COVID-19 on environmental noise emitted from the port. *Science of The Total Environment* **2020**, p. 144147.
- Vogiatzis, K.; Zafiropoulou, V.; Gerolymatou, G.; Dimitriou, D.; Halkias, B.; Papadimitriou, A.; Konstantinidis, A. The noise climate at the time of SARS-CoV-2 VIRUS/COVID-19 disease in Athens–Greece: The case of Athens International Airport and the Athens Ring Road (Attiki Odos). *Noise Mapping* 2020, 7, 154–170.
- 10. De Lauro, E.; Falanga, M.; Lalli, L.T. The soundscape of the Trevi fountain in Covid-19 silence. Noise Mapping 2020, 7, 212–222.
- 11. Asensio, C.; Pavón, I.; de Arcas, G. Changes in noise levels in the city of Madrid during COVID-19 lockdown in 2020. *The Journal of the Acoustical Society of America* 2020, *148*, 1748–1755.
- 12. Alsina-Pagès, R.M.; Bergadà, P.; Martínez-Suquía, C. Changes in the soundscape of Girona during the COVID lockdown. *The Journal of the Acoustical Society of America* **2021**, *149*, 3416–3423.
- 13. Sakagami, K. A note on the acoustic environment in a usually quiet residential area after the 'state of emergency'declaration due to COVID-19 pandemic in Japan was lifted: supplementary survey results in post-emergency situations. *Noise Mapping* **2020**, *7*, 192–198.
- 14. Noise returns to Europe after COVID quiet interlude. https://www.politico.eu/article/noise-returns-to-europe-after-covid-quiet-interlude/amp/?__twitter_impression=true. Accessed: 2020/12/28.
- 15. COVID-19: The Quiet Project—Call for Measurements. www.ioa.org.uk/news/covid-19-quiet-project-%E2%80%93-call-measurements. Accessed: 2019-09-20.
- 16. Scienzia sul Balcone. comunicazione.cnr.it/evento/254/scienzasulbalcone-misuriamo-il-rumore-intorno-a-noi. Accessed: 2019-10-19.
- 17. The Coronavirus Quieted City Noise. Listen to What's Left. www.nytimes.com/interactive/2020/05/22/upshot/coronavirusquiet-city-noise.html?smid=li-share. Accessed: 2020/09/06.
- 18. LimeSurvey online survey tool. https://www.limesurvey.org/en/. accessed on 2020-10-12.