Development and Evaluation of a Novel Sandwich-Type Device for the Determination of Fluoride in Aqueous Samples

Juan Rodríguez^{*1}; Nicolás Veiga²; Delfina Quiñone²; Julia Torres²; Moisés Knochen¹

¹Grupo de Instrumentación y Automatización en Química Analítica, Química Analítica, Departamento Estrella Campos, Facultad de Química, Universidad de la República, Uruguay

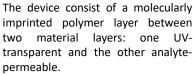
²Química Inorgánica, Departamento Estrella Campos, Facultad de Química, Universidad de la República (Udelar), Uruguay

*jcrodriguez@fq.edu.uy

Introduction

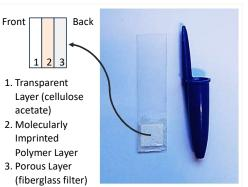
Fluoride's importance spans various domains, being essential for human health while posing toxicity risks at excessive levels. Additionally, elevated environmental fluoride concentrations can harm ecosystems, impacting water and soil quality and ecological equilibrium.

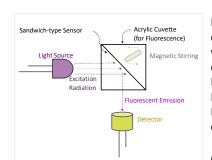
In this context, its important to have sensor-based techniques which enable rapid and in-situ measurements. Our team has developed a simple sensor device for fluoride based on a molecularly imprinted polymer (pending publication) that uses a fluoride specific (1-allyl-3-(pyren-1-yl)urea) binding core.



To assemble the sensor, the suspended MIP was filtered to retain suitable particles. The retained MIP was then meticulously cut and epoxy-bonded to the transparent layer.

Sandwich-type Sensor



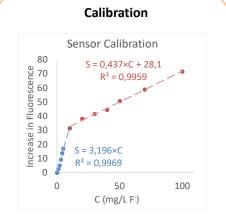


Methodology

For measurements, the sandwich sensor was positioned diagonally within a fluorescence cell and then filled either with ISO Grade 1 water (blanks) or solutions containing different concentrations of Sodium Fluoride.

Fluorescence signals were acquired utilizing a Shimadzu RF5301 fluorescence spectrometer with an integrated Luma 40 magnetic stirred Peltier-based temperature-controlled cuvette holder.

pH = 7.0; $T = 20^{\circ}C$; $\lambda(excitation) = 355 nm$



Two linear ranges with different sensitivities are present:

a) From 1 to 10 mg/L F^-

b) From 10 to 100 mg/L $\rm F^{-}$

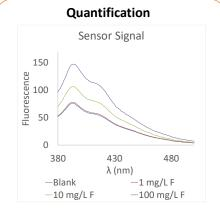
	Validation			
	Figure of merit	Value	Unit	
	Limit of detection (LOD)	0.38	mg/L F ⁻	
	Limit of quantification (LOQ)	1.29	mg/L F	
	Linear range	1-10 ^a	mg/L F⁻	
		10-100 ^b		
	Sensitivity	3.196ª	L/mg F ⁻	
		0.437 ^b		
	Repeatability	2.21	%	
	Trueness (range)	92.7 - 106.4	%	
	^q : First linear range ^b : Second linear range			

a: First linear range. b: Second linear range

LOD and LOQ: 3s and 10s criteria, first linear range slope, (n = 10)

Repeatability: RSD(%) of 30 mg/L fluoride-spiked potable water samples (n = 6)

Trueness: Recovery from 30 mg/L fluoride-spiked samples (n = 6) compared with selective fluoride electrode results.



Fluorescence increase (at 398nm) relative to the blank was used as the analytical signal

$$S = F_{sample} - F_{blank}$$

Conclusions

The sandwich-type sensor developed by our team shows promising performance characteristics for future fluoride determinations in diverse sample matrices (e.g. industrial, environmental or food samples). It showcases appropriate levels of repeatability, accuracy, detectability and linearity characteristics.

The sandwich-type design proved to be versatile as a containment method for the polymer with sensory capabilities, contributing robustness and reusability to the design.

Prospects for Further Research

The team is currently working on a measurement system designed to be easily deployable for field measurements. For that purpose, we are evaluating the performance of UV LEDs as radiation sources, portable fiber optic spectrometers and multispectral sensors as detectors, alongside various custom 3D-printed components.

Acknowledgments

This work was made possible by the financial assistance received from: Comisión Sectorial de Investigación Científica (CSIC) and Programa de Desarrollo de las Ciencias Básicas (PEDECIBA)

