



Proceeding Paper

DFT and Multinuclear NMR Spectroscopy in the Study of Five-Membered Saturated Metallocarbocycles of Main III Group Metals [†]

Tatyana V. Tyumkina * and Denis N. Islamov

Institute of Petrochemistry and Catalysis of Russian Academy of Sciences, Prospekt Oktyabrya, 141, 450075 Ufa, Russia; islamov19@gmail.com

- * Correspondence: ttvnmr@gmail.com
- † Presented at the 27th International Electronic Conference on Synthetic Organic Chemistry (ECSOC-27), 15–30 November 2023; Available online: https://ecsoc-27.sciforum.net/.

Abstract: Five-membered saturated metallacarbocycles represent a large family of organometallic compounds, which are frequently postulated as reactive intermediates in catalysis or as precursors for the synthesis of a wide range of functionally substituted compounds, therefore, their NMR spectral data are incomplete and not systematized. Metallacarbocycles for Main III Group metals, which are spectroscopically characterized, are described in this article. Among these, of particular interest are 1-ethyl-3-substituted alumolanes, 3-spiro-substituted polycyclic alumolanes and non-bornen annelated alumolanes, which are supposed to be formed in alkene cycloalumination with AlEt₃ catalyzed by Cp₂ZrCl₂. Conformational analysis upon inversion of a five-membered ring for mono and polycyclic alumolanes is presented.

Keywords: alumolanes; conformation; metallacycle; selfassociation; Main III Group metals; multinuclear NMR spectroscopy; DFT

1. Introduction

Five-membered saturated metallacarbocycles for Main III Group metals, such as, alumolanes, gallolanes and indolanes (tallolanes are not described in the literature) are frequently postulated as precursors for the synthesis of functionally substituted compounds. In laboratory practice, as a rule, metallacycles are not isolated in pure form due to their high sensitivity to moisture and atmospheric oxygen; therefore, their identification is carried out by the products of subsequent oxidation and deuterolysis. For example, the identification of 1-chloro-3-alkyl-indacyclopentanes [1], which were synthesized in the reaction of α-olefins with indium chloride and magnesium metal using i-Bu₂AlH catalyzed by Cp2ZrCl2, was carried out exclusively on the basis of hydrolysis and deuterolysis products. Gallacyclopentanes, which are described by NMR spectroscopy, are not numerous and are presented in the review by three compounds 1-3 (Scheme 1). Gallacyclopentanes 1 and 2 are obtained by reacting gallium dichloride Et2N(CH2)3GaCl2 with Li(CH₂)₄Li or BrMg(CH₂)₄MgBr at -78 °C in diethyl ether [2]. Compound 1 is a white solid at room temperature (T_{melt} = 88 °C, T_{bp} = 125 °C), while gallacyclopentane 2, structurally similar to it, is a viscous liquid (T_{bp} = 53 °C) under standard conditions. Metallacycle 3 is white crystals at room temperature (Tmelt = 288-291 °C), which made it possible to identify it using X-ray diffraction analysis [3]. It was shown that the five-membered rings in the dimeric structure of compound 3 are in the C2-symmetric "twist" conformation. The signals of cyclic methylene groups located in the α -position to the metal in metallacyclopentanes 1 and 2 in the ¹H and ¹³C NMR spectra appear in the ranges of 0.3-0.9 ppm and 13.07–13.98 ppm, respectively. The signals of cyclic β -methylene groups of

Citation: Tyumkina, T.V.; Islamov, D.N. DFT and Multinuclear NMR Spectroscopy in the Study of Five-Membered Saturated Metallocarbocycles of Main III Group Metals. Chem. Proc. 2023, 14, x. https://doi.org/10.3390/xxxxx

Academic Editor(s):

Published: 15 November 2023



Copyright: © 2023 by the authors. Submitted for possible open access publication under the terms and conditions of the Creative Commons Attribution (CC BY) license (https://creativecommons.org/license s/by/4.0/).

gallacyclopentanes in the ¹H and ¹³C NMR spectra were recorded in the regions of 1.55–2.65 and 30.28–34.48 ppm, respectively.

Scheme 1. Structure of gallacyclopentanes.

Among the five-membered cyclic organic compounds containing an aluminum atom in their structure, 1-ethyl-3-substituted alumolanes are known, which are formed in the cycloalumination of α -olefins with AlEt3 catalyzed by Cp2ZrCl2 [4]. This method through alumolanes enabled the synthesis of a broad range of organic and heteroatom-containing compounds, including those difficult to synthesize before [5, 6]. To date, the latest data indicate the possibility of using the reaction in the one-pot synthesis of phospholanes [7, 8] and borolanes [9]. Since alumolanes are viscous homogeneous liquids, multinuclear 1 H, 13 C and 27 Al NMR spectroscopy is the only reliable tool for the structural studies. Unlike acyclic alkylalanes AlR3 (R = Me, Et, Pr, i-Bu), which have been structurally studied in detail [10–13], ring organoaluminum compounds (OACs) have received much less attention [14–16]. Recently, we carried out a systematic structural high-resolution multinuclear NMR study of alumolanes in polar solvents [17] and in non-polar media, where self-association processes take place similarly to acyclic alkylalanes.

2. Results and Discussion

A systematic analysis of a number of 1-ethyl-3-R-substituted alumolanes (R = n-Bu, n-Hex, n-Oct, i-Bu, Ph, Bn, SiMe₃, SiEt₃, cyclohex-2-en-1-yl) in polar (Et₂O, THF, pyridine) and nonpolar (toluene, cyclohexane) solvents by multinuclear 1 H, 13 C, and 27 Al NMR spectroscopy was carried out using two-dimensional (COSY, HSQC, HMBC) techniques (Scheme 2). We have assigned all the observed NMR signals of atoms of cyclic AOCs (for example, Figure 1). As follows from Figure 1, the signals of carbon atoms located in the α -position to the metal atom are significantly broadened and appear in the high-field region of the spectrum: δ C-2 = 13.6 ppm and δ C-5 = 5.7 ppm. The two pairs of methylene protons corresponding to them are diastereotopic and appear in the two-dimensional COZY and HSQC spectra as geminal partners bound together in pairs. Analysis of the experimental 3 J_{HH} and 4 J_{HH} in the 1 H NMR spectra (Figure 1), as well as theoretical conformational analysis showed that the 3-substituted five-membered aluminum carbocycle in solution (Figure 2) is predominantly in the *twist* conformation with a *pseudo*-equatorial substituent in the third position.



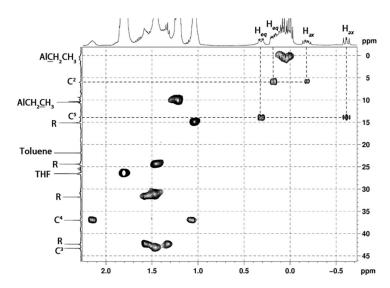


Figure 1. Fragment of the HSQC spectrum of 1-ethyl-3-butylaluminacyclopentane 4 in THF-ds.

The conformational rigidity of the five-membered aluminacarbocycle made it possible for the first time for cyclic AOCs to determine the direct heteronuclear constants ${}^{1}J({}^{1}H-{}^{13}C)$ from the data of two-dimensional experiments without proton suppression. Thus, the values of the constants for methylene fragments in the α -position to the aluminum atom vary within 108÷116 Hz. The lower value of the constants compared to those for ordinary Csp3-H carbon-hydrogen bonds (~120 Hz) is explained by the lower electron density on carbon atoms due to the influence of the metal atom. The stereospecificity of direct heteronuclear constants at C²H₂, C⁵H₂, where ${}^{1}J({}^{1}H_{eq}-{}^{13}C) > {}^{1}J({}^{1}H_{ax}-{}^{13}C)$, was established, which indicates the existence of stereoelectronic effects within the aluminacarbocycle.

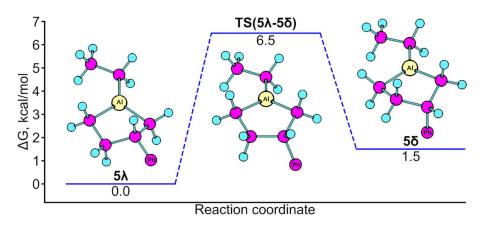
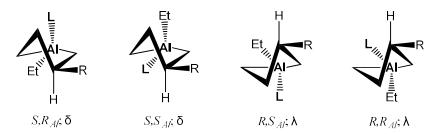


Figure 2. Conformational analysis of 3(*S*)-alumolane **5**.

The 27 Al NMR signals of the spectra of 1-ethyl-3-R-substituted alumolanes in THF are observed in the region of δ Al 178–185 ppm and in toluene δ Al(4) = 146.3 ppm ($W_{1/2}$ = 5.8 kHz), which indicates the presence of a four-coordinated aluminum atom in the molecular structure [18]. Despite the formation of diastereomers (Scheme 3) due to the complexation with Et₂O, THF, and Pyr solvent molecules at the metal atom, diastereomers were not observed even when the temperature was lowered to 200 K due to the rapid epimerization of the stereogenic center on Al.



Scheme 3. Diastereomers of solvated alumolane.

We calculated the thermodynamic parameters of complex formation reactions for each of the isomers using 1,3-diethylalumolane as an example. A comparative analysis of the calculated ΔG for the complexes of the model compound showed that the thermodynamic stability of the complexes decreases in the series: AOC·Py > AOC·THF > AOC·Et₂O. The most stable is the pyridine complex, in which the "lifetime" of the ligand on the metal atom is the longest. It is natural that only in the ^{13}C NMR spectra of pyridine solutions of 1-ethyl-3-phenyl(butyl)alumolanes did we manage to detect the signals of two diastereomers.

A distinctive feature of the ¹H and ¹³C NMR spectra of 1-ethyl-3-R-alumolanes in toluene is the presence of a large number of signals for each carbon atom of the molecule (Figure 3). As the temperature rises to 333 K, the spectrum simplifies due to the coalescence of a number of signals. We performed a quantum chemical assessment of the thermodynamic and activation parameters of the alumolane dimerization reaction using 1,3-diethylalumolane as an example.

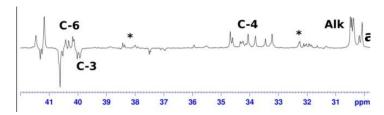


Figure 3. 13 C NMR spectra (dept 135 of 1-ethyl-3-butylalumolane 4 in toluene (50% AOC): at T = 298 K (symbol * denotes minor carbalumination products).

As a result, possible isomer structures were calculated taking into account configurational and conformational isomerism, of which 20 dimeric forms can be stable at room temperature ($\Delta G \leq 0$). The two most energetically favorable structures are shown in Figure 4.

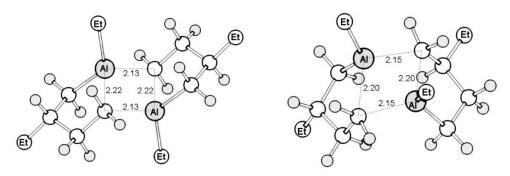


Figure 4. Optimized structures of the two most energetically favorable dimers of 1,3-diethylalumolane: anti-SR- $\delta\lambda$ ($\Delta G = -34.3$ kJ/mol) and SAlRAlSS- $\delta\delta$ ($\Delta G = -30.1$ kJ/mol).

As follows from the theoretical data obtained, stereoisomers of dimers should predominantly exist at room temperature, in which bridging bonds are formed with the participation of metal–carbon bonds of the five-membered ring. The bonds formed in alumolane dimers, by analogy with alumols (according to PCA experiments [19]) and AlMe₃ (according to new electron spectroscopy data [20]), should be interpreted in terms of multicenter binding.

We found that the theoretical and experimental data are consistent, so we also performed a conformational analysis for 3-spiro-substituted polycyclic alumolanes and nonbornen annelated alumolanes **12–16** [21]. The results are presented in Figure 5.

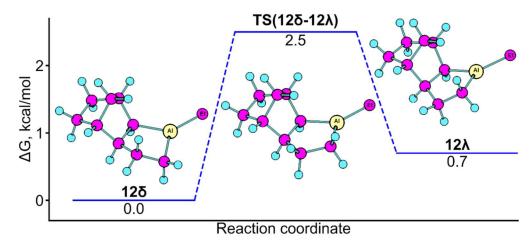


Figure 5. Conformational analysis of alumolane 12.

As follows from Figure 5, conformations of alumolane exo-annelated with non-bornene were found on the potential energy surface of the molecule that differ in energy by 0.7 kcal/mol. Conformational dynamics are associated with vibration ($\Delta G \neq = 2.5$ kcal/mol) of the methylene fragment (Al-CH₂-) of the five-membered ring. The inversion of metal-lacycle in a spiro-linked compound requires significantly more energy; for example, the energy barrier for the conformational transition in alumolane 15 is 7.4 kcal/mol.

3. Conclusions

NMR data of five-membered saturated metallacarbocycles for Main III Group metals are summarized. Particular attention is paid to 1-ethyl-3-substituted alumolanes. The equilibrium mixture of metallocyclic dimers are formed *via* coordination of Al-C ring bonds in nonpolar solvents. A multicenter character of metal and C atoms binding in alumolane dimers has been shown. In polar solvents, solvates of alumolanes with solvent molecules are formed. Aluminacarbocycle adopts a chiral *twist* conformation with a *pseudo*-equatorial 3-substituent position. Comparative conformational analysis upon inversion of a five-membered ring for mono and polycyclic alumolanes was carried out.

Author Contributions: Conceptualization, T.V.T.; methodology, validation, and execution of chemistry experiments, manuscript preparation D.N.I., T.V.T. All authors have read and agreed to the published version of the manuscript.

Funding: The work was conducted within the parameters of the approved plans for research projects at the IPC RAS State Registration No. FMRS-2022-0081.

Acknowledgments: The studies were performed with the use of equipment from the Collective Usage Centre "Agidel" of Ufa Research of the Russian Academy of Science at the Institute Petrochemistry and Catalysis.

Conflicts of Interest: The authors declare no conflict of interest.

- 1. Dzhemilev, U.M.; Ibragimov, A.G.; Ermilova, O.E.; Sultanov, R.M.; Khalilov, L.M.; Kunakova, R.V.; Sharipova, A.Z. Method of preparing 1-chloro-trans-3,4-dialkyl substituted indium cyclopentanes. Patent RU2164227C2, 20 January 1999.
- 2. Schumann, H.; Just, O.; Seuß, T.D.; Görlitz, F.H.; Weimann, R. Intramolekular stabilisierte galla- und Indacyclohexane, -cyclopentane und -cyclopentene; Röntgenstrukturanalyse von (CH₂)₅Ga(CH₂)₃NM. *J. Organomet. Chem.* **1994**, 466, 5–14.
- 3. Cowley, A.H.; Corbelin, S.; Jones, R.A.; Lagow, R.J.; Nail, J.W. Synthesis and structure of [(CH₂)₄Ga-μ-AstBu₂]₂. The first example of a gallacyclopentane. *J. Organomet. Chem.* **1994**, 464, C1–C3.
- 4. Ibragimov, A.G.; Khafizova, L.O.; Satenov, K.G.; Khalilov, L.M.; Yakovleva, L.G.; Rusakov, S.V.; Dzhemilev, U.M. Synthesis and transformations of metallacycles. *Russ. Chem. Bull.* **1999**, *48*, 1574–1580.
- 5. Dzhemilev, U.M.; D'yakonov, V.A. Hydro-, carbo-, and cycloalumination of unsaturated compounds. In *Modern Organoaluminum Reagents: Preparation, Structure, Reactivity and Use*; Woodward, S., Dagorne, S., Eds; Springer Berlin Heidelberg: Berlin/Heidelberg, Germany, 2013; pp. 215–244.
- D'yakonov, V.A. Dzhemilev Reaction in Organic and Organometallic Synthesis; Nova Science Publishers, Inc.: New York, NY, USA, 2010.
- 7. D'yakonov, V.A.; Makhamatkhanova, A.L.; Dilmukhametova, L.K.; Agliullina, R.A.; Tyumkina, T.V.; Dzhemilev, U.M. Catalytic cycloalumination for the synthesis of norbornane-annulated phospholanes. *Organometallics* **2015**, *34*, 221–228.
- D'yakonov, V.A.; Makhamatkhanova, A.L.; Agliullina, R.A.; Dilmukhametova, L.K.; Tyumkina, T.V.; Dzhemilev, U.M. Aluminacyclopentanes in the synthesis of 3-substituted phospholanes and α,ω-bisphospholanes. *Beilstein J. Org. Chem.* 2016, 12, 406–412.
- 9. Khafizova, L.O.; Khusainova, L.I.; Tyumkina, T.V.; Dzhemilev, U.M. One-pot synthesis of borolanes by reaction of alumina-cyclopentanes with BF₃·Et₂O. *Russ. J. Org. Chem.* **2012**, *48*, 755–760.
- 10. Smith, M. B. The monomer–dimer equilibria of liquid aliminum alkyls: III. Trimethylaluminum: The monomer–dimer equilibria of liquid and gaseous trimethylaluminum and triethylaluminum. *J. Organomet. Chem.* **1972**, *46*, 31–49.
- 11. Yamamoto, O. The Low Temperature NMR Spectrum of Triethylaluminum. Bull. Chem. Soc. Jpn. 1964, 37, 1125–1128.
- 12. Yamamoto, O.; Hayamizu, K.; Yanagisawa, M. Bridge-terminal exchange of aluminum trialkyl dimers. *J. Organomet. Chem.* **1974**, 73, 17–25.
- 13. Ramey, K.C.; O'Brien, J.F.; Hasegawa, I.; Borchert, A.E. Nuclear Magnetic Resonance Study of Aluminum Alkyls. *J. Phys. Chem.* **1965**, *69*, 3418–3423.
- 14. Dzhemilev, U.M.; Ibragimov, A.G.; Zolotarev, A.P.; Muslukhov, R.R.; Tolstikov, G.A. First preparative synthesis of alumocyclopentanes involving zirconium complexes. *Russ. Chem. Bull.* **1989**, *38*, 194–195.
- 15. Muslukhov, R.R.; Khalilov, L.M.; Zolotarev, A.P.; Morozov, A.B.; Ibragimov, A.G.; Dzhemilev, U.M.; Tolstikov, G.A. Synthesis and conversions of metallocycles. 8.13C NMR spectra of aluminocyclopentanes. *Russ. Chem. Bull.* **1992**, *41*, 1646–1651.
- 16. Dzhemilev, U.M.; Ibragimov, A.G. Regio- and stereoselective synthesis for a novel class of organoaluminium compounds—Substituted aluminacyclopentanes and aluminacyclopentenes assis. *J. Organomet. Chem.* **1994**, 466, 1–4.
- 17. Tyumkina, T.V.; Islamov, D.N.; Parfenova, L.V.; Khalilov, L.M.; Dzhemilev, U.M. Structure and conformations of 2-substituted and 3-substituted alumolanes in polar solvents: A direct NMR observation. *Magn. Reson. Chem.* **2016**, *54*, 62–74.
- 18. Benn, R.; Rufińska, A. High-Resolution Metal NMR Spectroscopy of Organometallic Compounds. *Angew. Chem. Int. Ed.* **1986**, 25, 861–881.
- 19. Wasano, T.; Agou, T.; Sasamori, T.; Tokitoh, N. Synthesis, structure and reactivity of a 1-bromoalumole. *Chem. Commun.* **2014**, 50, 8148–8150.
- 20. Stammler, H.-G.; Blomeyer, S.; Berger, R.J.F.; Mitzel, N.W. Trimethylaluminum: Bonding by Charge and Current Topology. *Angew. Chem. Int. Ed.* **2015**, *54*, 13816–13820.
- 21. Tyumkina, T.V.; Idrisova, S.M.; Nurislamova, R.R.; Tullyabaeva, L.I. Multinuclear ¹H, ¹³C, ²⁷Al and ³¹P NMR spectroscopy in the study of the structure of the 3-spiro-substituted polycyclic borolanes, alumolanes and phospholanes. In Proceedings of the International Conferences "Modern Development of Magnetic Resonance" and "Spin Physics, Spin Chemistry, and Spin Technology", Kazan, Russia, 25–30 September 2023.

Disclaimer/Publisher's Note: The statements, opinions and data contained in all publications are solely those of the individual author(s) and contributor(s) and not of MDPI and/or the editor(s). MDPI and/or the editor(s) disclaim responsibility for any injury to people or property resulting from any ideas, methods, instructions or products referred to in the content.